STATE OF MISSOURI

DEPARTMENT OF NATURAL RESOURCES

MISSOURI CLEAN WATER COMMISSION



MISSOURI STATE OPERATING PERMIT

In compliance with the Missouri Clean Water Law, (Chapter 644 R.S. Mo. as amended, hereinafter, the Law), and the Federal Water Pollution Control Act (Public Law 92-500, 92nd Congress) as amended,

| Permit No. | MO-0050652 |
|---------------------------------|--|
| Owner: | City of Rolla |
| Address: | P.O. Box 979, Rolla, MO 65402 |
| Continuing Authority: | Same as above |
| Address: | Same as above |
| Facility Name: | Rolla Southeast Wastewater Treatment Plant |
| Facility Address: | 1801 MO-72, Rolla, MO 65401 |
| Legal Description: | See Page 2 |
| UTM Coordinates: | See Page 2 |
| Receiving Stream: | See Page 2 |
| First Classified Stream and ID: | See Page 2 |
| USGS Basin & Sub-watershed No.: | See Page 2 |

is authorized to discharge from the facility described herein, in accordance with the effluent limitations and monitoring requirements as set forth herein:

FACILITY DESCRIPTION

See Page 2

This permit authorizes only wastewater and stormwater discharges under the Missouri Clean Water Law and the National Pollutant Discharge Elimination System; it does not apply to other regulated areas. This permit may be appealed in accordance with Section 621.250 RSMo, Section 640.013 RSMo and Section 644.051.6 of the Law.

September 1, 2018 Effective Date July 1, 2022 Modification Date

Chris Wieberg, Director, Water Projection Program

June 30, 2023 Expiration Date

FACILITY DESCRIPTION (continued):

$\underline{Outfall \ \#001} - POTW - SIC \ \#4952$

The use or operation of this facility shall be by or under the supervision of a Certified **B** Operator. Lift station / bar screen / grit removal / activated sludge / clarifiers (2) / trickling filter / oxidation ditch / UV disinfection / aerobic digestion / sludge storage lagoon / sludge is land applied. Flow is split between the West trickling filter, the West activated sludge unit, or the East oxidation ditch via a lift station. Fully treated effluent from the West plant is blended with fully treated effluent from the East plant prior to disinfection. The blended effluent is discharged from Outfall#001. Design population equivalent is 47,650. Design flow is 4.765 MGD. Actual flow is 3.06 MGD. Design sludge production is 7.39 dry tons/year.

| Legal Description: | Sec. 18, T37N, R7W, Phelps County |
|---------------------------------|--------------------------------------|
| UTM Coordinates: | X = 611958, Y = 4199021 |
| Receiving Stream: | Dutro Carter Creek (P) |
| First Classified Stream and ID: | Dutro Carter Creek (P) (3569) 303(d) |
| USGS Basin & Sub-watershed No.: | (07140102-0108) |

Permitted Feature SM1 - Instream Monitoring

Instream monitoring location - Upstream - bridge over Dutro Carter Creek approximately 0.45 miles upstream from Outfall #001

OUTFALL <u>#001</u>

TABLE A-1. INTERIM EFFLUENT LIMITATIONS AND MONITORING REQUIREMENTS

The permittee is authorized to discharge from outfall(s) with serial number(s) as specified in the application for this permit. The interim effluent limitations shall become effective on <u>September 1, 2018</u> and remain in effect through <u>August 31, 2023</u>. Such discharges shall be controlled, limited and monitored by the permittee as specified below:

| | LINUTO | FINAL EFI | TLUENT LIN | IITATIONS | MONITORING RE | QUIREMENTS |
|---|-------------------|--------------------|-------------------|-------------------------------|--------------------------|-----------------------|
| EFFLUENT PARAMETER(S) | UNITS | DAILY MAXIMUM | WEEKLY AVERAGE | MONTHLY AVERAGE | MEASUREMENT FREQUENCY | SAMPLE TYPE |
| Flow | MGD | * | | * | once/day | 24 hr. total |
| Biochemical Oxygen Demand ₅ | mg/L | | 15 | 10 | once/week | 24 hr. composite** |
| Total Suspended Solids | mg/L | | 45 | 30 | once/week | 24 hr. composite** |
| E. coli (Note 1, Page 5) | #/100mL | | 1,030 | 206 | once/week | grab |
| Ammonia as N (Apr 1 – Sep 30) (Oct 1 – Mar 31) | mg/L | 3.8 9.9 | | 1.4 2.9 | once/week | grab |
| Oil & Grease | mg/L | 15 | | 10 | once/month | grab |
| Cyanide, Total (Note 3, Page 5) | μg/L | 9.3 | | 3.3 | once/month | grab |
| MONITORING REPORTS SHALL BE SUBMI DISCHARGE OF FLOATING SOLIDS OR VIS | | | | | DBER 28, 2018. THER | E SHALL BE N |
| Total Phosphorus | mg/L | * | | * | once/quarter**** | grab |
| Total Nitrogen | mg/L | * | | * | once/quarter**** | grab |
| MONITORING REPORTS SHALL BE SUBMI | TTED QUART | <u>ERLY;</u> THE F | IRST REPOR | T IS DUE <u>JAN</u> | NUARY 28, 2019. | |
| EFFLUENT PARAMETER(S) | UNITS | MINIMUM | | MAXIMUM | MEASUREMENT FREQUENCY | SAMPLE TYPE |
| pH – Units*** | SU | 6.0 | | 9.0 | once/month | grab |
| MONITORING REPORTS SHALL BE SUBMI | TTED <u>MONTH</u> | LY; THE FIR | ST REPORT I | s due <u>octo</u> | DBER 28, 2018. | |
| EFFLUENT PARAMETER(S) | | UNITS | DAILY MINIMUM | MONTHLY AVERAGE MINIMUM | MEASUREMENT FREQUENCY | SAMPLE TYPE |
| Dissolved Oxygen | | mg/L | * | | once/week | grab |
| Biochemical Oxygen Demand ₅ – Percent Removal (Note 2, Page 5) | | % | | 85 | once/week | calculated |
| Total Suspended Solids – Percent Removal (Note2, Page 5) | | % | | 85 | once/week | calculated |
| | | | | • | | |

** A 24-hour composite sample is composed of 48 aliquots (subsamples) collected at 30 minute intervals by an automatic sampling device.

*** pH is measured in pH units and is not to be averaged.

**** See table Page 5 for quarterly sampling requirements.

TABLE A-2. FINAL EFFLUENT LIMITATIONS AND MONITORING REQUIREMENTS

The permittee is authorized to discharge from outfall(s) with serial number(s) as specified in the application for this permit. The final effluent limitations shall become effective on <u>September 1, 2023</u> and remain in effect until expiration of the permit. Such discharges shall be controlled, limited and monitored by the permittee as specified below:

| EFFLUENT PARAMETER(S) | UNITS | | | | MONITORING REQUIREMENTS | |
|---|-------------------|------------------|-------------------|-------------------------------|--------------------------|-----------------------|
| | | DAILY MAXIMUM | WEEKLY AVERAGE | MONTHLY AVERAGE | MEASUREMENT FREQUENCY | SAMPLE TYPE |
| Flow | MGD | * | | * | once/day | 24 hr. total |
| Biochemical Oxygen Demand ₅ | mg/L | | 15 | 10 | once/week | 24 hr. composite** |
| Total Suspended Solids | mg/L | | 45 | 30 | once/week | 24 hr. composite** |
| E. coli (Note 1, Page 5) | #/100mL | | 1,030 | 206 | once/week | grab |
| Ammonia as N (Apr 1 – Sep 30) (Oct 1 – Mar 31) | mg/L | 3.8 9.9 | | 1.4 2.9 | once/week | grab |
| Oil & Grease | mg/L | 15 | | 10 | once/month | grab |
| Cyanide, Total (Note 3, Page 5) | μg/L | 9.3 | | 3.3 | once/month | grab |
| MONITORING REPORTS SHALL BE SUBMI DISCHARGE OF FLOATING SOLIDS OR VIS | | | | | DBER 28, 2023. THER | E SHALL BE NO |
| Total Phosphorus | mg/L | * | | * | once/quarter**** | grab |
| Total Nitrogen | mg/L | * | | * | once/quarter**** | grab |
| MONITORING REPORTS SHALL BE SUBMI | TTED QUART | ERLY; THE F | IRST REPOR | t is due <u>JAN</u> | NUARY 28, 2024. | |
| EFFLUENT PARAMETER(S) | UNITS | MINIMUM | | MAXIMUM | MEASUREMENT FREQUENCY | SAMPLE TYPE |
| pH – Units*** | SU | 6.0 | | 9.0 | once/month | grab |
| MONITORING REPORTS SHALL BE SUBMI | TTED <u>MONTH</u> | LY; THE FIRS | ST REPORT I | S DUE <u>OCTC</u> | DBER 28, 2023. | |
| EFFLUENT PARAMETER(S) | | UNITS | DAILY MINIMUM | MONTHLY AVERAGE MINIMUM | MEASUREMENT FREQUENCY | SAMPLE TYPE |
| Dissolved Oxygen | | mg/L | 6.0 | | once/week | grab |
| Biochemical Oxygen Demand ₅ – Percent Removal (Note 2, Page 5) | | % | | 85 | once/week | calculated |
| Total Suspended Solids – Percent Removal (Note2, Page 5) | | % | | 85 | once/week | calculated |
| MONITORING REPORTS SHALL BE SUBMI | TTED <u>MONTH</u> | ILY; THE FIRS | ST REPORT I | S DUE <u>OCTC</u> | DBER 28, 2023. | |

* Monitoring requirement only.

** A 24-hour composite sample is composed of 48 aliquots (subsamples) collected at 30 minute intervals by an automatic sampling device.

*** pH is measured in pH units and is not to be averaged.

**** See table Page 5 for quarterly sampling requirements.

| Quarterly Minimum Sampling Requirements | | | | | | |
|---|---|--|--------------------------|--|--|--|
| Quarter | Quarter Months Total Phosphorous & Total Nitr | | Report is Due | | | |
| First | January, February, March | Sample at least once during any month of the quarter | April 28th | | | |
| Second | April, May, June | Sample at least once during any month of the quarter | July 28th | | | |
| Third | July, August, September | Sample at least once during any month of the quarter | October 28 th | | | |
| Fourth | October, November, December | Sample at least once during any month of the quarter | January 28 th | | | |

Note 1 - Effluent limitations and monitoring requirements for *E. coli* are applicable only during the recreational season from April 1 through October 31. The Monthly Average Limit for *E. coli* is expressed as a geometric mean. The Weekly Average for *E. coli* will be expressed as a geometric mean if more than one (1) sample is collected during a calendar week (Sunday through Saturday).

Note 2 – Influent sampling is not required when the facility does not discharge effluent during the reporting period. Samples are to be collected prior to any treatment process. Percent Removal is calculated by the following formula: [(Average Influent –Average Effluent) / Average Influent] x 100% = Percent Removal. Influent and effluent samples are to be taken during the same month. The Average Influent and Average Effluent values are to be calculated by adding the respective values together and dividing by the number of samples taken during the month. Influent samples are to be collected as a 24-hour composite sample, composed of 48 aliquots (subsamples) collected at 30 minute intervals by an automatic sampling device.

Note 3 – This effluent limit is below the accepted minimum quantification level (ML). The Department has determined the current acceptable ML of Cyanide amenable to chlorination to be 10 μ g/L when using SM 4500-CN⁻G. <u>Cyanides Amenable to Chlorination</u> after Distillation in *Standard Methods for the Examination of Water and Wastewater*, 22nd Edition. The permittee will conduct analyses in accordance with this method, or equivalent, and report actual analytical values. Measured values greater than or equal to the minimum quantification level of 10 μ g/L will be considered violations of the permit and values less than the minimum quantification level of 10 μ g/L will be considered to be in compliance with the permit limitation. The minimum quantification level does not authorize the discharge of Cyanide in excess of the effluent limits stated in the permit.

| OUTFALL <u>#001</u> | TABLE A-3. WHOLE EFFLUENT TOXICITY FINAL EFFLUENT LIMITATIONS AND MONITORING REQUIREMENTS | | | | | | | | |
|--|--|-------------------|----------------------|-------------------|---------------------|--------------------------|----------------|--|--|
| limitations shall | The permittee is authorized to discharge from outfall(s) with serial number(s) as specified in the application for this permit. The final effluent limitations shall become effective on <u>September 1, 2018</u> and remain in effect until expiration of the permit. Such discharges shall be controlled, limited and monitored by the permittee as specified below: | | | | | | | | |
| | FINAL EFFLUENT LIMITATIONS MONITORING REQUIREMENTS | | | | | | QUIREMENTS | | |
| EFFLU | IENT PARAMETER(S) | UNITS | DAILY MAXIMUM | WEEKLY AVERAGE | MONTHLY AVERAGE | MEASUREMENT FREQUENCY | SAMPLE TYPE | | |
| Acute Whole (Note 4, Page | Effluent Toxicity 6) | TUa | * | | | once/year | composite** | | |
| MONITORING | REPORTS SHALL BE SUBM | ITTED <u>ANNU</u> | J <u>ALLY;</u> THE I | FIRST REPOR | t is due <u>JAN</u> | <u>IUARY 28, 2020</u> . | | | |
| Chronic Whol (Note 5, Page | ic Whole Effluent Toxicity 5, Page 6) TU _c * once/permit cycle composite** | | | | | | composite** | | |
| WET TEST REPORTS SHALL BE SUBMITTED ONCE PER PERMIT CYCLE; THE FIRST REPORT IS DUE JANUARY 28, 2023. | | | | | | | | | |
| ** A 24-h | ring requirement only. our composite sample is comp ng device. | posed of 48 al | iquots (subsar | nples) collect | ted at 30 minu | te intervals by an auto | matic | | |

Note 4 – The Acute WET test shall be conducted once per year during the 1^{st} , 2^{nd} , 3^{rd} , and 5^{th} year of the permit cycle. See Special Condition #21 for additional requirements.

Note 5 –The Chronic WET test shall be conducted during the 4th year of the permit cycle. See Special Condition #22 for additional requirements.

| PERMITTED |
|-----------|
| FEATURE |
| SM1 |

TABLE B. INSTREAM MONITORING REQUIREMENTS

| <u>51V11</u> | | | | | | | | |
|--|--|-------|------------------|-------------------------|--------------------|--------------------------|----------------|--|
| The monitoring requirements shall become effective on <u>September 1, 2018</u> and remain in effect until expiration of the permit. The stream shall be monitored by the permittee as specified below: | | | | | | | | |
| | | UNITS | М | MONITORING REQUIREMENTS | | | | |
| PARAMETER(S) | | UNITS | DAILY MAXIMUM | | MONTHLY AVERAGE | MEASUREMENT FREQUENCY | SAMPLE TYPE | |
| Total Phosphorus | | mg/L | * | | * | once/quarter**** | grab | |
| Total Nitrogen | | mg/L | * | | * | once/quarter**** | grab | |
| | | | | | | | | |

MONITORING REPORTS SHALL BE SUBMITTED QUARTERLY; THE FIRST REPORT IS DUE JANUARY 28, 2019.

* Monitoring requirement only.

**** See table below for quarterly sampling

| | Quarterly Minimum Sampling Requirements | | | | | | |
|---------|--|--|--------------------------|--|--|--|--|
| Quarter | uarter Months Total Phosphorous & Total Nitrogen | | Report is Due | | | | |
| First | January, February, March | Sample at least once during any month of the quarter | April 28th | | | | |
| Second | April, May, June | Sample at least once during any month of the quarter | July 28th | | | | |
| Third | July, August, September | Sample at least once during any month of the quarter | October 28th | | | | |
| Fourth | October, November, December | Sample at least once during any month of the quarter | January 28 th | | | | |

C. SCHEDULE OF COMPLIANCE

The facility shall attain compliance with final effluent limitations for Dissolved Oxygen as soon as reasonably achievable or no later than **five (5) years** of the effective date of this permit.

- 1. Within six months of the effective date of this permit, the permittee shall report progress made in attaining compliance with the final effluent limits.
- 2. The permittee shall submit interim progress reports detailing progress made in attaining compliance with the final effluent limits every 12 months from the effective date of this permit.
- 3. Within five (5) years of the effective date of this permit, the permittee shall attain compliance with the final effluent limits.

Please submit progress reports to the Missouri Department of Natural Resources via the Electronic Discharge Monitoring Report (eDMR) Submission System.

D. STANDARD CONDITIONS

In addition to specified conditions stated herein, this permit is subject to the attached <u>Parts I, II, & III</u> standard conditions dated <u>August 1, 2014, May 1, 2013, and March 1, 2015</u>, and hereby incorporated as though fully set forth herein.

E. SPECIAL CONDITIONS

- 1. <u>Electronic Discharge Monitoring Report (eDMR) Submission System.</u>
 - (a) Discharge Monitoring Reporting Requirements. The permittee must electronically submit compliance monitoring data via the eDMR system. In regards to Standard Conditions Part I, Section B, #7, the eDMR system is currently the only Department approved reporting method for this permit.
 - (b) Programmatic Reporting Requirements. The following reports (if required by this permit) must be electronically submitted as an attachment to the eDMR system until such a time the current or a new system is available to allow direct input of the data:
 - (1) Collection System Maintenance Annual Reports;
 - (2) Sludge/Biosolids Annual Reports;
 - i. In addition to the annual Sludge/Biosolids report submitted to the Department, the permittee must submit Sludge/Biosolids Annual Reports electronically using EPA's NPDES Electronic Reporting Tool ("NeT") (<u>https://cdx.epa.gov/</u>).
 - (3) Pretreatment Program Reports; and
 - (4) Any additional report required by the permit excluding bypass reporting.

After such a system has been made available by the Department, required data shall be directly input into the system by the next report due date.

- (c) Other actions. The following shall be submitted electronically after such a system has been made available by the Department:
 - (1) Notices of Termination (NOTs);
 - (2) No Exposure Certifications (NOEs); and
 - (3) Bypass reporting, See Special Condition #10 for 24-hr. bypass reporting requirements.
- (d) Electronic Submissions. To access the eDMR system, use the following link in your web browser: https://edmr.dnr.mo.gov/edmr/E2/Shared/Pages/Main/Login.aspx.
- (e) Waivers from Electronic Reporting. The permittee must electronically submit compliance monitoring data and reports unless a waiver is granted by the Department in compliance with 40 CFR Part 127. The permittee may obtain an electronic reporting waiver by first submitting an eDMR Waiver Request Form: <u>http://dnr.mo.gov/forms/780-2692-f.pdf</u>. The Department will either approve or deny this electronic reporting waiver request within 120 calendar days. Only permittees with an approved waiver request may submit monitoring data and reports on paper to the Department for the period that the approved electronic reporting waiver is effective.
- 2. The full implementation of this operating permit, which includes implementation of any applicable schedules of compliance, shall constitute compliance with all applicable federal and state statutes and regulations in accordance with §644.051.16, RSMo, and the Clean Water Act (CWA) section 402(k); however, this permit may be reopened and modified, or alternatively revoked and reissued:
 - (a) To comply with any applicable effluent standard or limitation issued or approved under Sections 301(b)(2)(C) and (D), 304(b)(2), and 307(a)(2) of the CWA, if the effluent standard or limitation so issued or approved:
 - (1) contains different conditions or is otherwise more stringent than any effluent limitation in the permit; or
 - (2) controls any pollutant not limited in the permit.
 - (b) To incorporate an approved pretreatment program pursuant to 40 CFR 403.8(a).
- 3. All outfalls must be clearly marked in the field. This does not include instream monitoring locations.
- 4. Report as no-discharge when a discharge does not occur during the report period. For instream samples, report as "no flow" if no stream flow occurs during the report period.
- 5. Changes in existing pollutants or the addition of new pollutants to the treatment facility

The permittee must provide adequate notice to the Director of the following:

- (a) Any new introduction of pollutants into the POTW from an indirect discharger which would be subject to section 301 or 306 of CWA if it were directly discharging those pollutants; and
- (b) Any substantial change in the volume or character of pollutants being introduced into that POTW by a source introducing pollutants into the POTW at the time of issuance of the permit.
- (c) For purposes of this paragraph, adequate notice shall include information on;
 - (1) the quality and quantity of effluent introduced into the POTW, and
 - (2) any anticipated impact of the change on the quantity or quality of effluent to be discharged from the POTW.

- 6. Reporting of Non-Detects:
 - (a) An analysis conducted by the permittee or their contracted laboratory shall be conducted in such a way that the precision and accuracy of the analyzed result can be enumerated.
 - (b) The permittee shall not report a sample result as "Non-Detect" without also reporting the detection limit of the test. Reporting as "Non Detect" without also including the detection limit will be considered failure to report, which is a violation of this permit.
 - (c) The permittee shall provide the "Non-Detect" sample result using the less than sign and the minimum detection limit (e.g. <10).
 - (d) Where the permit contains a Minimum Level (ML) and the permittee is granted authority in the permit to report zero in lieu of the < ML for a specified parameter (conventional, priority pollutants, metals, etc.), then zero (0) is to be reported for that parameter.
 - (e) See Standard Conditions Part I, Section A, #4 regarding proper detection limits used for sample analysis.
 - (f) When calculating monthly averages, one-half of the method detection limit (MDL) should be used instead of a zero. Where all data are below the MDL, the "<MDL" shall be reported as indicated in item (c).
- 7. It is a violation of the Missouri Clean Water Law to fail to pay fees associated with this permit (644.055 RSMo).
- 8. The permittee shall comply with any applicable requirements listed in 10 CSR 20-9, unless the facility has received written notification that the Department has approved a modification to the requirements. The monitoring frequencies contained in this permit shall not be construed by the permittee as a modification of the monitoring frequencies listed in 10 CSR 20-9. To request a modification of the operational control testing requirements listed in 10 CSR 20-9, the permittee shall submit a permit modification and fee to the Department requesting a deviation from the operational control monitoring requirements. If the request is approved, the Department will modify the permit.
- 9. The permittee shall develop and implement a program for maintenance and repair of the collection system. The recommended guidance is the US EPA's Guide for Evaluating Capacity, Management, Operation, And Maintenance (CMOM) Programs at Sanitary Sewer Collection Systems (Document number EPA 305-B-05-002) or the Departments' CMOM Model located at http://dnr.mo.gov/env/wpp/permits/docs/cmom-template.doc. For additional information regarding the Departments' CMOM Model, see the CMOM Plan Model Guidance document at http://dnr.mo.gov/pubs/pub2574.htm.

The permittee shall also submit a report via the Electronic Discharge Monitoring Report (eDMR) Submission System annually, by January 28th, for the year prior. The report shall contain the following information:

- (a) A summary of the efforts to locate and eliminate sources of excessive infiltration and inflow into the collection system serving the facility for the previous year.
- (b) A summary of the general maintenance and repairs to the collection system serving the facility for the previous year.
- (c) A summary of any planned maintenance and repairs to the collection system serving the facility for the upcoming calendar year. This list shall include locations (GPS, 911 address, manhole number, etc.) and actions to be taken.
- 10. Bypasses are not authorized at this facility unless they meet the criteria in 40 CFR 122.41(m). If a bypass occurs, the permittee shall report in accordance to 40 CFR 122.41(m)(3), and with Standard Condition Part I, Section B, subsection 2. Bypasses are to be reported to the Southeast Regional Office during normal business hours or by using the online Sanitary Sewer Overflow/Facility Bypass Application located at: <u>http://dnr.mo.gov/modnrcag/</u> or the Environmental Emergency Response spill-line at 573-634-2436 outside of normal business hours. Once an electronic reporting system compliant with 40 CFR Part 127, the National Pollutant Discharge Elimination System (NPDES) Electronic Reporting Rule, is available all bypasses must be reported electronically via the new system. Blending, which is the practice of combining a partially-treated wastewater process stream with a fully-treated wastewater process stream prior to discharge, is not considered a form of bypass. If the permittee wishes to utilize blending, the permittee shall file an application to modify this permit to facilitate the inclusion of appropriate monitoring conditions.
- 11. The facility must be sufficiently secured to restrict entry by children, livestock and unauthorized persons as well as to protect the facility from vandalism.
- 12. At least one gate must be provided to access the wastewater treatment facility and provide for maintenance and mowing. The gate shall remain closed except when temporarily opened by the permittee to access the facility to perform operational monitoring, sampling, maintenance, or mowing. The gates shall also be temporarily opened for inspections by the Department. The gate shall be closed and locked when the facility is not staffed.

- 13. At least one (1) warning sign shall be placed on each side of the facility enclosure in such positions as to be clearly visible from all directions of approach. There shall also be one (1) sign placed for every five hundred feet (500') (150 m) of the perimeter fence. A sign shall also be placed on each gate. Minimum wording shall be SEWAGE TREATMENT FACILITY—KEEP OUT. Signs shall be made of durable materials with characters at least two inches (2") high and shall be securely fastened to the fence, equipment or other suitable locations.
- 14. An Operation and Maintenance (O & M) manual shall be maintained by the permittee and made available to the operator. The O & M manual shall include key operating procedures and a brief summary of the operation of the facility.
- 15. An all-weather access road shall be provided to the treatment facility.
- 16. The discharge from the wastewater treatment facility shall be conveyed to the receiving stream via a closed pipe or a paved or riprapped open channel. Sheet or meandering drainage is not acceptable. The outfall sewer shall be protected against the effects of floodwater, ice or other hazards as to reasonably insure its structural stability and freedom from stoppage. The outfall shall be maintained so that a sample of the effluent can be obtained at a point after the final treatment process and before the discharge mixes with the receiving waters.
- 17. <u>Expanded Effluent Testing</u>: Permittee must sample and analyze for the pollutants listed in 40 CFR 122.21 Appendix J, Table 2. Pursuant to 40 CFR 122.21(j)(4) the permittee shall provide this data with the permit renewal application from a minimum of three samples taken within four and one-half years prior to the date of the permit application. Samples must be representative of the seasonal variation in the discharge from each outfall. Approved and sufficiently sensitive testing methods listed in 40 CFR 136.3 must be utilized to detect pollutant concentrations below the Water Quality Criteria established in 10 CSR 20-7.031.
- 18. <u>Pretreatment:</u> The permittee shall implement and enforce its approved pretreatment program in accordance with the requirements of 10 CSR 20-6.100. The approved pretreatment program is hereby incorporated by reference.
 - (a) The permittee shall submit to the Department via the Electronic Discharge Monitoring Report (eDMR) Submission System on or before March 31st of each year a report briefly describing its pretreatment activities during the previous calendar year. At a minimum, the report shall include the following:
 - (1) An updated list of the Permittee's Industrial Users, including their names and addresses, or a list of deletions and additions keyed to a previously submitted list. The Permittee shall provide a brief explanation of each deletion. This list shall identify which Industrial Users are subject to categorical pretreatment Standards and specify which Standards are applicable to each Industrial User. The list shall indicate which Industrial Users are subject to local standards that are more stringent than the categorical Pretreatment Standards. The Permittee shall also list the Industrial Users that are subject only to local Requirements;
 - (2) A summary of the status of Industrial User compliance over the reporting period;
 - (3) A summary of compliance and enforcement activities (including inspections) conducted by the Permittee during the reporting period; and
 - (4) Any other relevant information requested by the Department.
 - (b) Pursuant to 40 CFR 122.44(j)(2)(ii), the permittee shall submit to the Department a written technical evaluation of the need to revise local limits under 40 CFR 403.5(c)(1) by <u>March 31, 2019</u>. Please contact the Department's pretreatment coordinator for further guidance. Should revision of local limits be deemed necessary, it is recommended that revisions follow the US Environmental Protection Agency's guidance document *Local Limits Development Guidance*. EPA833-R04-002A. July 2004.
 - (c) The permittee shall update their pretreatment program to incorporate the requirements of 10 CSR 20-6.100, effective October 30, 2012, which adopts the 2005 "Streamlining" revisions to the federal pretreatment rule, 40 CFR 403. This update will include at least revisions to city code to incorporate revised rules by <u>March 31, 2019</u>. Please contact the Department's pretreatment coordinator for submission guidance.

- 19. <u>Stormwater Pollution Prevention Plan (SWPPP)</u>: A SWPPP must be developed and implemented within 180 days of the effective date of the permit. Through implementation of the SWPPP, the permittee shalt minimize the release of pollutants in stormwater from the facility to the waters of the state. The SWPPP shall be developed in consultation with the concepts and methods described in the following document: <u>Developing Your Stormwater Pollution Prevention Plan, A Guide for Industrial Operators</u>, (Document number EPA 833-B-09-002) published by the United States Environmental Protection Agency (USEPA) in February 2009.
 - (a) The SWPPP must identify any stormwater outfall from the facility and Best Management Practices (BMPs) used to prevent or reduce the discharge of contaminants in stormwater. The stormwater outfalls shall either be marked in the field or clearly marked on a map and maintained with the SWPPP.
 - (b) The SWPPP must include a schedule and procedures for a <u>once per month</u> routine site inspection.
 - 1. The monthly routine inspection shall be documented in a brief written report, which shall include:
 - i. The person(s) conducting the inspection.
 - ii. The inspection date and time.
 - iii. Weather information for the day of the inspection.
 - iv. Precipitation information for the entire period since the last inspection.
 - v. Description of the discharges observed, including visual quality of the discharges (sheen, turbid, etc.).
 - vi. Condition of BMPs
 - vii. If BMPs were replaced or repaired.
 - viii. Observations and evaluations of BMP effectiveness.
 - 2. Any deficiency observed during the routine inspection must be corrected within seven (7) days and the actions taken to correct the deficiencies shall be included with the written report.
 - 3. The routine inspection reports must be kept onsite with the SWPPP and maintained for a period of five (5) years.
 - 4. The routine inspection reports shall be made available to Department personnel upon request.
 - (c) The SWPPP must include a schedule and procedures for a <u>once per year</u> comprehensive site inspection.
 - (1) The annual comprehensive inspection shall be documented in a written report, which shall include:
 - i. The person(s) conducting the inspection.
 - ii. The inspection date and time.
 - iii. Findings from the areas of your facility that were examined;
 - iv. All observations relating to the implementation of your control measures including:
 - 1. Previously unidentified discharges from the site,
 - 2. Previously unidentified pollutants in existing discharges,
 - 3. Evidence of, or the potential for, pollutants entering the drainage system;
 - 4. Evidence of pollutants discharging to receiving waters at all facility outfall(s), and the condition of and around the outfall, and
 - 5. Additional control measures needed to address any conditions requiring corrective action identified during the inspection.
 - v. Any required revisions to the SWPPP resulting from the inspection;
 - vi. Any incidence of noncompliance observed or a certification stating that the facility is in compliance with Special Condition #20.
 - (2) Any deficiency observed during the comprehensive inspection must be corrected within seven (7) days and the actions taken to correct the deficiencies shall be included with the written report.
 - (3) The comprehensive inspection reports must be kept onsite with the SWPPP and maintained for a period of five (5) years.
 - (4) The comprehensive inspection reports shall be made available to Department personnel upon request.
 - (d) The SWPPP must be kept on-site and should not be sent to the Department unless specifically requested.
 - (e) The SWPPP must be reviewed and updated at a minimum once per permit cycle, as site conditions or control measures change.
- 20. The permittee shall select, install, use, operate, and maintain the Best Management Practices prescribed in the SWPPP.
 - (a) Permittee shall adhere to the following minimum Best Management Practices (BMPs):
 - i. Minimize the exposure of industrial material storage areas, loading and unloading areas, dumpsters and other disposal areas, maintenance activities, and fueling operations to rain, snow, snowmelt, and runoff, by locating industrial materials and activities inside or protecting them with storm resistant coverings, if warranted and practicable.
 - ii. Provide good housekeeping practices on the site to prevent potential pollution sources from coming into contact with stormwater and provide collection facilities and arrange for proper disposal of waste products, including sludge.
 - iii. Implement a maintenance program to ensure that the structural control measures and industrial equipment is kept in good operating condition and to prevent or minimize leaks and other releases of pollutants.
 - iv. Prevent or minimize the spillage or leaks of fluids, oil, grease, fuel, etc. from equipment and vehicle maintenance, equipment and vehicle cleaning, or activities.

- v. Provide sediment and erosion control sufficient to prevent or control sediment loss off of the property. This could include the use of straw bales, silt fences, or sediment basins, if needed.
- vi. Provide stormwater runoff controls to divert, infiltrate, reuse, contain, or otherwise minimize pollutants in the stormwater discharge.
- vii. Enclose or cover storage piles of salt or piles containing salt, used for deicing or other commercial or industrial purposes.
- viii. Provide training to all employees who; work in areas where industrial materials or activities are exposed to stormwater, are responsible for stormwater inspections, are members of the Pollution Prevention Team. Training must cover the specific control measures and monitoring, inspection, planning, reporting and documentation requirements of this permit. Training is recommended annually for any applicable staff and whenever a new employee is hired who meets the description above.
- ix. Eliminate and prevent unauthorized non-stormwater discharges at the facility.
- x. Minimize generation of dust and off-site tracking of raw, final, or waste materials by implementing appropriate control measures.
- 21. Acute Whole Effluent Toxicity (WET) tests shall be conducted as follows:
 - (a) Freshwater Species and Test Methods: Species and short-term test methods for estimating the acute toxicity of NPDES effluents are found in the most recent edition of *Methods for Measuring the Acute Toxicity of Effluents and Receiving Waters to Freshwater and Marine Organisms* (EPA/821/R-02/012; Table IA, 40 CFR Part 136). The permittee shall concurrently conduct 48-hour, static, non-renewal toxicity tests with the following species:
 - o The fathead minnow, Pimephales promelas (Acute Toxicity EPA Test Method 2000.0).
 - The daphnid, *Ceriodaphnia dubia* (Acute Toxicity EPA Test Method 2002.0).
 - (b) Chemical and physical analysis of the upstream control sample and effluent sample shall occur immediately upon being received by the laboratory, prior to any manipulation of the effluent sample beyond preservation methods consistent with federal guidelines for WET testing that are required to stabilize the sample during shipping. Where upstream receiving water is not available or known to be toxic, other approved control water may be used.
 - (c) Test conditions must meet all test acceptability criteria required by the EPA Method used in the analysis.
 - (d) The Allowable Effluent Concentration (AEC) for this facility is 100% with the dilution series being: 100%, 50%, 25%, 12.5%, and 6.25%.
 - (e) All chemical and physical analysis of the effluent sample performed in conjunction with the WET test shall be performed at the 100% effluent concentration.
 - (f) The facility must submit a full laboratory report for all toxicity testing. The report must include a quantification of acute toxic units ($TU_a = 100/LC_{50}$) reported according to the test methods manual chapter on report preparation and test review. The Lethal Concentration 50 Percent (LC_{50}) is the effluent concentration that would cause death in 50 percent of the test organisms at a specific time.
- 22. Chronic Whole Effluent Toxicity (WET) tests shall be conducted as follows:
 - (a) Freshwater Species and Test Methods: Species and short-term test methods for estimating the chronic toxicity of NPDES effluents are found in the most recent edition of *Short-term Methods for Estimating the Chronic Toxicity of Effluents and Receiving Waters to Freshwater Organisms (EPA/821/R-02/013; Table IA, 40 CFR Part 136)*. The permittee shall concurrently conduct 7-day, static, renewal toxicity tests with the following species:
 - The fathead minnow, *Pimephales promelas* (Survival and Growth Test Method 1000.0).
 - o The daphnid, Ceriodaphnia dubia (Survival and Reproduction Test Method 1002.0).
 - (b) Chemical and physical analysis of the upstream control sample and effluent sample shall occur immediately upon being received by the laboratory, prior to any manipulation of the effluent sample beyond preservation methods consistent with federal guidelines for WET testing that are required to stabilize the sample during shipping. Where upstream receiving water is not available or known to be toxic, other approved control water may be used.
 - (c) Test conditions must meet all test acceptability criteria required by the EPA Method used in the analysis.
 - (d) The Allowable Effluent Concentration (AEC) is 100%, the dilution series is: 100%, 50%, 25%, 12.5%, and 6.25%.
 - (e) All chemical and physical analysis of the effluent sample performed in conjunction with the WET test shall be performed at the 100% effluent concentration.
 - (f) The facility must submit a full laboratory report for all toxicity testing. The report must include a quantification of chronic toxic units ($TU_c = 100/IC_{25}$) reported according to the *Methods for Measuring the Chronic Toxicity of Effluents and Receiving Waters to Freshwater and Marine Organisms* chapter on report preparation and test review. The 25 percent Inhibition Effect Concentration (IC_{25}) is the toxic or effluent concentration that would cause 25 percent reduction in mean young per female or in growth for the test populations.

- 23. Receiving Water Monitoring Conditions
 - (a) The upstream receiving water sample should be collected at a point upstream from any influence of the effluent, where the water is visibly flowing down stream. In the event that a safe, accessible location is not present at the location(s) listed, a suitable location can be negotiated with the Department. Samples should be taken at least four feet from the bank or from the middle of the stream (whichever is less) and 6-inches below the surface if possible.
 - (b) When conducting in-stream monitoring, the permittee shall record observations that include: the time of day, weather conditions, unusual stream characteristics (e.g., septic conditions, algae growth, etc.), the stream segment (e.g., riffle, pool or run) from where the sample was collected. These observations shall be submitted with the sample results.
 - (c) Samples shall not be collected from areas with especially turbulent flow, still water or from the stream bank, unless these conditions are representative of the stream reach or no other areas are available for sample collection. Sampling should not be made when significant precipitation has occurred recently. The sampling event should be terminated and rescheduled if any of the following conditions occur:
 - If turbidity in the stream increases notably; or
 - If rainfall over the past two weeks exceeds 2.5 inches or exceeds 1 inch in the last 24 hours
 - (d) Always use the correct sampling technique and handling procedure specified for the parameter of interest. Please refer to the latest edition of Standard Methods for the Examination of Water and Wastewater for further discussion of proper sampling techniques. All analyses must be conducted in accordance with an approved EPA method. Meters shall be calibrated immediately (within 1 hour) prior to the sampling event.
 - (e) Please contact the Department if you need additional instructions or assistance.

Missouri Department of Natural Resources Factsheet Addendum For Pretreatment Program Modification, #MO-0050562 Rolla SE Wastewater Treatment Plant

This addendum gives pertinent information regarding minor/simple modification(s) to the above listed operating permit for a public comment process. An addendum is not an enforceable part of a Missouri State Operating Permit.

In accordance with the state Clean Water Law, Chapter 644, RSMo and the Federal Clean Water Act, the city of Rolla has an approved pretreatment program to meet the requirements of 40 CFR Part 403 and 10 CSR 20-6.100. The Department, as Approval Authority, reviewed the proposed program modifications and, by issuance if this permit, grants its approval as required by 40 CFR 403.18 and 10 CSR 20-6.100.

Part I – Proposed Pretreatment Program Modification

☐ - The Department is required to <u>Public Notice</u>

The public notice of the Department of Natural Resources' intent to approve the city of Rolla's pretreatment program modification has ended as of June 13, 2022. The pretreatment program is hereby approved pursuant to 40 CFR 403.18 (adopted in 10 CSR 20-6.100) and the city of Rolla should proceed to implement the pretreatment program requirements upon receipt of this letter.

The City is adopting the U.S. Environmental Protection Agency's (EPA's) 2005 amendments to the federal General Pretreatment Regulation at 40 CFR 403. Modifications to the Article XIV, Pretreatment For Industrial Wastewater Users, sewer use ordinance (SUO), and enforcement response plan (ERP) that incorporate the revisions to a federal rule are non-substantial changes, as stated in the publication of the 2005 Streamlining Rule in the Federal Registry at 70 FR 60187 and in 40 CFR 403.18(b)(1). The Department designated the City's pretreatment program modifications as substantial because the City modified Section 25-200, where no prior local limits were established, with new local limits as maximum allowable industrial loadings (MAILs) for 15 National Pollutants of Concern after completing a detailed reevaluation of local limit analysis that is part of this program modification. The City, additionally, updated the enforcement response plan (ERP) to improve the planning procedures and guide table with additional enforcement actions for specific types of violations. These changes could have a significant impact on the operation of the program, pursuant to 40 CFR 403.18(b)(7).

Part II – Reason for the NPDES Permit Modification

In accordance with 40 CFR 403.18(e), "all modifications shall be incorporated into the POTW's NPDES permit upon approval. The permit will be modified to incorporate the approved modification in accordance with 40 CFR 122.63(g)." Upon the consent of the permittee, the Director may modify a permit to make the corrections or allowances for changes in the permitted activity listed in this section, without following the procedures of part 124. Any permit modification not processed as a minor modification under this section must be made for cause and with part 124 draft permit and public notice as required in § 122.62. Minor modifications include:

(g) Incorporate conditions of a POTW pretreatment program that has been approved in accordance with the procedures in 40 CFR 403.11 (or a modification thereto that has been approved in accordance with the procedures in 40 CFR 403.18) as enforceable conditions of the POTW's permits.

Date of addendum: 06/13/22 Completed by: Todd Blanc, State Industrial Pretreatment Coordinator Water Protection Program 314-416-2064 todd.blanc@dnr.mo.gov

MISSOURI DEPARTMENT OF NATURAL RESOURCES STATEMENT OF BASIS MO-0050652 ROLLA SOUTHEAST WWTF

This Statement of Basis (Statement) gives pertinent information regarding minor modification(s) to the above listed operating permit without the need for a public comment process. A Statement is not an enforceable part of a Missouri State Operating Permit.

Part I – Facility Information

| UV disinfection Flow is split be via a lift station | r screen / grit removal / activated sludge / clarifiers (2) / trickling filter / oxidation ditch / a / aerobic digestion / sludge storage lagoon / sludge is land applied. tween the West trickling filter, the West activated sludge unit, or the East oxidation ditch . Fully treated effluent from the West plant is blended with fully treated effluent from the to disinfection. The blended effluent is discharged from Outfall#001. |
|---|--|
|---|--|

Part II – Modification Rationale

This operating permit is hereby modified to reflect a change in due date for I&I reports from June 28th to January 28th annually. This change in due date is consistent with requirements for Rolla Southwest WWTF MO-0047023 and Rolla, Vichy Road WWTF MO-0047031.

No other changes were made at this time.

Part III - Administrative Requirements

On the basis of preliminary staff review and the application of applicable standards and regulations, the Department, as administrative agent for the Missouri Clean Water Commission, proposes to issue a permit(s) subject to certain effluent limitations, schedules, and special conditions contained herein and within the operating permit.

DATE OF FACT SHEET: JANUARY 30, 2019

COMPLETED BY:

ASHLEY KEELY, ENVIRONMENTAL SPECIALIST MISSOURI DEPARTMENT OF NATURAL RESOURCES WATER PROTECTION PROGRAM OPERATING PERMITS SECTION - DOMESTIC WASTEWATER UNIT (573) 751-7326 ASHLEY.KEELY@DNR.MO.GOV

MISSOURI DEPARTMENT OF NATURAL RESOURCES FACT SHEET FOR THE PURPOSE OF RENEWAL OF MO-0050652 ROLLA SOUTHEAST WASTEWATER TREATMENT PLANT

The Federal Water Pollution Control Act ("Clean Water Act" Section 402 Public Law 92-500 as amended) established the National Pollutant Discharge Elimination System (NPDES) permit program. This program regulates the discharge of pollutants from point sources into the waters of the United States, and the release of stormwater from certain point sources. All such discharges are unlawful without a permit (Section 301 of the "Clean Water Act"). After a permit is obtained, a discharge not in compliance with all permit terms and conditions is unlawful. Missouri State Operating Permits (MSOPs) are issued by the Director of the Missouri Department of Natural Resources (Department) under an approved program, operating in accordance with federal and state laws (Federal "Clean Water Act" and "Missouri Clean Water Law" Section 644 as amended). MSOPs are issued for a period of five (5) years unless otherwise specified.

As per [40 CFR Part 124.8(a)] and [10 CSR 20-6.020(1)(A)2.] a Factsheet shall be prepared to give pertinent information regarding the applicable regulations, rationale for the development of effluent limitations and conditions, and the public participation process for the Missouri State Operating Permit (operating permit) listed below.

A Factsheet is not an enforceable part of an operating permit.

This Factsheet is for a Major.

Part I – Facility Information

Facility Type: POTW - SIC #4952

Lift station / bar screen / grit removal / activated sludge / clarifiers (2) / trickling filter / oxidation ditch / UV disinfection / aerobic digestion / sludge storage lagoon / sludge is land applied.

Flow is split between the West trickling filter, the West activated sludge unit, or the East oxidation ditch via a lift station. Fully treated effluent from the West plant is blended with fully treated effluent from the East plant prior to disinfection. The blended effluent is discharged from Outfall#001.

Design population equivalent is 47,650. Design flow is 4.765 MGD. Actual flow is 3.06 MGD. Design sludge production is 7.39 dry tons/year.

Have any changes occurred at this facility or in the receiving water body that affects effluent limit derivation?

🛛 - No

| Application Date: | 05/19/17 |
|-------------------|----------|
| Expiration Date: | 04/30/18 |

OUTFALL(S) TABLE:

| OUTFALL | DESIGN FLOW (CFS) | TREATMENT LEVEL | EFFLUENT TYPE |
|---------|-------------------|-----------------|---------------|
| #001 | 7.39 | Secondary | Domestic |

Facility Performance History:

This facility was last inspected on March 26, 2015. The inspection showed the following unsatisfactory features:

- Laboratory Quality Assurance/Quality Control deficiencies for parameters including BOD, TSS, pH, and E. coli.
- The facility was discharging from Outfalls #002 and #003, which is considered a bypass.
- Sludge report discrepancies were reported.

The facility returned to compliance on May 11, 2015.

A review of Discharge Monitoring Reports shows an exceedance for Cyanide in August 2015.

Comments:

Changes in this permit include the addition of instream monitoring and final effluent limitations for Total Phosphorous and Total Nitrogen, the reactivation of the Pretreatment Program, the addition of a Storm Water Pollution Prevention Plan (SWPPP), the recalculation of final effluent limitations for Ammonia and Cyanide, and the removal of Total Hardness. See Part VI of the Fact Sheet for further information regarding the addition and removal of effluent parameters. Per request by the permittee, I & I reports will be due in June of each year to coincide with reports due for the VCA. Special conditions were updated to include the addition of inflow and infiltration reporting requirements, reporting of Non-detects, bypass reporting requirements, pretreatment requirements, addition of instream monitoring Report (eDMR) Submission System.

Part II – Operator Certification Requirements

 \boxtimes - This facility is required to have a certified operator.

As per [10 CSR 20-6.010(8) Terms and Conditions of a Permit], the permittee shall operate and maintain facilities to comply with the Missouri Clean Water Law and applicable permit conditions and regulations. Operators or supervisors of operations at regulated wastewater treatment facilities shall be certified in accordance with [10 CSR 20-9.020(2)] and any other applicable state law or regulation. As per [10 CSR 20-9.020(2)(A)], requirements for operation by certified personnel shall apply to all wastewater treatment systems, if applicable, as listed below:

Owned or operated by or for a

| 🛛 - Municipalities | State agency |
|-------------------------|--|
| Federal agency | - Private Sewer Company regulated by the Public Service Commission |
| 🗌 - County | - Public Water Supply Districts |
| - Public Sewer District | |

Each of the above entities are only applicable if they have a Population Equivalent greater than two hundred (200) or fifty (50) or more service connections.

This facility currently requires an operator with \underline{B} Certification Level. Please see **Appendix - Classification Worksheet**. Modifications made to the wastewater treatment facility may cause the classification to be modified.

| Operator's Name: | William Olms |
|-----------------------|--------------|
| Certification Number: | 11989 |
| Certification Level: | А |

The listing of the operator above only signifies that staff drafting this operating permit have reviewed appropriate Department records and determined that the name listed on the operating permit application has the correct and applicable Certification Level.

Part III– Operational Control Testing Requirements

Missouri Clean Water Commission regulation 10 CSR 20-9.010 requires certain publically owned treatment works and privately owned facilities regulated by the Public Service Commission to conduct internal operational control monitoring to further ensure proper operation of the facility and to be a safeguard or early warning for potential plant upsets that could affect effluent quality. This requirement is only applicable if the publically owned treatment works and privately owned facilities regulated by the Public Service Commission has a Population Equivalent greater than two hundred (200) or twenty five (25) or more service connections.

10 CSR 20-9.010(3) allows the Department to modify the monitoring frequency required in the rule based upon the Department' judgement of monitoring needs for process control at the specified facility

 \boxtimes - As per [10 CSR 20-9.010(4))], the facility is required to conduct operational monitoring.

Part IV – Receiving Stream Information

RECEIVING STREAM(S) TABLE: OUTFALL #001

| WATER-BODY NAME | CLASS | WBID | DESIGNATED USES* | 12-DIGIT HUC | DISTANCE TO CLASSIFIED SEGMENT (MI) |
|--------------------|-------|------|-----------------------------------|---------------|---|
| Dutro Carter Creek | Р | 3569 | AQL, HHP, IRR, LWW, SCR, WBC-B | 07140102-0108 | Direct discharge |

*As per 10 CSR 20-7.031 Missouri Water Quality Standards, the Department defines the Clean Water Commission's water quality objectives in terms of "water uses to be maintained and the criteria to protect those uses." The receiving stream and 1st classified receiving stream's beneficial water uses to be maintained are in the receiving stream table in accordance with [10 CSR 20-7.031(1)(C)].

Uses which may be found in the receiving streams table, above:

10 CSR 20-7.031(1)(C)1.:

AQL = Protection of aquatic life (Current narrative use(s) are defined to ensure the protection and propagation of fish shellfish and wildlife, which is further subcategorized as: WWH = Warm Water Habitat; CDF = Cold-water fishery (Current narrative use is cold-water habitat.); CLF = Cool-water fishery (Current narrative use is cool-water habitat.); EAH = Ephemeral Aquatic Habitat; MAH = Modified Aquatic Habitat; LAH = Limited Aquatic Habitat. This permit uses AQL effluent limitations in 10 CSR 20-7.031 Table A for all habitat designations unless otherwise specified.)

10 CSR 20-7.031(1)(C)2.: Recreation in and on the water

WBC = Whole Body Contact recreation where the entire body is capable of being submerged;

WBC-A = Whole body contact recreation that supports swimming uses and has public access;

WBC-B = Whole body contact recreation that supports swimming;

SCR = Secondary Contact Recreation (like fishing, wading, and boating).

10 CSR 20-7.031(1)(C)3. to 7.:

HHP (formerly HHF) = Human Health Protection as it relates to the consumption of fish;

IRR = Irrigation for use on crops utilized for human or livestock consumption;

LWW = Livestock and wildlife watering (Current narrative use is defined as LWP = Livestock and Wildlife Protection); **DWS** = Drinking Water Supply;

IND = Industrial water supply

- 10 CSR 20-7.031(1)(C)8-11.: Wetlands (10 CSR 20-7.031 Table A currently does not have corresponding habitat use criteria for these defined uses)
 - WSA = Storm- and flood-water storage and attenuation; WHP = Habitat for resident and migratory wildlife species; WRC = Recreational, cultural, educational, scientific, and natural aesthetic values and uses; WHC = Hydrologic cycle maintenance.
- 10 CSR 20-7.031(6): **GRW** = Groundwater

RECEIVING STREAM(S) LOW-FLOW VALUES:

| | LOW-FLOW VALUES (CFS)* | | | | |
|--------------------|------------------------|------|-------|--|--|
| RECEIVING STREAM | 1Q10 | 7Q10 | 30Q10 | | |
| Dutro Carter Creek | 0.1 | 0.1 | 1.0 | | |

MIXING CONSIDERATIONS TABLE:

| MIXING ZONE (CFS) [10 CSR 20-7.031(5)(A)4.B.(II)(a)] | | | | DF INITIAL DILUTION R 20-7.031(5)(A)4.B | |
|---|-------|-------|--------|--|-------|
| 1Q10 | 7Q10 | 30Q10 | 1Q10 | 7Q10 | 30Q10 |
| 0.025 | 0.025 | 0.25 | 0.0025 | 0.0025 | 0.025 |

RECEIVING STREAM MONITORING REQUIREMENTS:

Facilities with a design flow greater than 100,000 gallons per day are required to sample their effluent quarterly for Total Phosphorus and Total Nitrogen per 10 CSR 20-7.015(9)(D)7. Upstream monitoring for these parameters is necessary to determine background concentrations in order to complete calculations related to future effluent limit derivation where necessary or appropriate.

Rolla SE WWTP Fact Sheet Page #4

Receiving Water Body's Water Quality

The facility directly discharges to Dutro Carter Creek (3569), a 303(d) listed stream impaired with Dissolved Oxygen. This facility is considered the source of the impairment. Two upstream tributaries, Burgher Branch (1865) and Little Dry Fork (1864), are also impaired with Dissolved Oxygen; however, the source of the impairment is unknown.

A recent stream survey, conducted September 23, 2015, indicated no use designation impairments at the following survey locations: Dutro Carter Creek just above Outfall #001, in Dutro Carter Creek approximately 200 yards downstream from Outfall #001, in Burgher Branch just above Outfall #001, and at Outfall #001.

Part V – Rationale and Derivation of Effluent Limitations & Permit Conditions

ALTERNATIVE EVALUATIONS FOR NEW FACILITIES:

As per [10 CSR 20-7.015(4)(A)], discharges to losing streams shall be permitted only after other alternatives including land application, discharges to a gaining stream and connection to a regional wastewater treatment facility have been evaluated and determined to be unacceptable for environmental and/or economic reasons.

 \square - The facility does not discharge to a Losing Stream as defined by [10 CSR 20-2.010(36)] & [10 CSR 20-7.031(1)(N)], or is an existing facility.

ANTI-BACKSLIDING:

A provision in the Federal Regulations [CWA §303(d)(4); CWA §402(o); 40 CFR Part 122.44(l)] that requires a reissued permit to be as stringent as the previous permit with some exceptions.

 \square - Limitations in this operating permit for the reissuance of this permit conform to the anti-backsliding provisions of Section 402(o) of the Clean Water Act, and 40 CFR Part 122.44.

 \square - Information is available which was not available at the time of permit issuance (other than revised regulations, guidance, or test methods) and which would have justified the application of a less stringent effluent limitation at the time of permit issuance.

- <u>Ammonia as N.</u> Effluent limitations were re-calculated for Ammonia based on new information derived from discharge monitoring reports and on the current Missouri Water Quality Standards for Ammonia. The newly established limitations are still protective of water quality.
- <u>Total Cyanide</u>. Effluent limitations were re-calculated for Total Cyanide based on new information derived from discharge monitoring reports. The newly established limitations are still protective of water quality.

 \square - The Department determines that technical mistakes or mistaken interpretations of law were made in issuing the permit under section 402(a)(1)(b).

- <u>General Criteria</u>. The previous permit contained a special condition which described a specific set of prohibitions related to general criteria found in 10 CSR 20-7.031(4). In order to comply with 40 CFR 122.44(d)(1), the permit writer has conducted reasonable potential determinations for each general criterion and established numeric effluent limitations where reasonable potential exists. While the removal of the previous permit special condition creates the appearance of backsliding, since this permit establishes numeric limitations where reasonable potential to cause or contribute to an excursion of the general criteria exists the permit maintains sufficient effluent limitations and monitoring requirements in order to protect water quality, this permit is equally protective as compared to the previous permit. Therefore, given this new information, and the fact that the previous permit special condition of the previous permit. Please see Part VI Effluent Limits Determination for more information regarding the reasonable potential determinations for each general criteria exists for more information regarding the reasonable potential determinations for each general criteria determinations for each general criteria exists for more information regarding the reasonable potential determinations for each general criterion related to this facility.
- <u>Total Hardness</u>. The previous permit included instream monitoring for Total Hardness. There is no reasonable potential for hardness dependent metals or non-metals; therefore, Total Hardness has been removed from this permit. The permit is still protective of water quality.

ANTIDEGRADATION:

In accordance with Missouri's Water Quality Standard [10 CSR 20-7.031(3)], for domestic wastewater discharge with new, altered, or expanding discharges, the Department is to document by means of Antidegradation Review that the use of a water body's available assimilative capacity is justified. In accordance with Missouri's water quality regulations for antidegradation [10 CSR 20-7.031(3)], degradation may be justified by documenting the socio-economic importance of a discharge after determining the necessity of the discharge. Facilities must submit the antidegradation review request to the Department prior to establishing, altering, or expanding discharges. See http://dnr.mo.gov/env/wpp/permits/antideg-implementation.htm

 \boxtimes - No degradation proposed and no further review necessary. Facility did not apply for authorization to increase pollutant loading or to add additional pollutants to their discharge.

For stormwater discharges, the stormwater BMP chosen for the facility, through the antidegradation analysis performed by the facility, must be implemented and maintained at the facility. Failure to implement and maintain the chosen BMP alternative is a permit violation; see SWPPP.

☑ - The facility must review and maintain stormwater BMPs as appropriate.

AREA-WIDE WASTE TREATMENT MANAGEMENT & CONTINUING AUTHORITY:

As per [10 CSR 20-6.010(3)(B)], ... An applicant may utilize a lower preference continuing authority by submitting, as part of the application, a statement waiving preferential status from each existing higher preference authority, providing the waiver does not conflict with any area-wide management plan approved under section 208 of the Federal Clean Water Act or any other regional sewage service and treatment plan approved for higher preference authority by the Department.

BIOSOLIDS & SEWAGE SLUDGE:

Biosolids are solid materials resulting from domestic wastewater treatment that meet federal and state criteria for beneficial uses (i.e. fertilizer). Sewage sludge is solids, semi-solids, or liquid residue generated during the treatment of domestic sewage in a treatment works; including but not limited to, domestic septage; scum or solids removed in primary, secondary, or advanced wastewater treatment process; and a material derived from sewage sludge. Sewage sludge does not include ash generated during the firing of sewage sludge in a sewage sludge incinerator or grit and screening generated during preliminary treatment of domestic sewage in a treatment works. Additional information regarding biosolids and sludge is located at the following web address: http://extension.missouri.edu/main/DisplayCategory.aspx?C=74, items WQ422 through WQ449.

 \square - Permittee has a Department approved biosolids management plan, and is authorized to land apply biosolids in accordance with Standard Conditions III.

COMPLIANCE AND ENFORCEMENT:

Enforcement is the action taken by the Water Protection Program (WPP) to bring an entity into compliance with the Missouri Clean Water Law, its implementing regulations, and/or any terms and conditions of an operating permit. The primary purpose of the enforcement activity in the WPP is to resolve violations and return the entity to compliance.

☑ - The facility is not currently under Water Protection Program enforcement action.

ELECTRONIC DISCHARGE MONITORING REPORT (EDMR) SUBMISSION SYSTEM:

The U.S. Environmental Protection Agency (EPA) promulgated a final rule on October 22, 2015, to modernize Clean Water Act reporting for municipalities, industries, and other facilities by converting to an electronic data reporting system. This final rule requires regulated entities and state and federal regulators to use information technology to electronically report data required by the National Pollutant Discharge Elimination System (NPDES) permit program instead of filing paper reports. To comply with the federal rule, the Department is requiring all permittees to begin submitting discharge monitoring data and reports online. In an effort to aid facilities in the reporting of applicable information electronically, the Department has created several new forms including operational control monitoring forms and an I&I location and reduction form. These forms are for optional use and can be found on the Department's website at the following locations:

Operational Monitoring Lagoon: <u>http://dnr.mo.gov/forms/780-2801-f.pdf</u> Operational Monitoring Mechanical: <u>http://dnr.mo.gov/forms/780-2800-f.pdf</u> I&I Report: <u>http://dnr.mo.gov/forms/780-2690-f.pdf</u>

Per 40 CFR 127.15 and 127.24, permitted facilities may request a temporary waiver for up to 5 years or a permanent waiver from electronic reporting from the Department. To obtain an electronic reporting waiver, a permittee must first submit an eDMR Waiver Request Form: <u>http://dnr.mo.gov/forms/780-2692-f.pdf</u>. A request must be made for each facility. If more than one facility is owned or operated by a single entity, then the entity must submit a separate request for each facility based on its specific circumstances. An approved waiver is non-transferable.

The Department must review and notify the facility within 120 calendar days of receipt if the waiver request has been approved or rejected [40 CFR 124.27(a)]. During the Department review period as well as after a waiver is granted, the facility must continue submitting a hard-copy of any reports required by their permit. The Department will enter data submitted in hard-copy from those facilities allowed to do so and electronically submit the data to the EPA on behalf of the facility.

 \boxtimes - The permittee/facility is currently using the eDMR data reporting system.

PRETREATMENT PROGRAM:

The reduction of the amount of pollutants, the elimination of pollutants, or the alteration of the nature of pollutant properties in wastewater prior to or in lieu of discharging or otherwise introducing such pollutants into a Publicly Owned Treatment Works [40 CFR Part 403.3(q)].

Pretreatment programs are required at any POTW (or combination of POTW operated by the same authority) and/or municipality with a total design flow greater than 5.0 MGD and receiving industrial wastes that interfere with or pass through the treatment works or are otherwise subject to the pretreatment standards. Pretreatment programs can also be required at POTWs/municipals with a design flow less than 5.0 MGD if needed to prevent interference with operations or pass through.

Several special conditions pertaining to the permittee's pretreatment program may be included in the permit, and are as follows:

- Implementation and enforcement of the program,
- Annual pretreatment report submittal,
- Submittal of list of industrial users,
- Technical evaluation of need to establish local limitations, and
- Submittal of the results of the evaluation

 \boxtimes - This permittee is required to reactivate/update their previous pretreatment program in accordance with the requirements of [40 CFR Part 403] and [10 CSR 20-6.100] and is expected to implement and enforce its approved program.

REASONABLE POTENTIAL ANALYSIS (RPA):

Federal regulation [40 CFR Part 122.44(d)(1)(i)] requires effluent limitations for all pollutants that are or may be discharged at a level that will cause or have the reasonable potential to cause or contribute to an in-stream excursion above narrative or numeric water quality standard.

In accordance with [40 CFR Part 122.44(d)(1)(iii)] if the permit writer determines that any given pollutant has the reasonable potential to cause, or contribute to an in-stream excursion above the WQS, the permit must contain effluent limits for that pollutant.

□ - A RPA was conducted on appropriate parameters. Please see APPENDIX – RPA RESULTS.

REMOVAL EFFICIENCY:

Removal efficiency is a method by which the Federal Regulations define Secondary Treatment and Equivalent to Secondary Treatment, which applies to Biochemical Oxygen Demand 5-day (BOD₅) and Total Suspended Solids (TSS) for Publicly Owned Treatment Works (POTWs)/municipals.

 \boxtimes - Secondary Treatment is 85% removal [40 CFR Part 133.102(a)(3) & (b)(3)].

SANITARY SEWER OVERFLOWS (SSO) AND INFLOW AND INFILTRATION (I&I):

Sanitary Sewer Overflows (SSOs) are defined as untreated sewage releases and are considered bypassing under state regulation [10 CSR 20-2.010(11)] and should not be confused with the federal definition of bypass. SSOs result from a variety of causes including blockages, line breaks, and sewer defects that can either allow wastewater to backup within the collection system during dry weather conditions or allow excess stormwater and groundwater to enter and overload the collection system during wet weather conditions. SSOs can also result from lapses in sewer system operation and maintenance, inadequate sewer design and construction, power failures, and vandalism. SSOs include overflows out of manholes, cleanouts, broken pipes, and other into waters of the state and onto city streets, sidewalks, and other terrestrial locations.

Inflow and Infiltration (I&I) is defined as unwanted intrusion of stormwater or groundwater into a collection system. This can occur from points of direct connection such as sump pumps, roof drain downspouts, foundation drains, and storm drain cross-connections or through cracks, holes, joint failures, faulty line connections, damaged manholes, and other openings in the collection system itself. I&I results from a variety of causes including line breaks, improperly sealed connections, cracks caused by soil erosion/settling, penetration of vegetative roots, and other sewer defects. In addition, excess stormwater and groundwater entering the collection system from line breaks and sewer defects have the potential to negatively impact the treatment facility.

Missouri RSMo §644.026.1.(13) mandates that the Department issue permits for discharges of water contaminants into the waters of this state, and also for the operation of sewer systems. Such permit conditions shall ensure compliance with all requirements as established by sections 644.006 to 644.141. Standard Conditions Part I, referenced in the permit, contains provisions requiring proper operation and maintenance of all facilities and systems of treatment and control. Missouri RSMo §644.026.1.(15) instructs the Department to require proper maintenance and operation of treatment facilities and sewer systems and proper disposal of residual waste from all such facilities. To ensure that public health and the environment are protected, any noncompliance which may endanger public health or the environment must be reported to the Department within 24 hours of the time the permittee becomes aware of the noncompliance. Standard Conditions Part I, referenced in the permit, contains the reporting requirements for the permittee when bypasses and upsets occur. The permit also contains requirements for permittees to develop and implement a program for maintenance and repair of the collection system. The permit requires that the permittee to locate and eliminate sources of excess I & I, a summary of general maintenance and repairs to the collection system, and a summary of any planned maintenance and repairs to the collection system.

☑ - At this time, the Department recommends the US EPA's Guide for Evaluating Capacity, Management, Operation and Maintenance (CMOM) Programs at Sanitary Sewer Collection Systems (Document # EPA 305-B-05-002) or the Departments' CMOM Model located at <u>http://dnr.mo.gov/env/wpp/permits/docs/cmom-template.doc</u>. For additional information regarding the Departments' CMOM Model, see the CMOM Plan Model Guidance document at <u>http://dnr.mo.gov/pubs/pub2574.htm</u>. The CMOM identifies some of the criteria used to evaluate a collection system's management, operation, and maintenance and was intended for use by the EPA, state, regulated community, and/or third party entities. The CMOM is applicable to small, medium, and large systems; both public and privately owned; and both regional and satellite collection systems. The CMOM does not substitute for the Clean Water Act, the Missouri Clean Water Law, and both federal and state regulations, as it is not a regulation.

SCHEDULE OF COMPLIANCE (SOC):

Per 644.051.4 RSMo, a permit may be issued with a Schedule of Compliance (SOC) to provide time for a facility to come into compliance with new state or federal effluent regulations, water quality standards, or other requirements. Such a schedule is not allowed if the facility is already in compliance with the new requirement, or if prohibited by other statute or regulation. A SOC includes an enforceable sequence of interim requirements (actions, operations, or milestone events) leading to compliance with the Missouri Clean Water Law, its implementing regulations, and/or the terms and conditions of an operating permit. *See also* Section 502(17) of the Clean Water Act, and 40 CFR §122.2. For new effluent limitations, the permit may include interim monitoring for the specific parameter to demonstrate the facility is not already in compliance with the new requirement. Per 40 CFR § 122.47(a)(1) and 10 CSR 20-7.031(11), compliance must occur as soon as possible. If the permit provides a schedule for meeting new water quality based effluent limits, a SOC must include an enforceable, final effluent limitation in the permit even if the SOC extends beyond the life of the permit.

A SOC is not allowed:

- For effluent limitations based on technology-based standards established in accordance with federal requirements, if the deadline for compliance established in federal regulations has passed. 40 CFR § 125.3.
- For a newly constructed facility in most cases. Newly constructed facilities must meet applicable effluent limitations when discharge begins, because the facility has installed the appropriate control technology as specified in a permit or antidegradation review. A SOC is allowed for a new water quality based effluent limit that was not included in a previously public noticed permit or antidegradation review, which may occur if a regulation changes during construction.
- To develop a TMDL, UAA, or other study associated with development of a site specific criterion. A facility is not prohibited from conducting these activities, but a SOC may not be granted for conducting these activities.

In order to provide guidance to Permit Writers in developing SOCs, and attain a greater level of consistency, on April 9, 2015 the Department issued an updated policy on development of SOCs. This policy provides guidance to Permit Writers on the standard time frames for schedules for common activities, and guidance on factors that may modify the length of the schedule such as a Cost Analysis for Compliance.

 \square - The time given for effluent limitations of this permit listed under Interim Effluent Limitation and Final Effluent Limitations were established in accordance with [10 CSR 20-7.031(10)]. The facility has been given a schedule of compliance to meet final effluent limits for Dissolved Oxygen. The five (5) year schedule of compliance allowed for this facility should provide adequate time to evaluate operations, obtain an engineering report, hold a bond election, obtain a construction permit, and implement upgrades required to meet effluent limits. The facility is in the process of making operational changes and upgrades to the wastewater treatment processes which are expected to conclude by 2021.

On June 5, 2012, EPA published its Integrated Municipal Stormwater and Wastewater Planning Approach Framework ("Framework"). The stated purpose of the Framework is to assist municipalities on their critical paths by achieving the human health and water quality objectives of the Clean Water Act by identifying efficiencies in implementing requirements that arise from distinct wastewater and stormwater programs, including how to best prioritize capital investments. The City is pursuing an integrated plan. Upon completion and submittal of the plan to the Department, the Department will review the plan for approval. If, through the development of an integrated management plan, the City provides justification for a longer schedule to comply in the form of a permit modification request, the Department will consider such information at that time.

SEWER EXTENSION AUTHORITY SUPERVISED PROGRAM:

In accordance with [10 CSR 20-6.010(6)(A)], the Department may grant approval of a permittee's Sewer Extension Authority Supervised Program. These approved permittees regulate and approve construction of sanitary sewers and pump stations, which are tributary to this wastewater treatment facility. The permittee shall act as the continuing authority for the operation, maintenance, and modernization of the constructed collection system. See http://dnr.mo.gov/env/wpp/permits/sewer-extension.htm.

⊠ - The permittee does not have a Department approved Sewer Extension Authority Supervised Program.

STORMWATER POLLUTION PREVENTION PLAN (SWPPP):

In accordance with 40 CFR 122.44(k) *Best Management Practices (BMPs)* to control or abate the discharge of pollutants when: (1) Authorized under section 304(e) of the Clean Water Act (CWA) for the control of toxic pollutants and hazardous substances from ancillary industrial activities: (2) Authorized under section 402(p) of the CWA for the control of stormwater discharges; (3) Numeric effluent limitations are infeasible; or (4) the practices are reasonably necessary to achieve effluent limitations and standards or to carry out the purposes and intent of the CWA.

In accordance with the EPA's <u>Developing Your Stormwater Pollution Prevention Plan, A Guide for Industrial Operators</u>, (Document number EPA 833-B-09-002) [published by the United States Environmental Protection Agency (USEPA) in February 2009], BMPs are measures or practices used to reduce the amount of pollution entering (regarding this operating permit) waters of the state. BMPs may take the form of a process, activity, or physical structure.

Additionally in accordance with the Stormwater Management, a SWPPP is a series of steps and activities to (1) identify sources of pollution or contamination, and (2) select and carry out actions which prevent or control the pollution of stormwater discharges. The purpose of a SWPPP is to comply with all applicable stormwater regulations by creating an adaptive management plan to control and mitigate stream pollution from stormwater runoff. Developing a SWPPP provides opportunities to employ appropriate BMPs to minimize the risk of pollutants being discharged during storm events. The following paragraph outlines the general steps the permittee should take to determine which BMPs will work to achieve the benchmark values or limits in the permit. This section is not intended to be all encompassing or restrict the use of any physical BMP or operational and maintenance procedure assisting in pollution control. Additional steps or revisions to the SWPPP may be required to meet the requirements of the permit.

Areas which should be included in the SWPPP are identified in 40 CFR 122.26(b)(14). Once the potential sources of stormwater pollution have been identified, a plan should be formulated to best control the amount of pollutant being released and discharged by each activity or source. This should include, but is not limited to, minimizing exposure to stormwater, good housekeeping measures, proper facility and equipment maintenance, spill prevention and response, vehicle traffic control, and proper materials handling. Once a plan has been developed the facility will employ the control measures determined to be adequate to achieve the benchmark values discussed above. The facility will conduct monitoring and inspections of the BMPs to ensure they are working properly and re-evaluate any BMP not achieving compliance with permitting requirements. For example, if sample results from an outfall show values of TSS above the benchmark value, the BMP being employed is deficient in controlling stormwater pollution. Corrective action should be taken to repair, improve, or replace the failing BMP. This internal evaluation is required at least once per month but should be continued more frequently if BMPs continue to fail. If failures do occur, continue this trial and error process until appropriate BMPs have been established.

For new, altered, or expanded stormwater discharges, the SWPPP shall identify reasonable and effective BMPs while accounting for environmental impacts of varying control methods. The antidegradation analysis must document why no discharge or no exposure options are not feasible. The selection and documentation of appropriate control measures shall serve as an alternative analysis of technology and fulfill the requirements of antidegradation [10 CSR 20-7.031(3)]. For further guidance, consult the antidegradation implementation procedure (<u>http://dnr.mo.gov/env/wpp/docs/AIP050212.pdf</u>).

Alternative Analysis (AA) evaluation of the BMPs is a structured evaluation of BMPs that are reasonable and cost effective. The AA evaluation should include practices that are designed to be: 1) non-degrading; 2) less degrading; or 3) degrading water quality. The glossary of AIP defines these three terms. The chosen BMP will be the most reasonable and effective management strategy while ensuring the highest statutory and regulatory requirements are achieved and the highest quality water attainable for the facility is discharged. The AA evaluation must demonstrate why "no discharge" or "no exposure" is not a feasible alternative at the facility. This structured analysis of BMPs serves as the antidegradation review, fulfilling the requirements of 10 CSR 20-7.031(3) Water Quality Standards and *Antidegradation Implementation Procedure* (AIP), Section II.B.

If parameter-specific numeric exceedances continue to occur and the permittee feels there are no practicable or cost-effective BMPs which will sufficiently reduce a pollutant concentration in the discharge to the benchmark values established in the permit, the permittee can submit a request to re-evaluate the benchmark values. This request needs to include 1) a detailed explanation of why the facility is unable to comply with the permit conditions and unable to establish BMPs to achieve the benchmark values; 2) financial data of the company and documentation of cost associated with BMPs for review and 3) the SWPPP, which should contain adequate documentation of BMPs employed, failed BMPs, corrective actions, and all other required information. This will allow the Department to conduct a cost analysis on control measures and actions taken by the facility to determine cost-effectiveness of BMPs. The request shall be submitted in the form of an operating permit modification; the application is found at: http://dnr.mo.gov/forms/index.html.

 \boxtimes - 10 CSR 20-6.200 and 40 CFR 122.26 includes treatment works treating domestic sewage or any other sewage sludge or wastewater treatment device or system, used in the storage treatment, recycling, and reclamation of municipal or domestic sewage, including land dedicated to the disposal of sewage sludge that is located within the confines of the facility, with a design flow of 1.0 MGD or more, or are required to have an approved pretreatment program under 40 CFR part 403, as an industrial activity in which permit coverage is required.

In lieu of requiring sampling in the site-specific permit, the facility is required to develop and implement a Stormwater Pollution Prevention Plan (SWPPP). A facility can apply for conditional exclusion for "no exposure" of industrial activities and materials to stormwater by submitting a permit modification via Form B2 (<u>http://dnr.mo.gov/forms/780-1805-f.pdf</u>) appropriate application filing fees and a completed NPDES Form 3510-11 – No Exposure Certification for Exclusion from NPDES Stormwater Permitting (<u>https://www3.epa.gov/npdes/pubs/msgp2008_appendixk.pdf</u>) to the Department's Water Protection Program, Operating Permits Section. Upon approval of the No Exposure Certification, the permit will be modified and the Special Condition to develop and implement a SWPPP will be removed. This information will be reevaluated at the time of renewal.

VARIANCE:

As per the Missouri Clean Water Law § 644.061.4, variances shall be granted for such period of time and under such terms and conditions as shall be specified by the commission in its order. The variance may be extended by affirmative action of the commission. In no event shall the variance be granted for a period of time greater than is reasonably necessary for complying with the Missouri Clean Water Law §§644.006 to 644.141 or any standard, rule or regulation promulgated pursuant to Missouri Clean Water Law §§644.006 to 644.141.

 \boxtimes - This operating permit is not drafted under premises of a petition for variance.

WASTELOAD ALLOCATIONS (WLA) FOR LIMITS:

As per [10 CSR 20-2.010(78)], the amount of pollutant each discharger is allowed by the Department to release into a given stream after the Department has determined total amount of pollutant that may be discharged into that stream without endangering its water quality.

 \boxtimes - Wasteload allocations were calculated where applicable using water quality criteria or water quality model results and the dilution equation below:

$$Ce = \frac{(Qe + Qs)C - (Qs \times Cs)}{(Qe)}$$
 (EPA/505/2-90-001, Section 4.5.5)

Where C = downstream concentration Ce = effluent concentration Qe = effluent flow Qs = upstream flow

Chronic wasteload allocations were determined using applicable chronic water quality criteria (CCC: criteria continuous concentration) and stream volume of flow at the edge of the mixing zone (MZ). Acute wasteload allocations were determined using applicable water quality criteria (CMC: criteria maximum concentration) and stream volume of flow at the edge of the zone of initial dilution (ZID).

Water quality based maximum daily and average monthly effluent limitations were calculated using methods and procedures outlined in USEPA's "Technical Support Document For Water Quality-based Toxics Control" (EPA/505/2-90-001).

Number of Samples "n":

Additionally, in accordance with the TSD for water quality-based permitting, effluent quality is determined by the underlying distribution of daily values, which is determined by the Long Term Average (LTA) associated with a particular Wasteload Allocation (WLA) and by the Coefficient of Variation (CV) of the effluent concentrations. Increasing or decreasing the monitoring frequency does not affect this underlying distribution or treatment performance, which should be, at a minimum, be targeted to comply with the values dictated by the WLA. Therefore, it is recommended that the actual planned frequency of monitoring normally be used to determine the value of "n" for calculating the AML. However, in situations where monitoring frequency is once per month or less, a higher value for "n" must be assumed for AML derivation purposes. Thus, the statistical procedure being employed using an assumed number of samples is "n = 4" at a minimum. For Total Ammonia as Nitrogen, "n = 30" is used.

WLA MODELING:

There are two general types of effluent limitations, technology-based effluent limits (TBELs) and water quality based effluent limits (WQBELs). If TBELs do not provide adequate protection for the receiving waters, then WQBEL must be used.

☐ - A WLA study including model was submitted to the Department.

WATER QUALITY STANDARDS:

Per [10 CSR 20-7.031(4)], General Criteria shall be applicable to all waters of the state at all times including mixing zones. Additionally, [40 CFR 122.44(d)(1)] directs the Department to establish in each NPDES permit to include conditions to achieve water quality established under Section 303 of the Clean Water Act, including State narrative criteria for water quality.

WHOLE EFFLUENT TOXICITY (WET) TEST:

A WET test is a quantifiable method of determining if a discharge from a facility may be causing toxicity to aquatic life by itself, in combination with or through synergistic responses when mixed with receiving stream water.

Under the federal Clean Water Act (CWA) §101(a)(3), requiring WET testing is reasonably appropriate for site-specific Missouri State Operating Permits for discharges to waters of the state issued under the National Pollutant Discharge Elimination System (NPDES). WET testing is also required by 40 CFR 122.44(d)(1). WET testing ensures that the provisions in the 10 CSR 20-6.010(8)(A)7. and the Water Quality Standards 10 CSR 20-7.031(4)(D),(F),(G),(I)2.A & B are being met. Under [10 CSR 20-6.010(8)(A)4], the Department may require other terms and conditions that it deems necessary to assure compliance with the Clean Water Act and related regulations of the Missouri Clean Water Commission. In addition the following MCWL apply: §§§644.051.3 requires the Department to set permit conditions that comply with the MCWL and CWA; 644.051.4 specifically references toxicity as an item we must consider in writing permits (along with water quality-based effluent limits, pretreatment, etc...); and 644.051.5 is the basic authority to require testing conditions. WET test will be required by facilities meeting the following criteria:

- Facility is a designated Major.
- Facility continuously or routinely exceeds its design flow.
- Facility that exceeds its design population equivalent (PE) for BOD₅ whether or not its design flow is being exceeded.
- Facility (whether primarily domestic or industrial) that alters its production process throughout the year.
- Facility handles large quantities of toxic substances, or substances that are toxic in large amounts.
- Facility has Water Quality-based Effluent Limitations for toxic substances (other than NH₃)
- Facility is a municipality with a Design Flow \geq 22,500 gpd.
- Other please justify.

 \boxtimes - The permittee is required to conduct WET test for this facility.

40 CFR 122.41(M) - BYPASSES:

The federal Clean Water Act (CWA), Section 402 prohibits wastewater dischargers from "bypassing" untreated or partially treated sewage (wastewater) beyond the headworks. A bypass is defined as an intentional diversion of waste streams from any portion of a treatment facility, [40 CFR 122.41(m)(1)(i)]. Additionally, Missouri regulation 10 CSR 20-7.015(9)(G) states a bypass means the intentional diversion of waste streams from any portion of a treatment facility, except in the case of blending, to waters of the state. Only under exceptional and specified limitations do the federal regulations allow for a facility to bypass some or all of the flow from its treatment process. Bypasses are prohibited by the CWA unless a permittee can meet all of the criteria listed in 40 CFR 122.41(m)(4)(i)(A), (B), & (C). Any bypasses from this facility are subject to the reporting required in 40 CFR 122.41(l)(6) and per Missouri's Standard Conditions I, Section B, part 2.b. Additionally, Anticipated Bypasses include bypasses from peak flow basins or similar devices designed for peak wet weather flows.

 \square - Bypasses occur or have occurred at this facility. Outfalls #002 and #003 are no longer authorized to discharge as it is a Bypass. The Department has developed a Voluntary Compliance Agreement (VCA) for communities that believe they need time to eliminate this discharge. The VCA requires communities to develop and submit bypass elimination plans, to make progress, and to report on this progress. The terms of the VCA is for five (5) years, and is renewable for another five (5) years assuming that adequate progress is being made. In return, the State of Missouri will not initiate enforcement actions for the terms contained in the VCA. The permittee entered into a VCA on May 3, 2011 which has been extended until May 3, 2021.

303(d) LIST & TOTAL MAXIMUM DAILY LOAD (TMDL):

Section 303(d) of the federal Clean Water Act requires that each state identify waters that are not meeting water quality standards and for which adequate water pollution controls have not been required. Water quality standards protect such beneficial uses of water as whole body contact (such as swimming), maintaining fish and other aquatic life, and providing drinking water for people, livestock and wildlife. The 303(d) list helps state and federal agencies keep track of waters that are impaired but not addressed by normal water pollution control programs.

A TMDL is a calculation of the maximum amount of a given pollutant that a body of water can absorb before its water quality is affected. If a water body is determined to be impaired as listed on the 303(d) list, then a watershed management plan will be developed that shall include the TMDL calculation

 \square - This facility discharges to a 303(d) listed stream. Dutro Carter Creek (P) (3569) is listed on the 2006 Missouri 303(d) List for Dissolved Oxygen. This facility is considered to be the sole source of the Dissolved Oxygen impairment. Two upstream tributaries, Burgher Branch (C) (1865) and Little Dry Fork (C) (1864), are also impaired for Dissolved Oxygen; however, the source of the impairment is unknown. A Streeter-Phelps Dissolved Oxygen Model was submitted by HDR, Inc. to develop final effluent limits for DO. The results of the model concluded that a Dissolved Oxygen concentration of 6.0 mg/L as a Daily Average Minimum in conjunction with the existing BOD₅ effluent limit of 10 mg/L as a Monthly Average will be protective of instream water quality criteria for Dissolved Oxygen.

Part VI – Effluent Limits Determination

APPLICABLE DESIGNATIONS OF WATERS OF THE STATE:

As per Missouri's Effluent Regulations [10 CSR 20-7.015], the waters of the state are divided into the below listed seven (7) categories. Each category lists effluent limitations for specific parameters, which are presented in each outfall's Effluent Limitation Table and further discussed in the Derivation & Discussion of Limits section.

Missouri or Mississippi River [10 CSR 20-7.015(2)]

Lakes or Reservoirs [10 CSR 20-7.015(3)]

Losing Streams [10 CSR 20-7.015(4)]

Metropolitan No-Discharge Streams [10 CSR 20-7.015(5)]

Special Streams [10 CSR 20-7.015(6)] Subsurface Waters [10 CSR 20-7.015(7)] All Other Waters [10 CSR 20-7.015(8)]

OUTFALL #001 - MAIN FACILITY OUTFALL

Effluent limitations derived and established in the below Effluent Limitations Table are based on current operations of the facility. Future permit action due to facility modification may contain new operating permit terms and conditions that supersede the terms and conditions, including effluent limitations, of this operating permit.

 \boxtimes

EFFLUENT LIMITATIONS TABLE:

| PARAMETER | Unit | Basis for Limits | Daily Maximum | Weekly Average | Monthly Average | Previous Permit Limit | Sampling Frequency | Reporting Frequency | Sample Type **** |
|----------------------------------|---------|------------------------|-----------------------------|-------------------|--------------------|-----------------------------|-----------------------|------------------------|------------------------|
| Flow | MGD | 1 | * | | * | */* | 1/day | monthly | Т |
| BOD ₅ | mg/L | 1 | | 15 | 10 | 15/10 | 1/week | monthly | С |
| TSS | mg/L | 1 | | 45 | 30 | 45/30 | 1/week | monthly | С |
| Escherichia coli** | #/100mL | 1, 3 | | 1,030 | 206 | 1,030/206 | 1/week | monthly | G |
| Ammonia as N (Apr 1 –Sep 30) | mg/L | 2, 3 | 3.8 | | 1.4 | 3.5/1.4 | 1/week | monthly | G |
| Ammonia as N (Oct 1 – Mar 31) | mg/L | 2, 3 | 9.9 | | 2.9 | 10.6/2.8 | 1/week | monthly | G |
| Cyanide, Total | μg/L | 2, 7 | 9.3 | | 3.3 | 8.1/4.0 | 1/month | monthly | G |
| Oil & Grease | mg/L | 1, 3 | 15 | | 10 | 15/10 | 1/month | monthly | G |
| Total Nitrogen | mg/L | 1 | * | | * | *** | 1/quarter | quarterly | G |
| Total Phosphorus | mg/L | 1 | * | | * | *** | 1/quarter | quarterly | G |
| Acute Whole Effluent Toxicity | TUa | 1,9 | * | | | Pass/Fail | 1/year | annually | С |
| Chronic Whole Effluent Toxicity | TUc | 1,9 | * | | | *** | 1/permit cycle | 1/permit cycle | С |
| PARAMETER | Unit | Basis for Limits | Daily Average Minimum | | | Previous Permit Limit | Sampling Frequency | Reporting Frequency | Sample Type |
| Dissolved Oxygen | mg/L | 6 | 6.0 | | | */* | 1/week | monthly | G |
| PARAMETER | Unit | Basis for Limits | Minimum | | Maximum | Previous Permit Limit | Sampling Frequency | Reporting Frequency | Sample Type |
| pH | SU | 1 | 6.0 | | 9.0 | 6.5-9.0 | 1/month | monthly | G |
| PARAMETER | Unit | Basis for Limits | Daily Minimum | | Monthly Avg Min | Previous Permit Limit | Sampling Frequency | Reporting Frequency | Sample Type |
| BOD ₅ Percent Removal | % | 1 | | | 85 | 85 | 1/week | monthly | М |
| TSS Percent Removal | % | 1 | | | 85 | 85 | 1/week | monthly | М |

* - Monitoring requirement only.

** - #/100mL; the Monthly Average for E. coli is a geometric mean.

*** - Parameter not previously established in previous state operating permit.

Basis for Limitations Codes:

- State or Federal Regulation/Law 1.
- Water Quality Standard (includes RPA) Water Quality Based Effluent Limits 2.
- 3.
- 4. Antidegradation Review
- Antidegradation Policy 5.
- 6.
- 7.
- Water Quality Model Best Professional Judgment TMDL or Permit in lieu of TMDL
- 8.

**** - C = 24-hour composite

G = Grab

T = 24-hr. total

E = 24-hr. estimate

M = Measured/calculated

9. WET Test Policy

10. Multiple Discharger Variance

OUTFALL #001 - DERIVATION AND DISCUSSION OF LIMITS:

- **Flow**. In accordance with [40 CFR Part 122.44(i)(1)(ii)] the volume of effluent discharged from each outfall is needed to assure compliance with permitted effluent limitations. If the permittee is unable to obtain effluent flow, then it is the responsibility of the permittee to inform the Department, which may require the submittal of an operating permit modification.
- <u>Biochemical Oxygen Demand (BOD5)</u>. 15 mg/L as a Weekly Average and 10 mg/L as a Monthly Average. Effluent limitations have been retained from previous state operating permit, please see the **APPLICABLE DESIGNATION OF WATERS OF THE STATE** sub-section of the <u>Effluent Limits Determination</u>.
- <u>Total Suspended Solids (TSS)</u>. 45 mg/L as a Weekly Average and 30 mg/L as a Monthly Average. Effluent limitations have been retained from previous state operating permit, please see the APPLICABLE DESIGNATION OF WATERS OF THE STATE sub-section of the <u>Effluent Limits Determination</u>.
- <u>Escherichia coli (E. coli)</u>. Monthly average of 206 per 100 mL as a geometric mean and Weekly Average of 1,030 per 100 mL as a geometric mean during the recreational season (April 1 October 31), to protect Whole Body Contact Recreation (B) designated use of the receiving stream, as per 10 CSR 20-7.031(5)(C). An effluent limit for both monthly average and weekly average is required by 40 CFR 122.45(d). The Geometric Mean is calculated by multiplying all of the data points and then taking the nth root of this product, where n = # of samples collected. For example: Five *E. coli* samples were collected with results of 1, 4, 6, 10, and 5 (#/100mL). Geometric Mean = 5th root of (1)(4)(6)(10)(5) = 5th root of 1,200 = 4.1 #/100mL.
- <u>Total Ammonia Nitrogen</u>. Early Life Stages Present Total Ammonia Nitrogen criteria apply [10 CSR 20-7.031(5)(B)7.C. & Table B3]. Background total ammonia nitrogen = 0.01 mg/L.

| Season | Temp (°C) | pH (SU) | Total Ammonia Nitrogen CCC (mg/L) | Total Ammonia Nitrogen CMC (mg/L) |
|--------|-----------|---------|--------------------------------------|--------------------------------------|
| Summer | 26 | 7.8 | 1.5 | 12.1 |
| Winter | 6 | 7.8 | 3.1 | 12.1 |

Summer: April 1 – September 30

Chronic WLA: $C_e = ((7.39 + 0.25)1.5 - (0.25 * 0.01))/7.39$ $C_e = 1.55 \text{ mg/L}$ Acute WLA: $C_e = ((7.39 + 0.0025)12.1 - (0.0025 * 0.01))/7.39$ $C_e = 12.1 \text{ mg/L}$ LTA_c = 1.55 mg/L (0.774) = 1.20 mg/L [CV = 0.62, 99th Percentile, 30 day avg.]

 $LTA_a = 12.1 \text{ mg/L} (0.313) = 3.78 \text{ mg/L}$

 $[CV = 0.62, 99^{th} Percentile]$

Use most protective number of LTA_c or LTA_a.

| MDL = 1.20 mg/L (3.20) = 3.8 mg/L | $[CV = 0.62, 99^{th} Percentile]$ |
|-------------------------------------|---|
| AML = 1.20 mg/L (1.20) = 1.4 mg/L | $[CV = 0.62, 95^{th} Percentile, n = 30]$ |

 Winter: October 1 - March 31

 Chronic WLA:
 $C_e = ((7.39 + 0.25)3.1 - (0.25 * 0.01))/7.39$
 $C_e = 3.20 \text{ mg/L}$

Acute WLA: $C_e = ((7.39 + 0.0025)12.1 - (0.0025 * 0.01))/7.39$ $C_e = 12.1 \text{ mg/L}$

| $LTA_c = 3.20 \text{ mg/L} (0.695) = 2.23 \text{ mg/L}$ | $[CV = 0.89, 99^{th} Percentile, 30 day avg.]$ |
|---|--|
| $LTA_a = 12.1 \text{ mg/L} (0.226) = 2.74 \text{ mg/L}$ | $[CV = 0.89, 99^{th} Percentile]$ |

Use most protective number of LTA_c or LTA_a .

| MDL = 2.23 mg/L (4.42) = 9.9 mg/L | $[CV = 0.89, 99^{th} Percentile]$ |
|--|---|
| AML = 2.23 mg/L (1.29) = 2.9 mg/L | $[CV = 0.89, 95^{th} Percentile, n = 30]$ |

• Oil & Grease. Conventional pollutant, effluent limitation for protection of aquatic life; 10 mg/L monthly average, 15 mg/L daily maximum.

Rolla SE WWTP Fact Sheet Page #14

- <u>Total Phosphorus and Total Nitrogen</u>. Monitoring required for facilities greater than 100,000 gpd design flow per 10 CSR 20-7.015(9)(D)7. Total Nitrogen shall be determined by testing for Total Kjeldahl Nitrogen (TKN) and Nitrate + Nitrite and reporting the sum of the results (reported as N). Nitrate + Nitrite can be analyzed together or separately.
- <u>pH</u>. 6.5-9.0 SU. pH limitations of 6.0-9.0 SU [10 CSR 20-7.015] are not protective of the in-stream Water Quality Standard, which states that water contaminants shall not cause pH to be outside the range of 6.5-9.0 SU. No mixing zone is allowed due to the classification of the receiving stream, therefore the water quality standard must be met at the outfall.
- <u>Dissolved Oxygen</u>. This facility is considered to be the sole source of the Dissolved Oxygen impairment in the receiving stream. A Streeter-Phelps Dissolved Oxygen Model was submitted by HDR, Inc. to develop final effluent limits for Dissolved Oxygen. The results of the model concluded that a Dissolved Oxygen concentration of 6.0 mg/L as a Daily Average Minimum in conjunction with the existing BOD₅ effluent limit of 10 mg/L as a Monthly Average will be protective of instream water quality criteria during baseflow conditions.
- <u>Cyanide, Amenable to Chlorination</u>. Protection of Aquatic Life CCC = 5 μ g/L, CMC = 22 μ g/L, Background CN = 0 μ g/L

| | Chronic WLA: | $\begin{split} C_e &= ((7.39 + 0.025)5 - (0.025 * 0.0))/7.39 \\ C_e &= 5 \ \mu\text{g/L} \end{split}$ | | |
|--|--------------|---|--|--|
| | Acute WLA: | $\begin{array}{l} C_e = ((7.39 + 0.0025)22 - (0.0 * 0.0025))/7.39 \\ C_e = 22 \ \mu g/L \end{array}$ | | |
| $ \begin{array}{ll} LTA_{c} = 5 \ (0.293) = 1.47 \ \mu g/L \\ LTA_{a} = 22 \ (0.159) = 3.50 \ \mu g/L \end{array} \begin{array}{ll} [CV = 1.33, \ 99^{th} \ Percentile] \\ [CV = 1.33, \ 99^{th} \ Percentile] \end{array} $ | | | | |
| Use most protective number of LTA _c or LTA _a . | | | | |
| | | | | |

| $MDL = 1.47 (6.30) = 9.3 \mu g/L$ | $[CV = 1.33, 99^{th} Percentile]$ |
|-----------------------------------|--|
| $AML = 1.47 (2.26) = 3.3 \mu g/L$ | $[CV = 1.33, 95^{th} Percentile, n = 4]$ |

- <u>Biochemical Oxygen Demand (BOD₅) Percent Removal</u>. In accordance with 40 CFR Part 133, removal efficiency is a method by which the Federal Regulations define Secondary Treatment and Equivalent to Secondary Treatment, which applies to Biochemical Oxygen Demand 5-day (BOD₅) and Total Suspended Solids (TSS) for Publicly Owned Treatment Works (POTWs)/municipals. This facility is required to meet 85% removal efficiency for BOD₅.
- <u>Total Suspended Solids (TSS) Percent Removal</u>. In accordance with 40 CFR Part 133, removal efficiency is a method by which the Federal Regulations define Secondary Treatment and Equivalent to Secondary Treatment, which applies to Biochemical Oxygen Demand 5-day (BOD₅) and Total Suspended Solids (TSS) for Publicly Owned Treatment Works (POTWs)/municipals. This facility is required to meet 85% removal efficiency for TSS.

Whole Effluent Toxicity

• <u>Acute Whole Effluent Toxicity</u>. Monitoring is required to determine if reasonable potential exists for this facility's discharge to exceed water quality standards.

Classified P with other than default Mixing Considerations, the AEC% is determined as follows:

Acute AEC% = {[(7.39 + 0.0025) / 7.39]⁻¹} x 100 = 100%

• <u>Chronic Whole Effluent Toxicity</u>. Monitoring is required to determine if reasonable potential exists for this facility's discharge to exceed water quality standards.

Classified P with other than default Mixing Considerations, the AEC% is determined as follows:

Chronic AEC% = {[(7.39 + 0.025) / 7.39]⁻¹} x 100 = 100%

Parameters Removed.

 <u>Total Hardness</u>. The previous permit included instream monitoring for Total Hardness. There is no reasonable potential for hardness dependent metals or non-metals; therefore, Total Hardness has been removed from this permit. The permit is still protective of water quality.

Sampling Frequency Justification:

Sampling and Reporting Frequency was retained from previous permit. Weekly sampling is required for E. coli, per 10 CSR 20-7.015(9)(D)6.A.

WET Test Sampling Frequency Justification: WET Testing schedules and intervals are established in accordance with the Department's Permit Manual; Section 5.2 Effluent Limits / WET Testing for Compliance Bio-monitoring. It is recommended that WET testing be conducted during the period of lowest stream flow.

Acute Whole Effluent Toxicity

 \boxtimes - No less than **ONCE/YEAR**: Facility is designated as a Major facility or has a design flow \geq 1.0 MGD.

Chronic Whole Effluent Toxicity

- <u>No less than **ONCE/PERMIT CYCLE:**</u> POTW facilities with a design flow of greater than 1.0 million gallons per day, but less than 10 million gallons per day, shall conduct and submit to the Department a chronic WET test no less than once per five years. These minimum testing frequencies may be increased based on toxic parameters present in a facility's in the effluent, demonstrated toxicity in previous WET tests, or based on impacts to the receiving stream

Sampling Type Justification:

As per 10 CSR 20-7.015, BOD₅, TSS, and WET test samples collected for mechanical plants shall be a 24 hour composite sample. Due to the small size of this facility this composite sample shall be made up from a minimum of four grab samples collected within a 24-hour period with a minimum of two hours between each grab sample. Grab samples, however, must be collected for pH, Ammonia as N, E. coli, TRC, Oil & Grease, and Total Phosphorus. This is due to the holding time restriction for E. coli, the volatility of Ammonia and TRC, and the fact that pH and DO cannot be preserved and must be sampled in the field. As Ammonia, Oil & Grease, and Total Phosphorus samples must be immediately preserved, these samples are to be collected as a grab.

PERMITTED FEATURE SM1 – INSTREAM MONITORING (UPSTREAM)

The monitoring requirements established in the below Monitoring Requirements Table are based on current operations of the facility. Future permit action due to facility modification may contain new operating permit terms and conditions that supersede the terms and conditions, including the monitoring requirements listed in this table.

MONITORING REQUIREMENTS TABLE:

| PARAMETER | Unit | Basis for Limits | Daily Maximum | Weekly Average | Monthly Average | Previous Permit Limit | Sampling Frequency | Reporting Frequency | Sample Type **** |
|--|------|------------------------|------------------|------------------------------|--------------------|-----------------------------|-----------------------|------------------------|------------------------|
| Total Nitrogen | mg/L | 7 | * | | * | *** | quarterly | quarterly | G |
| Total Phosphorus | mg/L | 7 | * | | * | *** | quarterly | quarterly | G |
| * - Monitoring requirement only. | | | | **** - C = 24-hour composite | | | | | |
| *** - Parameter not previously established in previous state operating permit. | | | | nit. | G = Grab | | | | |

*** - Parameter not previously established in previous state operating permit.

Basis for Limitations Codes:

- State or Federal Regulation/Law 1.
- Water Quality Standard (includes RPA) 2.
- 3. Water Quality Based Effluent Limits

4. Antidegradation Review 5. Antidegradation Policy

6. Water Quality Model

TMDL or Permit in lieu of TMDL 8. 9. WET Test Policy

M = Measured /calculated

7. Best Professional Judgment

PERMITTED FEATURE SM1 – DERIVATION AND DISCUSSION OF MONITORING REQUIREMENTS:

Total Phosphorus and Total Nitrogen. Facilities with a design flow greater than 100,000 gallons per day are required to sample their effluent quarterly for Total Phosphorus and Total Nitrogen per 10 CSR 20-7.015(9)(D)7. Upstream monitoring for these parameters is necessary to determine background stream concentrations in order to complete calculations that determine instream nutrient loading.

Sampling Frequency Justification:

The sampling and reporting frequency for Total Phosphorus and Total Nitrogen has been established to match the required sampling frequency of these parameters in the effluent.

Sampling Type Justification

As Total Phosphorus and Total Nitrogen samples must be immediately preserved; these samples are to be collected as a grab.

OUTFALL #001 – GENERAL CRITERIA CONSIDERATIONS:

In accordance with 40 CFR 122.44(d)(1), effluent limitations shall be placed into the permit for those pollutants which have been determined to cause, have the reasonable potential to cause, or contribute to an excursion above any State water quality standard, including State narrative criteria for water quality. The rule further states that pollutants which have been determined to cause, have the reasonable potential to cause, or contribute to an excursion above a narrative criterion within an applicable State water quality standard, the permit shall contain a numeric effluent limitation to protect that narrative criterion. In order to comply with this regulation, the permit writer will complete reasonable potential determinations on whether the discharge will violate any of the general criteria listed in 10 CSR 20-7.031(4). These specific requirements are listed below followed by derivation and discussion (the lettering matches that of the rule itself, under 10 CSR 20-7.031(4)). It should also be noted that Section 644.076.1, RSMo as well as Section D – Administrative Requirements of Standard Conditions Part I of this permit states that it shall be unlawful for any person to cause or permit any discharge of water contaminants from any water contaminant or point source located in Missouri that is in violation of sections 644.006 to 644.141 of the Missouri Clean Water Law or any standard, rule or regulation promulgated by the commission.

- (A) Waters shall be free from substances in sufficient amounts to cause the formation of putrescent, unsightly or harmful bottom deposits or prevent full maintenance of beneficial uses. The discharge from this facility is made up of treated domestic wastewater. Based upon review of the Report of Compliance Inspection for the inspection conducted on March 26, 2015, no evidence of an excursion of this criterion has been observed by the Department in the past and the facility has not disclosed any other information related to the characteristics of the discharge on their permit application which has the potential to cause or contribute to an excursion of this narrative criterion. Additionally, this facility utilizes secondary treatment technology and is currently in compliance with effluent limitations that are more stringent than the secondary treatment technology based effluent limits established in this permit and there has been no indication to the Department that the stream has had issues maintaining beneficial uses as a result of this discharge. Based on the information reviewed during the drafting of this permit, these final effluent limitations appear to have protected against the excursion of this criterion. Therefore, the discharge does not have the reasonable potential to cause or contribute to an excursion of this criterion.
- (B) Waters shall be free from oil, scum and floating debris in sufficient amounts to be unsightly or prevent full maintenance of <u>beneficial uses</u>. Please see (A) above as justification is the same.
- (C) <u>Waters shall be free from substances in sufficient amounts to cause unsightly color or turbidity, offensive odor or prevent full</u> <u>maintenance of beneficial uses</u>. Please see (A) above as justification is the same.
- (D) Waters shall be free from substances or conditions in sufficient amounts to result in toxicity to human, animal or aquatic life. This permit contains final effluent limitations which are protective of both acute and chronic toxicity for various pollutants that are either expected to be discharged by domestic wastewater facilities or that were disclosed by this facility on the application for permit coverage. Based on the information reviewed during the drafting of this permit, it has been determined if the facility meets final effluent limitations established in this permit, there is no reasonable potential for the discharge to cause an excursion of this criterion.
- (E) <u>There shall be no significant human health hazard from incidental contact with the water</u>. Please see (D) above as justification is the same.
- (F) There shall be no acute toxicity to livestock or wildlife watering. Please see (D) above as justification is the same.
- (G) <u>Waters shall be free from physical, chemical or hydrologic changes that would impair the natural biological community</u>. Please see (A) above as justification is the same.
- (H) Waters shall be free from used tires, car bodies, appliances, demolition debris, used vehicles or equipment and solid waste as defined in Missouri's Solid Waste Law, section 260.200, RSMo, except as the use of such materials is specifically permitted pursuant to section 260.200-260.247. The discharge from this facility is made up of treated domestic wastewater. No evidence of an excursion of this criterion has been observed by the Department in the past and the facility has not disclosed any other information related to the characteristics of the discharge on their permit application which has the potential to cause or contribute to an excursion of this narrative criterion. Additionally, any solid wastes received or produced at this facility are wholly contained in appropriate storage facilities, are not discharged, and are disposed of offsite. This discharge is subject to Standard Conditions Part III, which contains requirements for the management and disposal of sludge to prevent its discharge. Therefore, this discharge does not have reasonable potential to cause or contribute to an excursion of this criterion.

Part VII - Cost Analysis for Compliance

Pursuant to Section 644.145, RSMo, when issuing permits under this chapter that incorporate a new requirement for discharges from publicly owned combined or separate sanitary or storm sewer systems or publicly owned treatment works, or when enforcing provisions of this chapter or the Federal Water Pollution Control Act, 33 U.S.C. 1251 et seq., pertaining to any portion of a publicly owned combined or separate sanitary or storm sewer system or [publicly owned] treatment works, the Department of Natural Resources shall make a "finding of affordability" on the costs to be incurred and the impact of any rate changes on ratepayers upon which to base such permits and decisions, to the extent allowable under this chapter and the Federal Water Pollution Control Act. This process is completed through a cost analysis for compliance. Permits that do not include new requirements may be deemed affordable.

 \square - The Department is required to make a "finding of affordability" on the new environmental requirement(s) within the permit. However, the facility chose to waive the finding of affordability requirement; therefore, no Cost Analysis for Compliance was conducted. **Cost Analysis for Compliance -** The Department has made a reasonable search for empirical data indicating the permit is affordable. The search consisted of a review of Department records that might contain economic data on the community, a review of information provided by the applicant as part of the application, and public comments received in response to public notices of this draft permit. If the empirical cost data was used by the permit writer, this data may consist of median household income, any other ongoing projects that the Department has knowledge, and other demographic financial information that the community provided as contemplated by Section 644. 145.3. See **Appendix – Cost Analysis for Compliance**

Part VIII – Administrative Requirements

On the basis of preliminary staff review and the application of applicable standards and regulations, the Department, as administrative agent for the Missouri Clean Water Commission, proposes to issue a permit(s) subject to certain effluent limitations, schedules, and special conditions contained herein and within the operating permit. The proposed determinations are tentative pending public comment.

PERMIT SYNCHRONIZATION:

The Department of Natural Resources is currently undergoing a synchronization process for operating permits. Permits are normally issued on a five-year term, but to achieve synchronization many permits will need to be issued for less than the full five years allowed by regulation. The intent is that all permits within a watershed will move through the Watershed Based Management (WBM) cycle together will all expire in the same fiscal year. This will allow further streamlining by placing multiple permits within a smaller geographic area on public notice simultaneously, thereby reducing repeated administrative efforts. This will also allow the Department to explore a watershed based permitting effort at some point in the future. Renewal applications must continue to be submitted within 180 days of expiration, however, in instances where effluent data from the previous renewal is less than 4 years old, that data may be re-submitted to meet the requirements of the renewal application. If the permit provides a schedule of compliance for meeting new water quality based effluent limits beyond the expiration date of the permit, the time remaining in the schedule of compliance will be allotted in the renewed permit. With permit synchronization, this permit will expire in the 2nd Quarter of calendar year 2023.

PUBLIC NOTICE:

The Department shall give public notice that a draft permit has been prepared and its issuance is pending. Additionally, public notice will be issued if a public hearing is to be held because of a significant degree of interest in and water quality concerns related to a draft permit. No public notice is required when a request for a permit modification or termination is denied; however, the requester and permittee must be notified of the denial in writing. The Department must issue public notice of a pending operating permit or of a new or reissued statewide general permit. The public comment period is the length of time not less than 30 days following the date of the public notice which interested persons may submit written comments about the proposed permit. For persons wanting to submit comments regarding this proposed operating permit, then please refer to the Public Notice page located at the front of this draft operating permit. The Public Notice page gives direction on how and where to submit appropriate comments.

☑ - The Public Notice period for this operating permit was from June 29, 2018 to July 30, 2018. No comments received.

DATE OF FACT SHEET: MAY 21, 2018

COMPLETED BY:

ASHLEY KEELY, ENVIRONMENTAL SPECIALIST MISSOURI DEPARTMENT OF NATURAL RESOURCES WATER PROTECTION PROGRAM OPERATING PERMITS SECTION - DOMESTIC WASTEWATER UNIT (573) 751-7326 Ashley.Keely@dnr.mo.gov

Appendices

APPENDIX - CLASSIFICATION WORKSHEET:

| ITEM | POINTS POSSIBLE | POINTS Assigned | |
|---|--|--------------------|--|
| Maximum Population Equivalent (P.E.) served (Max 10 pts.) | 1 pt./10,000 PE or major fraction thereof. | 5 | |
| Maximum: 10 pt Design Flow (avg. day) or peak month; use greater (Max 10 pts.) | 1 pt. / MGD or major fraction thereof. | 5 | |
| EFFLUENT DISCHARGE RECEIVING W | ATER SENSITIVITY: | | |
| Missouri or Mississippi River | 0 | | |
| All other stream discharges except to losing streams and stream reaches supporting whole body contact | 1 | | |
| Discharge to lake or reservoir outside of designated whole body contact recreational area | 2 | | |
| Discharge to losing stream, or stream, lake or reservoir area supporting whole body contact recreation | 3 | 3 | |
| PRELIMINARY TREATMENT | - Headworks | | |
| Screening and/or comminution | 3 | 3 | |
| Grit removal | 3 | 3 | |
| Plant pumping of main flow (lift station at the headworks) | 3 | | |
| PRIMARY TREATME | INT | | |
| Primary clarifiers | 5 | | |
| Combined sedimentation/digestion | 5 | | |
| Chemical addition (except chlorine, enzymes) | 4 | | |
| REQUIRED LABORATORY CONTROL – performed b | y plant personnel (highest level only) | | |
| Push – button or visual methods for simple test such as pH, Settleable solids | 3 | | |
| Additional procedures such as DO, COD, BOD, titrations, solids, volatile content | 5 | | |
| More advanced determinations such as BOD seeding procedures, fecal coliform, nutrients, total oils, phenols, etc. | 7 | 7 | |
| Highly sophisticated instrumentation, such as atomic absorption and gas chromatograph | 10 | | |
| ALTERNATIVE FATE OF E | FFLUENT | | |
| Direct reuse or recycle of effluent | 6 | | |
| Land Disposal – low rate | 3 | | |
| High rate | 5 | | |
| Overland flow | 4 | | |
| Total from page ONE (1) | | 26 | |

| APPENDIX - CLASSIFICATI | ON WORKSHEET (CONTINUED): |
|--------------------------------|---------------------------|
|--------------------------------|---------------------------|

| Item | POINTS POSSIBLE | POINTS ASSIGNED |
|--|---------------------------------|--------------------|
| VARIATION IN RAW WASTE (highest level only) (DMR e | xceedances and Design Flow exce | edances) |
| Variation do not exceed those normally or typically expected | 0 | |
| Recurring deviations or excessive variations of 100 to 200 % in strength and/or flow | 2 | |
| Recurring deviations or excessive variations of more than 200 % in strength and/or flow | 4 | 4 |
| Raw wastes subject to toxic waste discharge | 6 | 6 |
| SECONDARY TREATM | /IENT | |
| Trickling filter and other fixed film media with secondary clarifiers | 10 | |
| Activated sludge with secondary clarifiers (including extended aeration and oxidation ditches) | 15 | 15 |
| Stabilization ponds without aeration | 5 | |
| Aerated lagoon | 8 | |
| Advanced Waste Treatment Polishing Pond | 2 | |
| Chemical/physical – without secondary | 15 | |
| Chemical/physical – following secondary | 10 | |
| Biological or chemical/biological | 12 | |
| Carbon regeneration | 4 | |
| DISINFECTION | | |
| Chlorination or comparable | 5 | |
| Dechlorination | 2 | |
| On-site generation of disinfectant (except UV light) | 5 | |
| UV light | 4 | 4 |
| SOLIDS HANDLING - SI | LUDGE | |
| Solids Handling Thickening | 5 | |
| Anaerobic digestion | 10 | |
| Aerobic digestion | 6 | |
| Evaporative sludge drying | 2 | |
| Mechanical dewatering | 8 | |
| Solids reduction (incineration, wet oxidation) | 12 | |
| Land application | 6 | 6 |
| Total from page TWO (2) | | 35 |
| Total from page ONE (1) | | 26 |
| Grand Total | | 61 |

 \square - A: 71 points and greater \square - B: 51 points – 70 points \square - C: 26 points – 50 points \square - D: 0 points – 25 points

APPENDIX – RPA RESULTS:

| Parameter | CMC* | RWC Acute* | CCC* | RWC Chronic* | n** | Range max/min | CV*** | MF | RP Yes/No |
|----------------------------|------|---------------|------|-----------------|-----|------------------|-------|------|--------------|
| Total Ammonia as Nitrogen | | | | | | | | | |
| (Summer) mg/L | 12.1 | 6.53 | 1.5 | 6.32 | 61 | 3.98/0.1 | 0.62 | 1.64 | YES |
| Total Ammonia as Nitrogen | | | | | | | | | |
| (Winter) mg/L | 12.1 | 12.39 | 3.1 | 11.99 | 63 | 6.45/0.04 | 0.89 | 1.92 | YES |
| Cyanide, Total Recoverable | 22.0 | 22.50 | 5.0 | 22.43 | 49 | 27/0.85 | 1.3 | 0.83 | YES |

N/A – Not Applicable

* - Units are $(\mu g/L)$ unless otherwise noted.

** - If the number of samples is 10 or greater, then the CV value must be used in the WQBEL for the applicable constituent. If the number of samples is < 10, then the default CV value must be used in the WQBEL for the applicable constituent.

*** - Coefficient of Variation (CV) is calculated by dividing the Standard Deviation of the sample set by the Mean of the same sample set.

RWC – Receiving Water Concentration. It is the concentration of a toxicant or the parameter toxicity in the receiving water after mixing (if applicable).

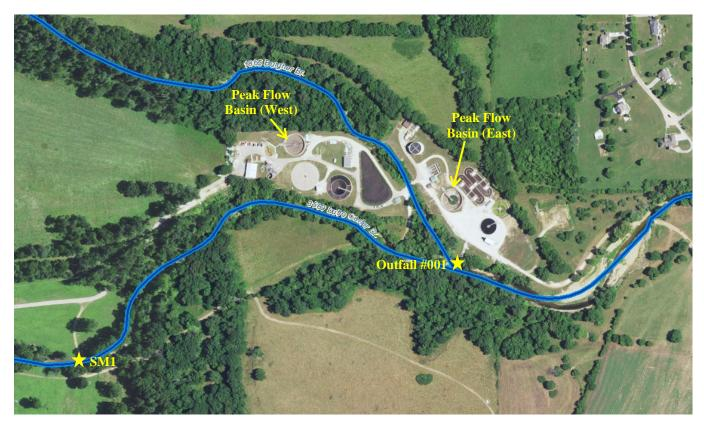
n - Is the number of samples.

MF - Multiplying Factor. 99% Confidence Level and 99% Probability Basis.

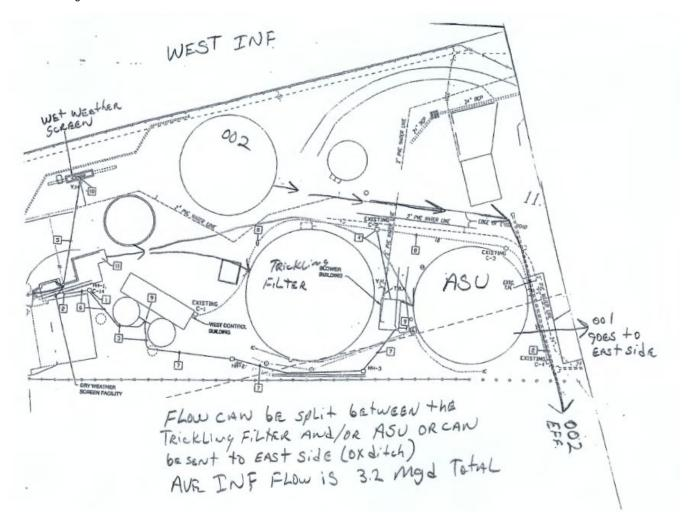
RP – Reasonable Potential. It is where an effluent is projected or calculated to cause an excursion above a water quality standard based on a number of factors including, as a minimum, the four factors listed in 40 CFR 122.44(d)(1)(ii).

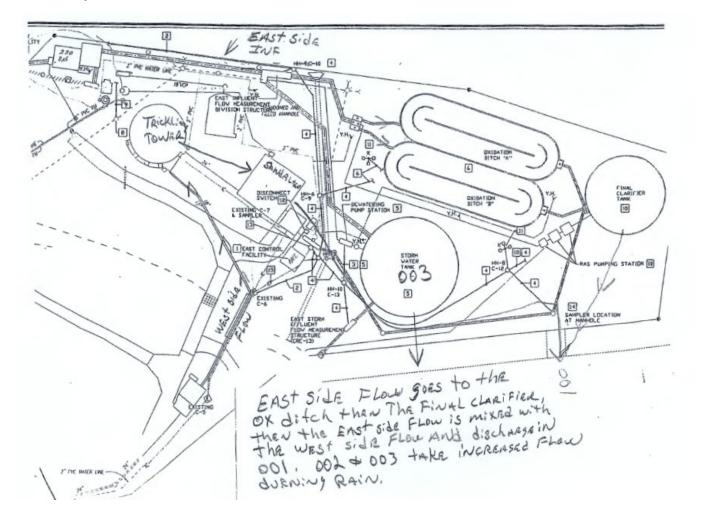
Reasonable Potential Analysis is conducted as per (TSD, EPA/505/2-90-001, Section 3.3.2). A more detailed version including calculations of this RPA is available upon request.

APPENDIX – ALTERNATIVE:



Rolla SE WWTP Fact Sheet Page #21







These Standard Conditions incorporate permit conditions as required by 40 CFR 122.41 or other applicable state statutes or regulations. These minimum conditions apply unless superseded by requirements specified in the permit.

Part I – General Conditions

Section A - Sampling, Monitoring, and Recording

1. Sampling Requirements.

- a. Samples and measurements taken for the purpose of monitoring shall be representative of the monitored activity.
- b. All samples shall be taken at the outfall(s) or Missouri Department of Natural Resources (Department) approved sampling location(s), and unless specified, before the effluent joins or is diluted by any other body of water or substance.

2. Monitoring Requirements.

a.

- Records of monitoring information shall include:
- i. The date, exact place, and time of sampling or measurements;
- ii. The individual(s) who performed the sampling or measurements;
- iii. The date(s) analyses were performed;
- iv. The individual(s) who performed the analyses;
- v. The analytical techniques or methods used; and
- vi. The results of such analyses.
- b. If the permittee monitors any pollutant more frequently than required by the permit at the location specified in the permit using test procedures approved under 40 CFR Part 136, or another method required for an industry-specific waste stream under 40 CFR subchapters N or O, the results of such monitoring shall be included in the calculation and reported to the Department with the discharge monitoring report data (DMR) submitted to the Department pursuant to Section B, paragraph 7.
- 3. **Sample and Monitoring Calculations.** Calculations for all sample and monitoring results which require averaging of measurements shall utilize an arithmetic mean unless otherwise specified in the permit.
- Test Procedures. The analytical and sampling methods used shall conform 4. to the reference methods listed in 10 CSR 20-7.015 unless alternates are approved by the Department. The facility shall use sufficiently sensitive analytical methods for detecting, identifying, and measuring the concentrations of pollutants. The facility shall ensure that the selected methods are able to quantify the presence of pollutants in a given discharge at concentrations that are low enough to determine compliance with Water Quality Standards in 10 CSR 20-7.031 or effluent limitations unless provisions in the permit allow for other alternatives. A method is "sufficiently sensitive" when; 1) the method minimum level is at or below the level of the applicable water quality criterion for the pollutant or, 2) the method minimum level is above the applicable water quality criterion, but the amount of pollutant in a facility's discharge is high enough that the method detects and quantifies the level of pollutant in the discharge, or 3) the method has the lowest minimum level of the analytical methods approved under 10 CSR 20-7.015. These methods are also required for parameters that are listed as monitoring only, as the data collected may be used to determine if limitations need to be established. A permittee is responsible for working with their contractors to ensure that the analysis performed is sufficiently sensitive.
- 5. Record Retention. Except for records of monitoring information required by the permit related to the permittee's sewage sludge use and disposal activities, which shall be retained for a period of at least five (5) years (or longer as required by 40 CFR part 503), the permittee shall retain records of all monitoring information, including all calibration and maintenance records and all original strip chart recordings for continuous monitoring instrumentation, copies of all reports required by the permit, and records of all data used to complete the application for the permit, for a period of at least three (3) years from the date of the sample, measurement, report or application. This period may be extended by request of the Department at any time.

6. Illegal Activities.

- a. The Federal Clean Water Act provides that any person who falsifies, tampers with, or knowingly renders inaccurate any monitoring device or method required to be maintained under the permit shall, upon conviction, be punished by a fine of not more than \$10,000, or by imprisonment for not more than two (2) years, or both. If a conviction of a person is for a violation committed after a first conviction of such person under this paragraph, punishment is a fine of not more than \$20,000 per day of violation, or by imprisonment of not more than (4) years, or both.
- b. The Missouri Clean Water Law provides that any person or who falsifies, tampers with, or knowingly renders inaccurate any monitoring device or method required to be maintained pursuant to sections 644.006 to 644.141 shall, upon conviction, be punished by a fine of not more than \$10,000, or by imprisonment for not more than six (6) months, or by both. Second and successive convictions for violation under this paragraph by any person shall be punished by a fine of not more than \$50,000 per day of violation, or by imprisonment for not more than two (2) years, or both.

Section B - Reporting Requirements

1. Planned Changes.

- The permittee shall give notice to the Department as soon as possible of any planned physical alterations or additions to the permitted facility when:
 - i. The alteration or addition to a permitted facility may meet one of the criteria for determining whether a facility is a new source in 40 CFR 122.29(b); or
 - ii. The alteration or addition could significantly change the nature or increase the quantity of pollutants discharged. This notification applies to pollutants which are subject neither to effluent limitations in the permit, nor to notification requirements under 40 CFR 122.42;
 - iii. The alteration or addition results in a significant change in the permittee's sludge use or disposal practices, and such alteration, addition, or change may justify the application of permit conditions that are different from or absent in the existing permit, including notification of additional use or disposal sites not reported during the permit application process or not reported pursuant to an approved land application plan;
 - iv. Any facility expansions, production increases, or process modifications which will result in a new or substantially different discharge or sludge characteristics must be reported to the Department 60 days before the facility or process modification begins. Notification may be accomplished by application for a new permit. If the discharge does not violate effluent limitations specified in the permit, the facility is to submit a notice to the Department of the changed discharge at least 30 days before such changes. The Department may require a construction permit and/or permit modification as a result of the proposed changes at the facility.

2. Non-compliance Reporting.

a. The permittee shall report any noncompliance which may endanger health or the environment. Relevant information shall be provided orally or via the current electronic method approved by the Department, within 24 hours from the time the permittee becomes aware of the circumstances, and shall be reported to the appropriate Regional Office during normal business hours or the Environmental Emergency Response hotline at 573-634-2436 outside of normal business hours. A written submission shall also be provided within five (5) business days of the time the permittee becomes aware of the circumstances. The written submission shall contain a description of the noncompliance and its cause; the period of noncompliance, including exact dates and times, and if the noncompliance has not been corrected, the anticipated time it is expected to continue; and steps taken or planned to reduce, eliminate, and prevent reoccurrence of the noncompliance.



- b. The following shall be included as information which must be reported within 24 hours under this paragraph.
 - i. Any unanticipated bypass which exceeds any effluent limitation in the permit.
 - ii. Any upset which exceeds any effluent limitation in the permit.
 - Violation of a maximum daily discharge limitation for any of the pollutants listed by the Department in the permit required to be reported within 24 hours.
- c. The Department may waive the written report on a case-by-case basis for reports under paragraph 2. b. of this section if the oral report has been received within 24 hours.
- 3. Anticipated Noncompliance. The permittee shall give advance notice to the Department of any planned changes in the permitted facility or activity which may result in noncompliance with permit requirements. The notice shall be submitted to the Department 60 days prior to such changes or activity.
- 4. Compliance Schedules. Reports of compliance or noncompliance with, or any progress reports on, interim and final requirements contained in any compliance schedule of the permit shall be submitted no later than 14 days following each schedule date. The report shall provide an explanation for the instance of noncompliance and a proposed schedule or anticipated date, for achieving compliance with the compliance schedule requirement.
- 5. **Other Noncompliance.** The permittee shall report all instances of noncompliance not reported under paragraphs 2, 3, and 6 of this section, at the time monitoring reports are submitted. The reports shall contain the information listed in paragraph 2. a. of this section.
- 6. **Other Information**. Where the permittee becomes aware that it failed to submit any relevant facts in a permit application, or submitted incorrect information in a permit application or in any report to the Department, it shall promptly submit such facts or information.

7. Discharge Monitoring Reports.

- a. Monitoring results shall be reported at the intervals specified in the permit.
- b. Monitoring results must be reported to the Department via the current method approved by the Department, unless the permittee has been granted a waiver from using the method. If the permittee has been granted a waiver, the permittee must use forms provided by the Department.
- c. Monitoring results shall be reported to the Department no later than the 28^{th} day of the month following the end of the reporting period.

Section C - Bypass/Upset Requirements

1. Definitions.

- a. *Bypass*: the intentional diversion of waste streams from any portion of a treatment facility, except in the case of blending.
- b. Severe Property Damage: substantial physical damage to property, damage to the treatment facilities which causes them to become inoperable, or substantial and permanent loss of natural resources which can reasonably be expected to occur in the absence of a bypass. Severe property damage does not mean economic loss caused by delays in production.
- c. *Upset:* an exceptional incident in which there is unintentional and temporary noncompliance with technology based permit effluent limitations because of factors beyond the reasonable control of the permittee. An upset does not include noncompliance to the extent caused by operational error, improperly designed treatment facilities, inadequate treatment facilities, lack of preventive maintenance, or careless or improper operation.

2. Bypass Requirements.

a. Bypass not exceeding limitations. The permittee may allow any bypass to occur which does not cause effluent limitations to be exceeded, but only if it also is for essential maintenance to assure efficient operation. These bypasses are not subject to the provisions of paragraphs 2. b. and 2. c. of this section.

- b. Notice.
 - i. Anticipated bypass. If the permittee knows in advance of the need for a bypass, it shall submit prior notice, if possible at least 10 days before the date of the bypass.
 - ii. Unanticipated bypass. The permittee shall submit notice of an unanticipated bypass as required in Section B – Reporting Requirements, paragraph 5 (24-hour notice).
- c. Prohibition of bypass.
 - i. Bypass is prohibited, and the Department may take enforcement action against a permittee for bypass, unless:
 - 1. Bypass was unavoidable to prevent loss of life, personal injury, or severe property damage;
 - 2. There were no feasible alternatives to the bypass, such as the use of auxiliary treatment facilities, retention of untreated wastes, or maintenance during normal periods of equipment downtime. This condition is not satisfied if adequate back-up equipment should have been installed in the exercise of reasonable engineering judgment to prevent a bypass which occurred during normal periods of equipment downtime or preventive maintenance; and
 - 3. The permittee submitted notices as required under paragraph 2. b. of this section.
 - ii. The Department may approve an anticipated bypass, after considering its adverse effects, if the Department determines that it will meet the three (3) conditions listed above in paragraph 2. c. i. of this section.

3. Upset Requirements.

- a. Effect of an upset. An upset constitutes an affirmative defense to an action brought for noncompliance with such technology based permit effluent limitations if the requirements of paragraph 3. b. of this section are met. No determination made during administrative review of claims that noncompliance was caused by upset, and before an action for noncompliance, is final administrative action subject to judicial review.
- b. Conditions necessary for a demonstration of upset. A permittee who wishes to establish the affirmative defense of upset shall demonstrate, through properly signed, contemporaneous operating logs, or other relevant evidence that:
 - i. An upset occurred and that the permittee can identify the cause(s) of the upset;
 - ii. The permitted facility was at the time being properly operated; and
 - iii. The permittee submitted notice of the upset as required in Section B

 Reporting Requirements, paragraph 2. b. ii. (24-hour notice).
 iv. The permittee complied with any remedial measures required under
 - iv. The permittee complied with any remedial measures required under Section D – Administrative Requirements, paragraph 4.
- c. Burden of proof. In any enforcement proceeding, the permittee seeking to establish the occurrence of an upset has the burden of proof.

Section D - Administrative Requirements

- 1. **Duty to Comply.** The permittee must comply with all conditions of this permit. Any permit noncompliance constitutes a violation of the Missouri Clean Water Law and Federal Clean Water Act and is grounds for enforcement action; for permit termination, revocation and reissuance, or modification; or denial of a permit renewal application.
 - a. The permittee shall comply with effluent standards or prohibitions established under section 307(a) of the Federal Clean Water Act for toxic pollutants and with standards for sewage sludge use or disposal established under section 405(d) of the CWA within the time provided in the regulations that establish these standards or prohibitions or standards for sewage sludge use or disposal, even if the permit has not yet been modified to incorporate the requirement.
 - b. The Federal Clean Water Act provides that any person who violates section 301, 302, 306, 307, 308, 318 or 405 of the Act, or any permit condition or limitation implementing any such sections in a permit issued under section 402, or any requirement imposed in a pretreatment program approved under sections 402(a)(3) or 402(b)(8) of the Act, is subject to a civil penalty not to exceed \$25,000 per day for each violation. The Federal Clean Water Act provides that any person who negligently violates sections 301, 302, 306, 307, 308, 318, or 405 of the Act, or any condition or limitation implementing any of such sections in a permit issued under section 402 of the Act, or any requirement



imposed in a pretreatment program approved under section 402(a)(3) or 402(b)(8) of the Act, is subject to criminal penalties of \$2,500 to \$25,000 per day of violation, or imprisonment of not more than one (1) year, or both. In the case of a second or subsequent conviction for a negligent violation, a person shall be subject to criminal penalties of not more than \$50,000 per day of violation, or by imprisonment of not more than two (2) years, or both. Any person who knowingly violates such sections, or such conditions or limitations is subject to criminal penalties of \$5,000 to \$50,000 per day of violation, or imprisonment for not more than three (3) years, or both. In the case of a second or subsequent conviction for a knowing violation, a person shall be subject to criminal penalties of not more than \$100,000 per day of violation, or imprisonment of not more than six (6) years, or both. Any person who knowingly violates section 301, 302, 303, 306, 307, 308, 318 or 405 of the Act, or any permit condition or limitation implementing any of such sections in a permit issued under section 402 of the Act, and who knows at that time that he thereby places another person in imminent danger of death or serious bodily injury, shall, upon conviction, be subject to a fine of not more than \$250,000 or imprisonment of not more than 15 years, or both. In the case of a second or subsequent conviction for a knowing endangerment violation, a person shall be subject to a fine of not more than \$500,000 or by imprisonment of not more than 30 years, or both. An organization, as defined in section 309(c)(3)(B)(iii) of the CWA, shall, upon conviction of violating the imminent danger provision, be subject to a fine of not more than \$1,000,000 and can be fined up to \$2,000,000 for second or subsequent convictions.

- c. Any person may be assessed an administrative penalty by the EPA Director for violating section 301, 302, 306, 307, 308, 318 or 405 of this Act, or any permit condition or limitation implementing any of such sections in a permit issued under section 402 of this Act. Administrative penalties for Class I violations are not to exceed \$10,000 per violation, with the maximum amount of any Class I penalty assessed not to exceed \$25,000. Penalties for Class II violations are not to exceed \$10,000 per day for each day during which the violation continues, with the maximum amount of any Class II penalty not to exceed \$125,000.
- It is unlawful for any person to cause or permit any discharge of water d. contaminants from any water contaminant or point source located in Missouri in violation of sections 644.006 to 644.141 of the Missouri Clean Water Law, or any standard, rule or regulation promulgated by the commission. In the event the commission or the director determines that any provision of sections 644.006 to 644.141 of the Missouri Clean Water Law or standard, rules, limitations or regulations promulgated pursuant thereto, or permits issued by, or any final abatement order, other order, or determination made by the commission or the director, or any filing requirement pursuant to sections 644.006 to 644.141 of the Missouri Clean Water Law or any other provision which this state is required to enforce pursuant to any federal water pollution control act, is being, was, or is in imminent danger of being violated, the commission or director may cause to have instituted a civil action in any court of competent jurisdiction for the injunctive relief to prevent any such violation or further violation or for the assessment of a penalty not to exceed \$10,000 per day for each day, or part thereof, the violation occurred and continues to occur, or both, as the court deems proper. Any person who willfully or negligently commits any violation in this paragraph shall, upon conviction, be punished by a fine of not less than \$2,500 nor more than \$25,000 per day of violation, or by imprisonment for not more than one year, or both. Second and successive convictions for violation of the same provision of this paragraph by any person shall be punished by a fine of not more than \$50,000 per day of violation, or by imprisonment for not more than two (2) years, or both.

2. Duty to Reapply.

- a. If the permittee wishes to continue an activity regulated by this permit after the expiration date of this permit, the permittee must apply for and obtain a new permit.
- b. A permittee with a currently effective site-specific permit shall submit an application for renewal at least 180 days before the expiration date of the existing permit, unless permission for a later date has been granted by the Department. (The Department shall not grant permission

for applications to be submitted later than the expiration date of the existing permit.)

- c. A permittees with currently effective general permit shall submit an application for renewal at least 30 days before the existing permit expires, unless the permittee has been notified by the Department that an earlier application must be made. The Department may grant permission for a later submission date. (The Department shall not grant permission for applications to be submitted later than the expiration date of the existing permit.)
- 3. **Need to Halt or Reduce Activity Not a Defense.** It shall not be a defense for a permittee in an enforcement action that it would have been necessary to halt or reduce the permitted activity in order to maintain compliance with the conditions of this permit.
- 4. **Duty to Mitigate.** The permittee shall take all reasonable steps to minimize or prevent any discharge or sludge use or disposal in violation of this permit which has a reasonable likelihood of adversely affecting human health or the environment.
- 5. Proper Operation and Maintenance. The permittee shall at all times properly operate and maintain all facilities and systems of treatment and control (and related appurtenances) which are installed or used by the permittee to achieve compliance with the conditions of this permit. Proper operation and maintenance also includes adequate laboratory controls and appropriate quality assurance procedures. This provision requires the operation of back-up or auxiliary facilities or similar systems which are installed by a permittee only when the operation is necessary to achieve compliance with the conditions of the permit.

6. Permit Actions.

- a. Subject to compliance with statutory requirements of the Law and Regulations and applicable Court Order, this permit may be modified, suspended, or revoked in whole or in part during its term for cause including, but not limited to, the following:
 - i. Violations of any terms or conditions of this permit or the law;ii. Having obtained this permit by misrepresentation or failure to
 - disclose fully any relevant facts; iii. A change in any circumstances or conditions that requires either a
 - temporary or permanent reduction or elimination of the authorized discharge; or
 - iv. Any reason set forth in the Law or Regulations.
- b. The filing of a request by the permittee for a permit modification, revocation and reissuance, or termination, or a notification of planned changes or anticipated noncompliance does not stay any permit condition.

7. Permit Transfer.

- a. Subject to 10 CSR 20-6.010, an operating permit may be transferred upon submission to the Department of an application to transfer signed by the existing owner and the new owner, unless prohibited by the terms of the permit. Until such time the permit is officially transferred, the original permittee remains responsible for complying with the terms and conditions of the existing permit.
- b. The Department may require modification or revocation and reissuance of the permit to change the name of the permittee and incorporate such other requirements as may be necessary under the Missouri Clean Water Law or the Federal Clean Water Act.
- c. The Department, within 30 days of receipt of the application, shall notify the new permittee of its intent to revoke or reissue or transfer the permit.
- 8. **Toxic Pollutants.** The permittee shall comply with effluent standards or prohibitions established under section 307(a) of the Federal Clean Water Act for toxic pollutants and with standards for sewage sludge use or disposal established under section 405(d) of the Federal Clean Water Act within the time provided in the regulations that establish these standards or prohibitions or standards for sewage sludge use or disposal, even if the permit has not yet been modified to incorporate the requirement.
- 9. **Property Rights.** This permit does not convey any property rights of any sort, or any exclusive privilege.



- 10. **Duty to Provide Information.** The permittee shall furnish to the Department, within a reasonable time, any information which the Department may request to determine whether cause exists for modifying, revoking and reissuing, or terminating this permit or to determine compliance with this permit. The permittee shall also furnish to the Department upon request, copies of records required to be kept by this permit.
- 11. **Inspection and Entry.** The permittee shall allow the Department, or an authorized representative (including an authorized contractor acting as a representative of the Department), upon presentation of credentials and other documents as may be required by law, to:
 - Enter upon the permittee's premises where a regulated facility or activity is located or conducted, or where records must be kept under the conditions of the permit;
 - b. Have access to and copy, at reasonable times, any records that must be kept under the conditions of this permit;
 - c. Inspect at reasonable times any facilities, equipment (including monitoring and control equipment), practices, or operations regulated or required under this permit; and
 - d. Sample or monitor at reasonable times, for the purposes of assuring permit compliance or as otherwise authorized by the Federal Clean Water Act or Missouri Clean Water Law, any substances or parameters at any location.

12. Closure of Treatment Facilities.

- Persons who cease operation or plan to cease operation of waste, wastewater, and sludge handling and treatment facilities shall close the facilities in accordance with a closure plan approved by the Department.
- b. Operating Permits under 10 CSR 20-6.010 or under 10 CSR 20-6.015 are required until all waste, wastewater, and sludges have been disposed of in accordance with the closure plan approved by the Department and any disturbed areas have been properly stabilized. Disturbed areas will be considered stabilized when perennial vegetation, pavement, or structures using permanent materials cover all areas that have been disturbed. Vegetative cover, if used, shall be at least 70% plant density over 100% of the disturbed area.

13. Signatory Requirement.

- a. All permit applications, reports required by the permit, or information requested by the Department shall be signed and certified. (See 40 CFR 122.22 and 10 CSR 20-6.010)
- b. The Federal Clean Water Act provides that any person who knowingly makes any false statement, representation, or certification in any record or other document submitted or required to be maintained under this permit, including monitoring reports or reports of compliance or noncompliance shall, upon conviction, be punished by a fine of not more than \$10,000 per violation, or by imprisonment for not more than six (6) months per violation, or by both.
- c. The Missouri Clean Water Law provides that any person who knowingly makes any false statement, representation or certification in any application, record, report, plan, or other document filed or required to be maintained pursuant to sections 644.006 to 644.141 shall, upon conviction, be punished by a fine of not more than ten thousand dollars, or by imprisonment for not more than six months, or by both.
- 14. **Severability.** The provisions of the permit are severable, and if any provision of the permit, or the application of any provision of the permit to any circumstance, is held invalid, the application of such provision to other circumstances, and the remainder of the permit, shall not be affected thereby.



PART II - SPECIAL CONDITIONS – PUBLICLY OWNED TREATMENT WORKS SECTION A – INDUSTRIAL USERS

1. Definitions

Definitions as set forth in the Missouri Clean Water Laws and approved by the Missouri Clean Water Commission shall apply to terms used herein.

Significant Industrial User (SIU). Except as provided in the *General Pretreatment Regulation* 10 CSR 20-6.100, the term Significant Industrial User means:

- 1. All Industrial Users subject to Categorical Pretreatment Standards; and
- 2. Any other Industrial User that: discharges an average of 25,000 gallons per day or more of process wastewater to the Publicly-Owned Treatment Works (POTW) (excluding sanitary, noncontact cooling and boiler blowdown wastewater); contributes a process wastestream which makes up 5 percent or more of the average dry weather hydraulic or organic capacity of the POTW treatment plant; or is designated as such by the Control Authority on the basis that the Industrial User has a reasonable potential for adversely affecting the POTW's or for violating any Pretreatment Standard or requirement.

Clean Water Act (CWA) is the the federal Clean Water Act of 1972, 33 U.S.C. § 1251 et seq. (2002).

2. Identification of Industrial Discharges

Pursuant to 40 CFR 122.44(j)(1), all POTWs shall identify, in terms of character and volume of pollutants, any Significant Industrial Users discharging to the POTW subject to Pretreatment Standards under section 307(b) of the CWA and 40 CFR 403.

3. Application Information

Applications for renewal or modification of this permit must contain the information about industrial discharges to the POTW pursuant to 40 CFR 122.21(j)(6)

4. Notice to the Department

Pursuant to 40 CFR 122.42(b), all POTWs must provide adequate notice of the following:

- Any new introduction of pollutants into the POTW from an indirect discharger which would be subject to section 301 or 306 of CWA if it were directly discharging these pollutants; and
- 2. Any substantial change into the volume or character of pollutants being introduced into that POTW by a source introducing pollutants into the POTW at the time of issuance of the permit.
- 3. For purposes of this paragraph, adequate notice shall include information on:
 - i. the quality and quantity of effluent introduced into the POTW, and
 - ii. any anticipated impact of the change on the quantity or quality of effluent to be discharged from the POTW.

For POTWs without an approved pretreatment program, the notice of industrial discharges which was not included in the permit application shall be made as soon as practicable. For POTWs with an approved pretreatment program, notice is to be included in the annual pretreatment report required in the special conditions of this permit. Notice may be sent to:

> Missouri Department of Natural Resources Water Protection Program Attn: Pretreatment Coordinator P.O. Box 176 Jefferson City, MO 65102

PART III – SLUDGE AND BIOSOLIDS FROM DOMESTIC AND INDUSTRIAL WASTEWATER TREATMENT FACILITIES

SECTION A – GENERAL REQUIREMENTS

- This permit pertains to sludge requirements under the Missouri Clean Water Law and regulation for domestic
 wastewater and industrial process wastewater. This permit also incorporates applicable federal sludge disposal
 requirements under 40 CFR 503 for domestic wastewater. The Environmental Protection Agency (EPA) has principal
 authority for permitting and enforcement of the federal sludge regulations under 40 CFR 503 for domestic wastewater.
 EPA has reviewed and accepted these standard sludge conditions. EPA may choose to issue a separate sludge
 addendum to this permit or a separate federal sludge permit at their discretion to further address the federal
 requirements.
- These PART III Standard Conditions apply only to sludge and biosolids generated at domestic wastewater treatment facilities, including public owned treatment works (POTW), privately owned facilities and sludge or biosolids generated at industrial facilities.
- 3. Sludge and Biosolids Use and Disposal Practices:
 - a. The permittee is authorized to operate the sludge and biosolids treatment, storage, use, and disposal facilities listed in the facility description of this permit.
 - b. The permittee shall not exceed the design sludge volume listed in the facility description and shall not use sludge disposal methods that are not listed in the facility description, without prior approval of the permitting authority.
 - c. The permittee is authorized to operate the storage, treatment or generating sites listed in the Facility Description section of this permit.
- 4. Sludge Received from other Facilities:
 - a. Permittees may accept domestic wastewater sludge from other facilities including septic tank pumpings from residential sources as long as the design sludge volume is not exceeded and the treatment facility performance is not impaired.
 - b. The permittee shall obtain a signed statement from the sludge generator or hauler that certifies the type and source of the sludge
- 5. These permit requirements do not supersede nor remove liability for compliance with county and other local ordinances.
- 6. These permit requirements do not supersede nor remove liability for compliance with other environmental regulations such as odor emissions under the Missouri Air Pollution Control Law and regulations.
- This permit may (after due process) be modified, or alternatively revoked and reissued, to comply with any applicable sludge disposal standard or limitation issued or approved under Section 405(d) of the Clean Water Actor under Chapter 644 RSMo.
- 8. In addition to STANDARD CONDITIONS, the Department may include sludge limitations in the special conditions portion or other sections of a site specific permit.
- 9. Alternate Limits in the Site Specific Permit.
 - Where deemed appropriate, the Department may require an individual site specific permit in order to authorize alternate limitations:
 - a. A site specific permit must be obtained for each operating location, including application sites.
 - b. To request a site specific permit, an individual permit application, permit fee, and supporting documents shall be submitted for each operating location. This shall include a detailed sludge/biosolids management plan or engineering report.
- 10. Exceptions to these Standard Conditions may be authorized on a case-by-case basis by the Department, as follows:
 - a. The Department will prepare a permit modification and follow permit notice provisions as applicable under 10 CSR 20-6.020, 40 CFR 124.10, and 40 CFR 501.15(a)(2)(ix)(E). This includes notification of the owner of the property located adjacent to each land application site, where appropriate.
 - b. Exceptions cannot be granted where prohibited by the federal sludge regulations under 40 CFR 503.

SECTION B – DEFINITIONS

- 1. Best Management Practices include agronomic loading rates, soil conservation practices and other site restrictions.
- 2. Biosolids means organic fertilizer or soil amendment produced by the treatment of domestic wastewater sludge.
- 3. Biosolids land application facility is a facility where biosolids are spread onto the land at agronomic rates for production of food or fiber. The facility includes any structures necessary to store the biosolids until soil, weather, and crop conditions are favorable for land application.
- 4. Class A biosolids means a material that has met the Class A pathogen reduction requirements or equivalent treatment by a Process to Further Reduce Pathogens (PFRP) in accordance with 40 CFR 503.
- 5. Class B biosolids means a material that has met the Class B pathogen reduction requirements or equivalent treatment by a Process to Significantly Reduce Pathogens (PFRP) in accordance with 40 CFR 503.
- 6. Domestic wastewater means wastewater originating from the sanitary conveniences of residences, commercial buildings, factories and institutions; or co-mingled sanitary and industrial wastewater processed by a (POTW) or a privately owned facility.
- 7. Industrial wastewater means any wastewater, also known as process water, not defined as domestic wastewater. Per 40 CFR Part 122, process water means any water which, during manufacturing or processing, comes into direct contact with or results from the production or use of any raw material, intermediate product, finished product, byproduct, or waste product.
- 8. Mechanical treatment plants are wastewater treatment facilities that use mechanical devices to treat wastewater, including septic tanks, sand filters, extended aeration, activated sludge, contact stabilization, trickling filters, rotating biological discs, and other similar facilities. It does not include wastewater treatment lagoons and constructed wetlands for wastewater treatment.
- 9. Operating location as defined in 10 CSR 20-2.010 is all contiguous lands owned, operated or controlled by one (1) person or by two (2) or more persons jointly or as tenants in common.
- 10. Plant Available Nitrogen (PAN) is the nitrogen that will be available to plants during the growing seasons after biosolids application.
- 11. Public contact site is land with a high potential for contact by the public. This includes, but is not limited to, public parks, ball fields, cemeteries, plant nurseries, turf farms, and golf courses.
- 12. Sludge is the solid, semisolid, or liquid residue removed during the treatment of wastewater. Sludge includes septage removed from septic tanks or equivalent facilities. Sludge does not include carbon coal byproducts (CCBs)
- 13. Sludge lagoon is part of a mechanical wastewater treatment facility. A sludge lagoon is an earthen basin that receives sludge that has been removed from a wastewater treatment facility. It does not include a wastewater treatment lagoon or sludge treatment units that are not a part of a mechanical wastewater treatment facility.
- 14. Septage is the material pumped from residential septic tanks and similar treatment works (with a design population of less than 150 people). The standard for biosolids from septage is different from other sludges.

SECTION C – MECHANICAL WASTEWATER TREATMENT FACILITIES

- 1. Sludge shall be routinely removed from wastewater treatment facilities and handled according to the permit facility description and sludge conditions of this permit.
- 2. The permittee shall operate the facility so that there is no sludge discharged to waters of the state.
- Mechanical treatment plants shall have separate sludge storage compartments in accordance with 10 CSR 20, Chapter 8. Failure to remove sludge from these storage compartments on the required design schedule is a violation of this permit.

SECTION D - SLUDGE DISPOSED AT OTHER TREATMENT FACILITY OR CONTRACT HAULER

- 1. This section applies to permittees that haul sludge to another treatment facility for disposal or use contract haulers to remove and dispose of sludge.
- 2. Permittees that use contract haulers are responsible for compliance with all the terms of this permit including final disposal, unless the hauler has a separate permit for sludge or biosolids disposal issued by the Department; or the hauler transports the sludge to another permitted treatment facility.
- 3. Haulers who land apply septage must obtain a state permit.
- 4. Testing of sludge, other than total solids content, is not required if sludge is hauled to a municipal wastewater treatment facility or other permitted wastewater treatment facility, unless it is required by the accepting facility.

SECTION E - INCINERATION OF SLUDGE

- 1. Sludge incineration facilities shall comply with the requirements of 40 CFR 503 Subpart E; air pollution control regulations under 10 CSR 10; and solid waste management regulations under 10 CSR 80.
- 2. Permittee may be authorized under the facility description of this permit to store incineration ash in lagoons or ash ponds. This permit does not authorize the disposal of incineration ash. Incineration ash shall be disposed in accordance with 10 CSR 80; or if the ash is determined to be hazardous with 10 CSR 25.
- 3. In addition to normal sludge monitoring, incineration facilities shall report the following as part of the annual report, quantity of sludge incinerated, quantity of ash generated, quantity of ash stored, and ash used or disposal method, quantity, and location. Permittee shall also provide the name of the disposal facility and the applicable permit number.

SECTION F - SURFACE DISPOSAL SITES AND SLUDGE LAGOONS

- 1. Surface disposal sites of domestic facilities shall comply with the requirements in 40 CFR 503 Subpart C; air pollution control regulations under 10 CSR 10; and solid waste management regulations under 10 CSR 80.
- 2. Sludge storage lagoons are temporary facilities and are not required to obtain a permit as a solid waste management facility under 10 CSR 80. In order to maintain sludge storage lagoons as storage facilities, accumulated sludge must be removed routinely, but not less than once every two years unless an alternate schedule is approved in the permit. The amount of sludge removed will be dependent on sludge generation and accumulation in the facility. Enough sludge must be removed to maintain adequate storage capacity in the facility.
 - a. In order to avoid damage to the lagoon seal during cleaning, the permittee may leave a layer of sludge on the bottom of the lagoon, upon prior approval of the Department; or
 - b. Permittee shall close the lagoon in accordance with Section H.

SECTION G - LAND APPLICATION

- 1. The permittee shall not land apply sludge or biosolids unless land application is authorized in the facility description or the special conditions of the issued NPDES permit.
- 2. Land application sites within a 20 miles radius of the wastewater treatment facility are authorized under this permit when biosolids are applied for beneficial use in accordance with these standard conditions unless otherwise specified in a site specific permit. If the permittee's land application site is greater than a 20 mile radius of the wastewater treatment facility, approval must be granted from the Department.
- 3. Land application shall not adversely affect a threatened or endangered species or its designated critical habitat.
- 4. Biosolids shall not be applied unless authorized in this permit or exempted under 10 CSR 20, Chapter 6.
 - a. This permit does not authorize the land application of domestic sludge except for when sludge meets the definition of biosolids.
 - b. This permit authorizes "Class A or B" biosolids derived from domestic wastewater and/or process water sludge to be land applied onto grass land, crop land, timber or other similar agricultural or silviculture lands at rates suitable for beneficial use as organic fertilizer and soil conditioner.
- 5. Public Contact Sites:

Permittees who wish to apply Class A biosolids to public contact sites must obtain approval from the Department after two years of proper operation with acceptable testing documentation that shows the biosolids meet Class A criteria. A shorter length of testing will be allowed with prior approval from the Department. Authorization for land applications must be provided in the special conditions section of this permit or in a separate site specific permit.

- a. After Class B biosolids have been land applied, public access must be restricted for 12 months.
- b. Class B biosolids are only land applied to root crops, home gardens or vegetable crops whose edible parts will not be for human consumption.
- 6. Agricultural and Silvicultural Sites:

Septage - Based on Water Quality guide 422 (WQ422) published by the University of Missouri

- a. Haulers that land apply septage must obtain a state permit
- b. Do not apply more than 30,000 gallons of septage per acre per year.
- c. Septage tanks are designed to retain sludge for one to three years which will allow for a larger reduction in pathogens and vectors, as compared to other mechanical type treatment facilities.
- d. To meet Class B sludge requirements, maintain septage at 12 pH for at least thirty (30) minutes before land application. 50 pounds of hydrated lime shall be added to each 1,000 gallons of septage in order to meet pathogen and vector stabilization for septage biosolids applied to crops, pastures or timberland.
- e. Lime is to be added to the pump truck and not directly to the septic tanks, as lime would harm the beneficial bacteria of the septic tank.

Biosolids - Based on Water Quality guide 423, 424, and 425 (WQ423, WQ424, WQ425) published by the University of Missouri;

- a. Biosolids shall be monitored to determine the quality for regulated pollutants
- b. The number of samples taken is directly related to the amount of sludge produced by the facility (See Section I of these Standard Conditions). Report as dry weight unless otherwise specified in the site specific permit. Samples should be taken only during land application periods. When necessary, it is permissible to mix biosolids with lower concentrations of biosolids as well as other suitable Department approved material to reach the maximum concentration of pollutants allowed.
- c. Table 1 gives the maximum concentration allowable to protect water quality standards

| TABLE 1 | |
|-------------|------------------------------------|
| Biosolids c | eiling concentration ¹ |
| Pollutant | Milligrams per kilogram dry weight |
| Arsenic | 75 |
| Cadmium | 85 |
| Copper | 4,300 |
| Lead | 840 |
| Mercury | 57 |
| Molybdenum | 75 |
| Nickel | 420 |
| Selenium | 100 |
| Zinc | 7,500 |

¹ Land application is not allowed if the sludge concentration exceeds the maximum limits for any of these pollutants

d. The low metal concentration biosolids has reduced requirements because of its higher quality and can safely be applied for 100 years or longer at typical agronomic loading rates. (See Table 2)

| TABLE 2 | |
|--------------|------------------------------------|
| Biosolids Lo | w Metal Concentration ¹ |
| Pollutant | Milligrams per kilogram dry weight |
| Arsenic | 41 |
| Cadmium | 39 |
| Copper | 1,500 |
| Lead | 300 |
| Mercury | 17 |
| Nickel | 420 |
| Selenium | 36 |
| Zinc | 2,800 |

You may apply low metal biosolids without tracking cumulative metal limits, provided the cumulative application of biosolids does not exceed 500 dry tons per acre.

e. Each pollutant in Table 3 has an annual and a total cumulative loading limit, based on the allowable pounds per acre for various soil categories.

| TABLE 3 | | | | | | | | |
|-----------|--------|--------------------|--------|--------------------|--------|--------------------|--|--|
| D 11 4 4 | CEC | CEC 15+ | | CEC 5 to 15 | | CEC 0 to 5 | | |
| Pollutant | Annual | Total ¹ | Annual | Total ¹ | Annual | Total ¹ | | |
| Arsenic | 1.8 | 36.0 | 1.8 | 36.0 | 1.8 | 36.0 | | |
| Cadmium | 1.7 | 35.0 | 0.9 | 9.0 | 0.4 | 4.5 | | |
| Copper | 66.0 | 1,335.0 | 25.0 | 250.0 | 12.0 | 125.0 | | |
| Lead | 13.0 | 267.0 | 13.0 | 267.0 | 13.0 | 133.0 | | |
| Mercury | 0.7 | 15.0 | 0.7 | 15.0 | 0.7 | 15.0 | | |
| Nickel | 19.0 | 347.0 | 19.0 | 250.0 | 12.0 | 125.0 | | |
| Selenium | 4.5 | 89.0 | 4.5 | 44.0 | 1.6 | 16.0 | | |
| Zinc | 124.0 | 2,492.0 | 50.0 | 500.0 | 25.0 | 250.0 | | |

¹ Total cumulative loading limits for soils with equal or greater than 6.0 pH (salt based test) or 6.5 pH (water based test)

4

| TABLE 4 - Guidelines | for land application of other trace substances ¹ | |
|----------------------|---|--|
| | | |

| Cumulat | ive Loading |
|-----------|------------------------------|
| Pollutant | Pounds per acre |
| Aluminum | $4,000^2$ |
| Beryllium | 100 |
| Cobalt | 50 |
| Fluoride | 800 |
| Manganese | 500 |
| Silver | 200 |
| Tin | 1,000 |
| Dioxin | $(10 \text{ ppt in soil})^3$ |
| Other | 4 |

¹ Design of land treatment systems for Industrial Waste, 1979. Michael Ray Overcash, North Carolina State University and Land Treatment of Municipal Wastewater, EPA 1981.)

- ² This applies for a soil with a pH between 6.0 and 7.0 (salt based test) or a pH between 6.5 to 7.5 (water based test). Case-by-case review is required for higher pH soils.
- ³ Total Dioxin Toxicity Equivalents (TEQ) in soils, based on a risk assessment under 40 CFR 744, May 1998.
- ⁴ Case by case review. Concentrations in sludge should not exceed the 95th percentile of the National Sewage Sludge Survey, EPA, January 2009.

Best Management Practices - Based on Water Quality guide 426 (WQ426) published by the University of Missouri

- a. Use best management practices when applying biosolids.
- b. Biosolids cannot discharge from the land application site
- c. Biosolid application is subject to the Missouri Department of Agriculture State Milk Board concerning grazing restrictions of lactating dairy cattle.
- d. Biosolid application must be in accordance with section 4 of the Endangered Species Act.
- e. Do not apply more than the agronomic rate of nitrogen needed.
- f. The applicator must document the Plant Available Nitrogen (PAN) loadings, available nitrogen in the soil, and crop removal when either of the following occurs: 1) When biosolids are greater than 50,000 mg/kg TN; or 2) When biosolids are land applied at an application rate greater than two dry tons per acre per year.
 - i. PAN can be determined as follows and is in accordance with WQ426
 - (Nitrate + nitrite nitrogen) + (organic nitrogen x 0.2) + (ammonia nitrogen x volatilization factor¹). ¹Volatilization factor is 0.7 for surface application and 1 for subsurface application.
- g. Buffer zones are as follows:
 - i. 300 feet of a water supply well, sinkhole, lake, pond, water supply reservoir or water supply intake in a stream;
 - 300 feet of a losing stream, no discharge stream, stream stretches designated for whole body contact recreation, wild and scenic rivers, Ozark National Scenic Riverways or outstanding state resource waters as listed in the Water Quality Standards, 10 CSR 20-7.031;
 - iii. 150 feet if dwellings;
 - iv. 100 feet of wetlands or permanent flowing streams;
 - v. 50 feet of a property line or other waters of the state, including intermittent flowing streams.
- h. Slope limitation for application sites are as follows;
 - i. A slope 0 to 6 percent has no rate limitation
 - ii. Applied to a slope 7 to 12 percent, the applicator may apply biosolids when soil conservation practices are used to meet the minimum erosion levels
 - Slopes > 12 percent, apply biosolids only when grass is vegetated and maintained with at least 80 percent ground cover at a rate of two dry tons per acre per year or less.
- i. No biosolids may be land applied in an area that it is reasonably certain that pollutants will be transported into waters of the state.
- j. Do not apply biosolids to sites with soil that is snow covered, frozen or saturated with liquid without prior approval by the Department.
- k. Biosolids / sludge applicators must keep detailed records up to five years.

SECTION H - CLOSURE REQUIREMENTS

- 1. This section applies to all wastewater facilities (mechanical, industrial, and lagoons) and sludge or biosolids storage and treatment facilities and incineration ash ponds. It does not apply to land application sites.
- 2. Permittees of a domestic wastewater facility who plan to cease operation must obtain Department approval of a closure plan which addresses proper removal and disposal of all residues, including sludge, biosolids. Mechanical plants, sludge lagoons, ash ponds and other storage structures must obtain approval of a closure plan from the Department. Permittee must maintain this permit until the facility is closed in accordance with the approved closure plan per 10 CSR 20 6.010 and 10 CSR 20 6.015.
- 3. Residuals that are left in place during closure of a lagoon or earthen structure or ash pond shall not exceed the agricultural loading rates as follows:
 - a. Residuals shall meet the monitoring and land application limits for agricultural rates as referenced in Section H of these standard conditions.
 - b. If a wastewater treatment lagoon has been in operation for 15 years or more without sludge removal, the sludge in the lagoon qualifies as a Class B biosolids with respect to pathogens due to anaerobic digestion, and testing for fecal coliform is not required. For other lagoons, testing for fecal coliform is required to show compliance with Class B biosolids limitations. In order to reach Class B biosolids requirements, fecal coliform must be less than 2,000,000 colony forming units or 2,000,000 most probable number. All fecal samples must be presented as geometric mean per gram.
 - c. The allowable nitrogen loading that may be left in the lagoon shall be based on the plant available nitrogen (PAN) loading. For a grass cover crop, the allowable PAN is 300 pounds/acre.
 - i. PAN can be determined as follows:
 - (Nitrate + nitrite nitrogen) + (organic nitrogen x 0.2) + (ammonia nitrogen x volatilization factor¹). ¹Volatilization factor is 0.7 for surface application and 1 for subsurface application.
- 4. When closing a domestic wastewater treatment lagoon with a design treatment capacity equal or less than 150 persons, the residuals are considered "septage" under the similar treatment works definition. See Section B of these standard conditions. Under the septage category, residuals may be left in place as follows:
 - a. Testing for metals or fecal coliform is not required
 - b. If the wastewater treatment lagoon has been in use for less than 15 years, mix lime with the sludge at a rate of 50 pounds of hydrated lime per 1000 gallons (134 cubic feet) of sludge.
 - c. The amount of sludge that may be left in the lagoon shall be based on the plant available nitrogen (PAN) loading. 100 dry tons/acre of sludge may be left in the basin without testing for nitrogen. If 100 dry tons/acre or more will be left in the lagoon, test for nitrogen and determine the PAN using the calculation above. Allowable PAN loading is 300 pounds/acre.
- 5. Residuals left within the domestic lagoon shall be mixed with soil on at least a 1 to 1 ratio, the lagoon berm shall be demolished, and the site shall be graded and contain ≥70% vegetative density over 100% of the site so as to avoid ponding of storm water and provide adequate surface water drainage without creating erosion.
- 6. Lagoons and/or earthen structure and/or ash pond closure activities shall obtain a storm water permit for land disturbance activities that equal or exceed one acre in accordance with 10 CSR 20-6.200
- When closing a mechanical wastewater and/or industrial process wastewater plant; all sludge must be cleaned out and disposed of in accordance with the Department approved closure plan before the permit for the facility can be terminated.
 - a. Land must be stabilized which includes any grading, alternate use or fate upon approval by the Department, remediation, or other work that exposes sediment to stormwater per 10 CSR 20-6.200. The site shall be graded and contain ≥70% vegetative density over 100% of the site, so as to avoid ponding of storm water and provide adequate surface water drainage without creating erosion.
 - Per 10 CSR 20-6.015(4)(B)6, Hazardous Waste shall not be land applied or disposed during industrial and mechanical plant closures unless in accordance with Missouri Hazardous Waste Management Law and Regulations under 10 CSR 25.
 - c. After demolition of the mechanical plant / industrial plant, the site must only contain clean fill defined in RSMo 260.200 (5) as uncontaminated soil, rock, sand, gravel, concrete, asphaltic concrete, cinderblocks, brick, minimal amounts of wood and metal, and inert solids as approved by rule or policy of the Department for fill or other beneficial use. Other solid wastes must be removed.
- 8. If sludge from the domestic lagoon or mechanical treatment plant exceeds agricultural rates under Section G and/or H, a landfill permit or solid waste disposal permit must be obtained if the permittee chooses to seek authorization for on-site sludge disposal under the Missouri Solid Waste Management Law and regulations per 10 CSR 80, and the permittee must comply with the surface disposal requirements under 40 CFR 503, Subpart C.

SECTION I – MONITORING FREQUENCY

1. At a minimum, sludge or biosolids shall be tested for volume and percent total solids on a frequency that will accurately represent sludge quantities produced and disposed. Please see the table below.

| I ABLE 5 | | | | |
|-----------------------------------|-------------------------------------|-----------------------------|---------------------------|--|
| Design Sludge | Μ | onitoring Frequency | (See Notes 1, 2, an | d 3) |
| Production (dry tons per year) | Metals, Pathogens and Vectors | Nitrogen TKN ¹ | Nitrogen PAN ² | Priority Pollutants and TCLP ³ |
| 0 to 100 | 1 per year | 1 per year | 1 per month | 1 per year |
| 101 to 200 | biannual | biannual | 1 per month | 1 per year |
| 201 to 1,000 | quarterly | quarterly | 1 per month | 1 per year |
| 1,001 to 10,000 | 1 per month | 1 per month | 1 per week | 4 |
| 10,001 + | 1 per week | 1 per week | 1 per day | 4 |
| Test total Vialda | hl nitrogan if higgalide a | autientien is 2 destaure au | | |

| TABLE 5 |
|---------|
| |

¹ Test total Kjeldahl nitrogen, if biosolids application is 2 dry tons per acre per year or less.

² Calculate plant available nitrogen (PAN) when either of the following occurs: 1) when biosolids are greater than 50,000 mg/kg TN; or 2) when biosolids are land applied at an application rate greater than two dry tons per acre per year.

³ Priority pollutants (40 CFR 122.21, Appendix D, Tables II and III) and toxicity characteristic leaching procedure (40 CFR 261.24) is required only for permit holders that must have a pre-treatment program.

Note 1: Total solids: A grab sample of sludge shall be tested one per day during land application periods for percent total solids. This data shall be used to calculate the dry tons of sludge applied per acre. Note 2: Total Phosphorus: Total phosphorus and total potassium shall be tested at the same monitoring frequency as metals. Note 3: Table 5 is not applicable for incineration and permit holders that landfill their sludge.

- 2. If you own a wastewater treatment lagoon or sludge lagoon that is cleaned out once a year or less, you may choose to sample only when the sludge is removed or the lagoon is closed. Test one composite sample for each 100 dry tons of sludge or biosolids removed from the lagoon during the year within the lagoon at closing. Composite sample must represent various areas at one-foot depth.
- 3. Additional testing may be required in the special conditions or other sections of the permit. Permittees receiving industrial wastewater may be required to conduct additional testing upon request from the Department.
- 4. At this time, the Department recommends monitoring requirements shall be performed in accordance with, "POTW Sludge Sampling and Analysis Guidance Document," United States Environmental Protection Agency, August 1989, and the subsequent revisions.

SECTION J - RECORD KEEPING AND REPORTING REQUIREMENTS

- 1. The permittee shall maintain records on file at the facility for at least five years for the items listed in these standard conditions and any additional items in the Special Conditions section of this permit. This shall include dates when the sludge facility is checked for proper operation, records of maintenance and repairs and other relevant information.
- 2. Reporting period
 - a. By January 28th of each year, an annual report shall be submitted for the previous calendar year period for all mechanical wastewater treatment facilities, sludge lagoons, and sludge or biosolids disposal facilities.
 - b. Permittees with wastewater treatment lagoons shall submit the above annual report only when sludge or biosolids are removed from the lagoon during the report period or when the lagoon is closed.
- 3. Report Forms. The annual report shall be submitted on report forms provided by the Department or equivalent forms approved by the Department.
- 4. Reports shall be submitted as follows:

Major facilities (those serving 10,000 persons or 1 million gallons per day) shall report to both the Department and EPA. Other facilities need to report only to the Department. Reports shall be submitted to the addresses listed as follows:

DNR regional office listed in your permit (see cover letter of permit) ATTN: Sludge Coordinator EPA Region VII Water Compliance Branch (WACM)

Water Compliance Branch (WACM Sludge Coordinator 11201 Renner Blvd. Lenexa, KS 66219

⁴ One sample for each 1,000 dry tons of sludge.

- 5. Annual report contents. The annual report shall include the following:
 - a. Sludge and biosolids testing performed. Include a copy or summary of all test results, even if not required by the permit.
 - b. Sludge or biosolids quantity shall be reported as dry tons for quantity generated by the wastewater treatment facility, the quantity stored on site at the end of the year, and the quantity used or disposed.
 - c. Gallons and % solids data used to calculate the dry ton amounts.
 - d. Description of any unusual operating conditions.
 - e. Final disposal method, dates, and location, and person responsible for hauling and disposal.
 - i. This must include the name, address for the hauler and sludge facility. If hauled to a municipal wastewater treatment facility, sanitary landfill, or other approved treatment facility, give the name of that facility.
 - ii. Include a description of the type of hauling equipment used and the capacity in tons, gallons, or cubic feet.
 - f. Contract Hauler Activities:

If contract hauler, provide a copy of a signed contract from the contractor. Permittee shall require the contractor to supply information required under this permit for which the contractor is responsible. The permittee shall submit a signed statement from the contractor that he has complied with the standards contained in this permit, unless the contract hauler has a separate sludge or biosolids use permit.

- g. Land Application Sites:
 - i. Report the location of each application site, the annual and cumulative dry tons/acre for each site, and the landowners name and address. The location for each spreading site shall be given as a legal description for nearest ¹/₄, ¹/₄, Section, Township, Range, and county, or UTM coordinates. The facility shall report PAN when either of the following occurs: 1) When biosolids are greater than 50,000 mg/kg TN; or 2) when biosolids are land applied at an application rate greater than two dry tons per acre per year.
 - ii. If the "Low Metals" criteria are exceeded, report the annual and cumulative pollutant loading rates in pounds per acre for each applicable pollutant, and report the percent of cumulative pollutant loading which has been reached at each site.
 - iii. Report the method used for compliance with pathogen and vector attraction requirements.
 - iv. Report soil test results for pH, CEC, and phosphorus. If none was tested during the year, report the last date when tested and results.

| 27 | 144 |
|----------|-----|
| <u> </u> | |

RECEIVED

MAY 19 2017



MISSOURI DEPARTMENT OF NATURAL RESOURCES WATER PROTECTION PROGRAM FORM B2 – APPLICATION FOR OPERATING PERMIT FOR FACILITIES THATWater Protection Program RECEIVE PRIMARILY DOMESTIC WASTE AND HAVE A DESIGN FLOW MORE THAN

| | Or A | | + Treatment Plant | |
|--------------------|--------------|---|---|--|
| | | | TO 652 | Pheips |
| | | | VERVIEW | 11 11011 0 |
| Info com you | nplet mus | tion (Parts e parts of st complet | s D, E, F and G) packet. All applicants must co the Supplemental Application Information pack te. Submittal of an incomplete application may | of Parts A, B and C and a Supplemental Application mplete Parts A, B and C. Some applicants must also ket. The following items explain which parts of Form B2 result in the application being returned. |
| BAS | SIC | APPLICA | TION INFORMATION | |
| A. | | Basic app | plication information for all applicants. All applie | cants must complete Part A. |
| В. | | Additiona | I application information for all applicants. All a | applicants must complete Part B. |
| C. | | Certificati | on. All applicants must complete Part C. | |
| SUF | PPLI | EMENTA | L APPLICATION INFORMATION | |
| D. | | | ffluent Testing Data. A treatment works that dia ne or more of the following criteria must comple | scharges effluent to surface water of the United States ete Part D - Expanded Effluent Testing Data: |
| | 1. | Has a d | lesign flow rate greater than or equal to 1 millio | n gallons per day. |
| | 2. | Is requi | red to have or currently has a pretreatment pro | gram. |
| | 3. | Is other | wise required by the permitting authority to pro | vide the information. |
| E. | | | ting Data. A treatment works that meets one or ting Data: | more of the following criteria must complete Part E - |
| | 1. | Has a d | lesign flow rate greater than or equal to 1 millio | n gallons per day. |
| | 2. | ls requi | red to have or currently has a pretreatment pro | gram. |
| | 3. | Is other | wise required by the permitting authority to pro | vide the information. |
| F. | Re: sig | sponse, C nificant in | Compensation and Liability Act Wastes. A treat dustrial users, also known as SIUs, or receives stes must complete <i>Part F - Industrial User Dis</i> | I Recovery Act / Comprehensive Environmental ment works that accepts process wastewater from any a Resource Conservation and Recovery Act or scharges and Resource Conservation and Recovery Ac |
| | SIL | Js are def | ined as: | |
| | 1. | | | tegorical Pretreatment Standards under 40 Code of gulations 403.6 and 40 CFR Chapter 1, Subchapter N. |
| | 2. | Any othe | er industrial user that meets one or more of the | following: |
| | | i. | Discharges an average of 25,000 gallons per works (with certain exclusions). | day or more of process wastewater to the treatment |
| | | ii. | Contributes a process waste stream that mak hydraulic or organic capacity of the treatment | tes up five percent or more of the average dry weather plant. |
| | | iii. | Is designated as an SIU by the control author | ity. |
| | | iv. | Is otherwise required by the permitting author | rity to provide the information. |
| G. | | | ewer Systems. A treatment works that has a co | ombined sewer system must complete Part G - |

ALL APPLICANTS MUST COMPLETE PARTS A, B and C

780-1805 (09-16)

Page 1

| Image: Warter Protect Image: Warter Protect <td< th=""><th>RTMENT OF NATURAL RESO TION PROGRAM PPLICATION FOR AN O HAT RECEIVE PRIMARI GN FLOW MORE THAN</th><th>PERA</th><th></th><th>STE AND</th><th>CHECK</th><th></th><th></th></td<> | RTMENT OF NATURAL RESO TION PROGRAM PPLICATION FOR AN O HAT RECEIVE PRIMARI GN FLOW MORE THAN | PERA | | STE AND | CHECK | | |
|---|--|---------|-------------------------------|------------------|---------------------------|-----------|-----------------------------|
| PART A - BASIC APPLICATI | ION INFORMATION | | | | | | |
| 1. THIS APPLICATION IS | and the second s | | | | | | |
| (Include completed A | or a new or unpermitted facility ntidegradation Review or requi renewal: Permit #MO-0050 nodification: Permit #MO | 652 | onduct an Antideg | Date <u>4130</u> | ew, see ins 0/20(8 | tructions |) |
| | ncluded with the application (se | | | | ۵ | YES | |
| 2. FACILITY | | | - | | | | |
| ADDRESS (PHYSICAL) | eatment Plan | | | | TELEPHONE 573 STATE | 36L | |
| 1801 HWY. 72 1 | East | Ro | 119 | | MO | 00111171 | 65401 |
| 2.1 LEGAL DESCRIPTIO | | | 1/4, Sec. , T | , R | | Phe | 105 |
| 2.2 UTM Coordinates E | Easting (X): Northin verse Mercator (UTM), Zone 15 | ng (Y): | referenced to No. | th American D | atum 1082 | | |
| 2.3 Name of receiving str | | North | | an American D | atum 1903 | 117000 | |
| 2.4 Number of Outfalls: | wastewater outfalls, | : | stormwater outfall | s, instre | eam monito | ning site | S |
| 3. OWNER | | | | | | | - |
| NAME | | | EMAIL ADDRESS | | | | VITH AREA CODE |
| City of Rolla | | CITY | Wolmson | ollacity.org | 673 | 364 | 1 6122 ZIP CODE |
| P.O. BOX 979 | | Rol | | | MO | | 65402 |
| · · · · · · · · · · · · · · · · · · · | aft permit prior to Public Notice | | X YES | | | | |
| | Owned Treatment Works (POT) I Questionnaire attached? | vv)? | | | | | |
| | wned Treatment Facility? | | T YES | K NO | | | |
| 3.4 Are you a Privately O | wned Treatment Facility regula | ated by | the Public Service | Commission | (PSC)? | YES | □ NO |
| maintenance and mod | RITY: Permanent organization of the facility. | on whic | | he continuing | | | |
| City of Roll | a | CITY | EMAIL ADDRESS | lecity.org | 573 STATE | 364 | ZIP CODE |
| P.O. Box 979 | We want they the Overan is shad | Rol | | are and bat | MO | | 65402 |
| | ifferent than the Owner, include es of both parties within the ag | | | igreement betw | ween the tw | o parties | sanda |
| 5. OPERATOR | | | | | | | |
| William Olms | 5 | Su | Decinte ONE NUMBER WITH AR | ndent | CERTIFICAT | | (IF APPLICABLE) |
| EMAIL ADDRESS | 1 0 5 0 | TELEPH | | GIJJ | | | |
| 6. FACILITY CONTACT | iorg | 01 | 0 004 | widd | | | |
| William DIM | 5 | | TITLE Saper | intend | ent | | |
| WOIMS Qralla Ci | ty.org | 01754 | 573 | 466 | 3039 STATE | 1 | 710.0005 |
| ADDRESS | oint Road | St | eelville | | MO | | ZIP CODE 65565 Page 2 |

| CILIT | atheast Treatment MO-0050652 | 001 |
|-------|---|---|
| AR | TA-BASIC APPLICATION INFORMATION | |
| - | FACILITY INFORMATION | |
| 1 | Process Flow Diagram or Schematic. Provide a diagram showing treatment units, including disinfection (e.g. – Chlorination and Dechlo are taken. Indicate any treatment process changes in the routing of vinclude a brief narrative description of the diagram. Attach sheets as necessary. | rination), influents, and outfalls. Specify where samples |
| | | |
| | | |
| | | |
| | | |
| | | |
| | | |
| | | |
| | | |
| | | |
| 10 | 805 (09-16) | Page 3 |

| Soc | theast Treatment MO-00506. | 52 | | DOOL | |
|---|--|--|---|---|--|
| | A - BASIC APPLICATION INFORMATION | | | | |
| | FACILITY INFORMATION (continued) | | | | |
| 7.2 | Topographic Map. Attach to this application a topographic property boundaries. This map must show the outline of the a. The area surrounding the treatment plant, including all u. b. The location of the downstream landowner(s). (See Item c. The major pipes or other structures through which waster through which treated wastewater is discharged from the applicable. d. The actual point of discharge. e. Wells, springs, other surface water bodies and drinking the treatment works, and 2) listed in public record or oth f. Any areas where the sewage sludge produced by the treat (RCRA) by truck, rail, or special pipe, show on the map rit is treated, stored, or disposed. | facility and the f init processes. 10.) ewater enters the e treatment plant water wells that erwise known to eatment works is s hazardous und | e treatment t. Include are: 1) with the appli- stored, to ler the Re | nformation. It works and the pi outfalls from bypa hin ¼ mile of the p cant. reated, or disposed source Conservat | ipes or other structures iss piping, if property boundaries of d. ion and Recovery Act |
| .3 | Facility SIC Code: 4952 | Discharge SIC C 496 2. | ode: | | |
| .4 | Number of people presently connected or population equivalent | ent (P.E.): | _ | Design P.E. | 17,650 |
| 7.5 | Connections to the facility: Number of units presently connected: Homes <u>4412</u> Trailers <u>89</u> Apartments <u>1606</u> Number of Commercial Establishments: <u>917</u> | Other (includir | ng industr | ial) <u>911</u> | |
| .6 | Desire Flow | | | | |
| .0 | | Actual Flow 3.2 MGD | | | |
| 7.7 | 30.7 M&D Will discharge be continuous through the year? Yes | 3.2 MGD | o 🗋 eek will di | scharge occur? | |
| 7.7 | 30.7 M&D Will discharge be continuous through the year? Yes | 3.a. MG D No ny days of the wo Yes | eek will di | No 🔀 | sary |
| 7.7 | 30.7 M&D Will discharge be continuous through the year? Yes X Discharge will occur during the following months: How man Is industrial wastewater discharged to the facility? If yes, describe the number and types of industries that disch Refer to the APPLICATION OVERVIEW to determine whether Refer to the APPLICATION OVERVIEW to determine whether | 3.2 MG D No ny days of the wo Yes arge to your fact | eek will di lity. Attac | No 🕅 h sheets as neces needed for Part F | |
| .8 | 30.7 M&D Will discharge be continuous through the year? Yes I Discharge will occur during the following months: How man Is industrial wastewater discharged to the facility? If yes, describe the number and types of industries that disch | 3.2 MG D No ny days of the wo Yes arge to your fact er additional info | eek will di | No 🕅 h sheets as neces | |
| .7 .8 .9 .10 | 30.7 M&D Will discharge be continuous through the year? Yes X Discharge will occur during the following months: How man Is industrial wastewater discharged to the facility? If yes, describe the number and types of industries that disch Refer to the APPLICATION OVERVIEW to determine whether Does the facility accept or process leachate from landfills?: Is wastewater land applied? | 3.2 MG D No ny days of the wo Yes varge to your fact er additional info | eek will di lity. Attac | No 🕅 h sheets as neces needed for Part F No 🕅 | |
| 7 8 9 10 11 | 30.7 M&D Will discharge be continuous through the year? Yes X Discharge will occur during the following months: How mail Is industrial wastewater discharged to the facility? If yes, describe the number and types of industries that disch Refer to the APPLICATION OVERVIEW to determine whether Does the facility accept or process leachate from landfills?: Is wastewater land applied? If yes, is Form I attached? | 3.2 MG D No ny days of the wo Yes arge to your fact er additional info | eek will di lity. Attac | No 🗙 h sheets as neces needed for Part F No 🕱 No 🖾 | |
| .7 .8 .8 .9 .10 .11 .12 | 30.7 M&D Will discharge be continuous through the year? Yes X Discharge will occur during the following months: How mail Is industrial wastewater discharged to the facility? How mail If yes, describe the number and types of industries that disch Refer to the APPLICATION OVERVIEW to determine whether Does the facility accept or process leachate from landfills?: Is wastewater land applied? If yes, is Form I attached? Does the facility discharge to a losing stream or sinkhole? | 3.2 MG D No ny days of the wo Yes arge to your fact er additional info | eek will di lity. Attac rmation is 'es 'es 'es 'es C | No 🕅 h sheets as neces needed for Part F No 🕅 No 🖾 No 🗔 No 🗔 | |
| .7 .8 .8 .9 .10 .11 .12 | 30.7 M&D Will discharge be continuous through the year? Yes X Discharge will occur during the following months: How mail Is industrial wastewater discharged to the facility? How mail If yes, describe the number and types of industries that disch Refer to the APPLICATION OVERVIEW to determine whether Does the facility accept or process leachate from landfills?: Is wastewater land applied? If yes, is Form I attached? Does the facility discharge to a losing stream or sinkhole? Has a wasteload allocation study been completed for this factors | 3.2 MG D Normal Stress of the work of the | eek will di lity. Attac rmation is 'es 'es 'es 'es C | No 🕅 h sheets as neces needed for Part F No 🕅 No 🖾 No 🗔 No 🗔 | |
| .7 .8 .9 .10 .11 .12 | 30.7 M&D Will discharge be continuous through the year? Yes X Discharge will occur during the following months: How mail Is industrial wastewater discharged to the facility? How mail Is industrial wastewater discharged to the facility? If yes, describe the number and types of industries that disch Refer to the APPLICATION OVERVIEW to determine whether Does the facility accept or process leachate from landfills?: Is wastewater land applied? If yes, is Form I attached? Does the facility discharge to a losing stream or sinkhole? Has a wasteload allocation study been completed for this factor LABORATORY CONTROL INFORMATION LABORATORY WORK CONDUCTED BY PLANT PERSONN | 3.2 MG D Normal Stress of the work of the | eek will di lity. Attac rmation is 'es 'es 'es 'es C | No 🕅 h sheets as neces needed for Part F No 🕅 No 🖾 No 🗔 No 🗔 | • |
| .7 .8 .9 .10 .11 .12 | 30.7 M&D Will discharge be continuous through the year? Yes X Discharge will occur during the following months: How mail Is industrial wastewater discharged to the facility? How mail Is industrial wastewater discharged to the facility? How mail If yes, describe the number and types of industries that disch Does the facility accept or process leachate from landfills?: Is wastewater land applied? If yes, is Form I attached? Does the facility discharge to a losing stream or sinkhole? Has a wasteload allocation study been completed for this factor LABORATORY CONTROL INFORMATION LABORATORY WORK CONDUCTED BY PLANT PERSONN Lab work conducted outside of plant. | 3.2 MG D Normal Stress of the work of the | eek will di lity. Attac rmation is 'es 'es 'es 'es C | No 🕅 h sheets as neces needed for Part F No 🕅 No 🗍 No 🗍 No 🗍 Yes 🕅 | No 🗖 |
| 2.7 | 30.7 M&D Will discharge be continuous through the year? Yes X Discharge will occur during the following months: How mail Is industrial wastewater discharged to the facility? How mail Is industrial wastewater discharged to the facility? If yes, describe the number and types of industries that disch Refer to the APPLICATION OVERVIEW to determine whether Does the facility accept or process leachate from landfills?: Is wastewater land applied? If yes, is Form I attached? Does the facility discharge to a losing stream or sinkhole? Has a wasteload allocation study been completed for this factor LABORATORY CONTROL INFORMATION LABORATORY WORK CONDUCTED BY PLANT PERSONN | 3.2 MG D Normal MG D Yes Parge to your factor arge to your factor | iity. Attac | No 🕅 h sheets as neces needed for Part F No 🕅 No 🗍 No 🗍 No 🗍 Yes 🕅 Yes 🕅 | • |
| | 30.7 M&D Will discharge be continuous through the year? Yes X Discharge will occur during the following months: How mail Is industrial wastewater discharged to the facility? How mail Is industrial wastewater discharged to the facility? How mail Is industrial wastewater discharged to the facility? How mail Is industrial wastewater discharged to the facility? How mail If yes, describe the number and types of industries that disch Does the facility accept or process leachate from landfills?: Is wastewater land applied? If yes, is Form I attached? Does the facility discharge to a losing stream or sinkhole? Has a wasteload allocation study been completed for this factor LABORATORY CONTROL INFORMATION LABORATORY WORK CONDUCTED BY PLANT PERSONN Lab work conducted outside of plant. Push-button or visual methods for simple test such as pH, se Additional procedures such as Dissolved Oxygen, Chemical of the process and the procedures such as Dissolved Oxygen, Chemical of the process and the process of the proces of the process of the process of the proces of the pro | 3.2 MG D Normal States of the work of the | ity. Attac | No 🕅 h sheets as neces needed for Part F No 🕅 No 🗍 No 🗍 No 🗍 Yes 🕅 Yes 🕅 Yes 🕅 | No 🛄 No 🗍 |

| | theast Treatment | | MO- 0050 | a a | | 00 | | |
|--------|--|------------------------|---------------------------------------|----------------|--------------------------------|--------------|-------------------------|--|
|). | SLUDGE HANDLING, U | SE AND DIS | POSAL | | | | | an da an |
| 9.1 | Is the sludge a hazardou | is waste as d | efined by 10 CS | R 25? | Yes 🗌 | | No 🔀 | |
| 9.2 | Sludge production (Inclue | ding sludge r | eceived from oth | hers): Design | Dry Tons/ | Year 739 | Actual Dry To | ons/Year 425 |
| 9.3 | Sludge storage provided | : Cubi | c feet; (00,000 C | ays of storage | 90 A | verage perce | ent solids of sl | udge; 3% |
| | □ No sludge storage is | provided. 🕅 | Sludge is store | ed in lagoon. | | | | |
| 9.4 | Type of storage: | | Holding Tank Basin Concrete Pad | | Building Lagoon Other (D | Describe) | | |
| 9.5 | Sludge Treatment: | | | | | | | |
| | Anaerobic Digester | Storage | | Lime S | | | Lagoon Other (Attach | Description) |
| 9.6 | Sludge use or disposal: | | | | | | | |
| | Land Application Surface Disposal (Slu Other (Attach Explana | ation Sheet) | Lagoon, Sludg | | | | Solid V | Waste Landfill ration |
| 9.7 | Person responsible for ha | | to disposal facil (complete below | | | | | |
| NAME | | , | (| | | EMAIL ADDRES | S | |
| | | | | 0171 | | | 07475 | 710 0005 |
| DDRE | 55 | | | CITY | | | STATE | ZIP CODE |
| ONTA | CT PERSON | 1/2 | | TELEPHONE NUM | BER WITH ARE | EA CODE | PERMIT NO | |
| | | | | | | | MO- | |
| 9.8 | Sludge use or disposal f | | | | | | | |
| AME | X By Applicant | By Others (| Complete below | v) | | EMAIL ADDRES | 5 | |
| | | | | | | | | |
| DDRE | SS | | | CITY | | | STATE | ZIP CODE |
| CONTA | CT PERSON | | | TELEPHONE NUM | | A CODE | PERMIT NO. | |
| | CT PERSON | | | TELEPHONE NOM | A WITH ARE | ACODE | | |
|).9 | Does the sludge or biose | olids disposa Iain) | I comply with Fe | ederal Sludge | Regulation | 40 CFR 503 | MO? | |
| - | | | FI | ND OF PART | 4 | | | |
| 780-18 | 05 (09-16) | | | | | | | Page 5 |

| FACILIT | YNAME | PERMIT NO. | | OUTFALL NO. |
|------------------------------------|---|--|--|---|
| | heast Treatment Plant | MO-0050652 | X | 001 |
| | B - ADDITIONAL APPLICATION IN | | | |
| 10. | COLLECTION SYSTEM | | | |
| 10.1 | Length of sanitary sewer collection sy | ystem in miles | | |
| 10.2 | Does significant infiltration occur in the lf yes, briefly explain any steps unde | | ☐Yes X No nize inflow and infiltrat | ion: |
| 11. | BYPASSING | | | |
| If yes | any bypassing occur anywhere in the o explain: OQSSES doe OCCur from | | | Yes 🕅 No 🗆 torm water claifters |
| 12. | OPERATION AND MAINTENANCE P | PERFORMED BY CONT | RACTOR(S) | |
| respo Yes [If Yes (Attac | , list the name, address, telephone nur h additional pages if necessary.) | | | |
| MAILING | ADDRESS | | | |
| TELEPH | ONE NUMBER WITH AREA CODE | E | MAIL ADDRESS | |
| 13. | SCHEDULED IMPROVEMENTS AND | and the second sec | | s for improvements that will affect the |
| waste | water treatment, effluent quality, or des mentation schedules or is planning sev | sign capacity of the treatr | ment works. If the trea | atment works has several different |

| FACILITY NAME | T. | | PERMIT NO. | | | OUTFALL | | | |
|--|---|--|---|---|---|---|--|--|--|
| Southeast PART B-ADDITI | | | | | | 00 | 1 | | |
| | TESTING | | | - | | 10 1 6 | | | · · · · · · · · · · · · · · · · · · · |
| Applicants must pr through which eff reported must be b comply with QA/Q0 not addressed by 4 more than four and | fluent is dis based on dat C requireme 40 CFR Part | charged. D ta collected to nts of 40 CF 136. At a m | o not include hrough analys R Part 136 ar | information sis conducte id other app | of combined s ed using 40 CF propriate QA/Q | sewer overflows FR Part 136 me C requirements | s in this sect thods. In a s for standar | ion. All inf ddition, this d methods | formation s data must s for analytes |
| Outfall Number | 01 | | | | | | | | |
| DAR | AMETER | | MAXI | MUM DAIL | Y VALUE | 1 | AVERAGE D | DAILY VAL | UE |
| FAD | | | Va | alue | Units | Value | Units | Numb | er of Samples |
| pH (Minimum) | | | 6.6 | | S.U. | 7.0 | S.U. | 12 | |
| pH (Maximum) | | 7.5 | | S.U. | 7,7 | S.U. | 12 | | |
| Flow Rate | | 7.421 | | MGD | 3.2 | MGD 12 | | | |
| *For pH report a m | inimum and | a maximum | daily value | | | | | | |
| | | | UM DAILY HARGE | AVER | AGE DAILY D | ISCHARGE | ANALY | TICAL | ML/MDL |
| POLLUTA | NI | Conc. | Units | Conc. | Units | Number of Samples | METHOD | | |
| Conventional and I | Nonconventi | onal Compo | unds | | | | | | |
| BIOCHEMICAL OXYGEN | BOD ₅ | | mg/L | | mg/L | | SM50 | 16B | 4 mg/L |
| DEMAND (Report One) | CBOD ₅ | NIA | mg/L | | mg/L | | | | |
| E. COLI | | 10.7 | #/100 mL | 4.5 | #/100 mL | | | | |
| TOTAL SUSPEND SOLIDS (TSS) | ED | | mg/L | | mg/L | | | | |
| AMMONIA (as N) | | 4.0 | mg/L | 1812 | mg/L | | SM450 | O NHOD | - OI MGIL |
| CHLORINE* (TOTAL RESIDUA | L, TRC) | NIA | mg/L | | mg/L | | | | |
| DISSOLVED OXY | GEN | NIA | mg/L | | mg/L | | | | |
| OIL and GREASE | | NID | mg/L | NID | mg/L | | ECAL | 664A | 45mG/L |
| OTHER | | | mg/L | | mg/L | | | | |
| *Report only if facil | ity chlorinate | es | | | | | | | |
| | | - | - | END OF F | PARTB | | - | | |

780-1805 (09-16)

Page 7

| 1 | | | |
|---|---|--|--|
| | | | |
| FACILITY NAME | PERMIT NO. | | OUTFALL NO. |
| PART C - CERTIFICATION | 1 | | |
| 15. ELECTRONIC DISCHARGE MONIT | | | |
| Per 40 CFR Part 127 National Pollutant Dis and monitoring shall be submitted by the per consistent set of data. One of the followin visit <u>http://dnr.mo.gov/env/wpp/edmr.htm</u> to | ermittee via an electroni g must be checked in | c system to ensure time order for this applicat | ly, complete, accurate, and nationally- |
| - You have completed and submitted with | th this permit application | n the required document | tation to participate in the eDMR system. |
| S - You have previously submitted the requebra eDMR system. | uired documentation to | participate in the eDMR | system and/or you are currently using the |
| You have submitted a written request f waivers. | or a waiver from electro | onic reporting. See instr | uctions for further information regarding |
| 16. CERTIFICATION | | | |
| All applicants must complete the Certification applicants must complete all applicable sect applicants confirm that they have reviewed application is submitted. | tions as explained in th | e Application Overview. | an officer of the company or city official. All By signing this certification statement, a that apply to the facility for which this |
| ALL APPLICANTS MUST COMPLETE TH | E FOLLOWING CERT | FICATION. | |
| I certify under penalty of law that this docum with a system designed to assure that quali inquiry of the person or persons who mana- information is, to the best of my knowledge submitting false information, including the p | fied personnel properly ge the system or those and belief, true, accura | gather and evaluate the persons directly respons te and complete. I am a | e information submitted. Based on my sible for gathering the information, the aware that there are significant penalties for |
| PRINTED NAME | | OFFICIAL TITLE (MUST BE AN | OFFICER OF THE COMPANY OR CITY OFFICIAL) |
| William OIMS | 2_ | Wastewa | ter Superintendent |
| William Ol | W | | |
| TELEPHONE NUMBER WITH AREA CODE | | | |
| 573-466-3039 DATE SIGNED | | | |
| 5-11-17 | | | |
| Upon request of the permitting authority, yo at the treatment works or identify appropriate | | | to assess wastewater treatment practices |
| Send Completed Form to: | | | |
| | Department of N | atural Resources | |
| | | ction Program and Engineering Section | |
| , | P.O. 8 | lox 176 | |
| | Jefferson City, I | MO 65102-0176 | |
| REFER TO THE APPLICATION OV | | PART C NE WHICH PARTS OF | FORM B2 YOU MUST COMPLETE. |
| Do not complete the remainder of this appli | | | |
| 1. Your facility design flow is | equal to or greater that | | |
| Your facility is a pretreating Your facility is a combined | | | |
| Submittal of an incomplete application may | | being returned. Permit | fees for returned applications shall be |
| forfeited. Permit fees for applications being | | | |

| FACILITY NAME | - | 0 | PERMIT | | | | | | ALL NO. | | |
|---|--|---|--|---|--|---|---|---|--|---|--|
| Southeast | Treatm | ent Pla | nt MO- | 005 | 0650 | 1 | | 0 | 01 | | |
| PART D - EXPANDE | | | | A | | | | | | | |
| | | | | | har Dart I | Denelies | 40 4h 0 4r0 4 | | alva | | |
| Refer to the APPLICA | | | | | | | | | | | |
| If the treatment works pretreatment program following pollutants. include information of analysis conducted u identifying, and meas Part 136 and other ap the blank rows provid data must be based of | n, or is othe Provide the combined sing 40 CFI uring the co propriate C ed below a | rwise requ indicated sewer over R Part 136 oncentratio QA/QC req ny data yo | uired by the effluent the efflows in the methods ons of policy puirement ou may ha | this sec s. The fillutants. s for state | itting aut formatio ction. All facility sha In additionation andard mo- collutants | hority to p n for eac informatic all use su on, this da ethods for not speci | rovide the h outfall to n reporte fficiently s ta must c analytes fically liste | e data, the through v d must be ensitive a omply wit not addre ed in this | en provide ef which efflue based on da analytical mei h QA/QC rec essed by 40 (form. At a m | fluent testing da nt is discharge ata collected thr thods for detecting uirements of 40 CFR Part 136. I inimum, effluent | d. Do no ough ng, CFR ndicate ir |
| Outfall Number (Com | plete Once | for Each | Outfall Dis | schargi | ng Effluer | nt to Wate | rs of the S | State.) | | | |
| | MAXIN | UM DAIL | Y DISCH | ARGE | | AVERAG | E DAILY | DISCHAR | RGE | ANALYTICAL | |
| POLLUTANT | Conc. | Units | Mass | Units | Conc. | Units | Mass | Units | No. of Samples | METHOD | ML/MDL |
| METALS (TOTAL REC | OVERABLE) | , CYANIDE | , PHENO | LS AND | HARDNE | SS | | | | | |
| ALUMINUM | NO | | | | ND | | | | | | |
| NTIMONY | ND | | | | NO | | | | | | |
| ARSENIC | ND | | | | ND | | | | | | - |
| ERYLLIUM | ND | | | | ND | | | | | | |
| ADMIUM | ND | | | | ND | | | | | | |
| | ND | | | | ND | | | | | | |
| | NO | | | | ND | | | | | | |
| COPPER | ND | | | | ND | | | | | | |
| RON | ND | | | _ | NO | | | | | | |
| EAD | ND | | | | ND | | | | | | |
| MERCURY | NO | _ | | | ND | | | | | | |
| IICKEL | ND | | | | ND | | | | | | |
| ELENIUM | ND | | | | NO | | | | | | |
| ILVER | ND | | | | ND | | | | | | |
| HALLIUM | ND | | | | ND | | | | | | |
| INC | ND | | | | ND | | | | | | |
| YANIDE | NO | | | | ND | | | | | | |
| OTAL PHENOLIC OMPOUNDS | NO | | | | ND | | | | | | |
| ARDNESS (as CaCO ₃) | 68.9 | | | | 68.9 | | | | | | |
| OLATILE ORGANIC C | | 5 | | | | | | | | | |
| CROLEIN | ND | | | | ND | | | | | | |
| CRYLONITRILE | ND | | | | ND | | | | | | |
| ENZENE | NO | | | | ND | | | | | | |
| | | | | | | | | | | | |
| ROMOFORM | ND | | | | ND | | | | | | |

| FACIL | ITY | NAME | |
|-------|-----|------|--|

PERMIT NO.

OUTFALL NO.

South east Treatment Plant MO-0050652 PART D-EXPANDED EFFLUENT TESTING DATA

17. EXPANDED EFFLUENT TESTING DATA

Complete Once for Each Outfall Discharging Effluent to Waters of the State

| | MAXIN | IUM DAIL | Y DISCH | ARGE | A | AVERAGE DAILY DISCHARGE | | | | | |
|----------------------------------|-------|----------|---------|-------|-------|-------------------------|------|-------|-------------------|----------------------|--------|
| POLLUTANT | Conc. | Units | Mass | Units | Conc. | Units | Mass | Units | No. of Samples | ANALYTICAL METHOD | ML/MDI |
| CHLOROBENZENE | ND | | | | ND | | | | | | |
| CHLORODIBROMO- METHANE | ND | | | | | | | | | | |
| CHLOROETHANE | NO | | | | NO | | | | | | |
| 2-CHLORO-ETHYLVINYL ETHER | ND | | | | ND | | | | | | |
| CHLOROFORM | | | | | | | | | | | |
| DICHLOROBROMO- METHANE | ND | | | | ND | | | | | | |
| 1,1-DICHLORO-ETHANE | ND | | | | ND | | | | | | |
| 1,2-DICHLORO-ETHANE | | | | | | | | | | | |
| TRANS-1,2- | ND | | | | ND | | | | | | |
| 1,1-DICHLORO- | ND | | | | ND | | | | | | |
| ETHYLENE 1,2-DICHLORO-PROPANE | ND | | | | ND | | | | | | |
| 1,3-DICHLORO- | ND | | | | ND | | | | | | |
| PROPYLENE | ND | | | | ND | | | | | | |
| ETHYLBENZENE | ND | | _ | | NO | | | | | | |
| METHYL BROMIDE | ND | | | | ND | | | | | | |
| METHYL CHLORIDE | ND | | | | NO | | | | | | |
| METHYLENE CHLORIDE | ND | | | | ND | | | | | | |
| 1,1,2,2-TETRA- CHLOROETHANE | ND | | | | NO | | | | | | |
| TETRACHLORO-ETHANE | ND | | | | NO | | | | | | |
| TOLUENE | NO | | | | NO | | | | | | |
| 1,1,1-TRICHLORO- ETHANE | ND | | | | ND | | | | | | |
| 1,1,2-TRICHLORO- ETHANE | NO | | | | ND | | | | | | |
| TRICHLORETHYLENE | ND | | | | NO | | | | | | |
| VINYL CHLORIDE | WD | | | | ND | | | | | | |
| ACID-EXTRACTABLE C | | S | | | NU | | | | | | |
| P-CHLORO-M-CRESOL | NO | | | | ND | | | | | | |
| 2-CHLOROPHENOL | ND | | | | ND | | | | | | |
| 2,4-DICHLOROPHENOL | ND | | | | NO | | | | | | |
| 2,4-DIMETHYLPHENOL | ND | | | | ND | | | | | | |
| 4,6-DINITRO-O-CRESOL | ND | | | | ND | | | | | | |
| 2,4-DINITROPHENOL | ND | | | | ND | | | | | | |
| 2-NITROPHENOL | NO | | | | ND | | | | | | |
| 4-NITROPHENOL | ND | | | | ND | | | | | | |

| FACILITY NAME | | | | | | | OUTF | OUTFALL NO. | | | | | |
|--|---------------|----------|------------|-----------|-------------|----------|---------|-------------|-------------------|------------|--------|--|--|
| PART D - EXPANDED | EFFLUE | NT TES | MO- | ТА | | | | L | | | | | |
| 17. EXPANDED EF | FLUENT | TESTING | G DATA | | | | | | - | | | | |
| Complete Once for Ea | ch Outfall | Discharg | ing Efflue | ent to Wa | ters of the | e State. | | | | | | | |
| DOLLUTANT | MAXIMUM DAILY | | | | | | E DAILY | | 1 | ANALYTICAL | | | |
| POLLUTANT | Conc. | Units | Mass | Units | Conc. | Units | Mass | Units | No. of Samples | METHOD | ML/MDI | | |
| PENTACHLOROPHENOL | ND | | | | ND | | | | | | | | |
| PHENOL | ND | | | | ND | | | | | | | | |
| 2,4,6-TRICHLOROPHENOL | ND | | | | ND | | | | | | | | |
| BASE-NEUTRAL COMP | OUNDS | | | | | | | | | | | | |
| ACENAPHTHENE | ND | | | | NO | | | | | | | | |
| ACENAPHTHYLENE | NO | | | | ND | | | | | | | | |
| ANTHRACENE | ND | | | | NP | | | | | | | | |
| BENZIDINE | ND | | | | NP | | | | | | | | |
| BENZO(A)ANTHRACENE | ND | | | | ND | | | | | | | | |
| BENZO(A)PYRENE | ND | | | | ND | | | | | | | | |
| 3,4-BENZO- FLUORANTHENE | ND | | | | ND | | | | | | | | |
| BENZO(GH) PHERYLENE | ND | | | | ND | | | | | | | | |
| BENZO(K) FLUORANTHENE | MO | | | | NO | | | | | | | | |
| BIS (2-CHLOROTHOXY) METHANE | | | | | ND | | | | | | | | |
| BIS (2-CHLOROETHYL) - | ND | | | | | | | | | | | | |
| ETHER BIS (2-CHLOROISO- | ND | | | | NP | | | | | | | | |
| PROPYL) ETHER | ND | | | | ND | | | | | | | | |
| BIS (2-ETHYLHEXYL) PHTHALATE | ND | | | | NO | | | | | | | | |
| 4-BROMOPHENYL PHENYL ETHER | ND | | | | ND | | | | | | | | |
| BUTYL BENZYL PHTHALATE | ND | | | | ND | | | | _ | | | | |
| 2-CHLORONAPH- THALENE | ND | | | | ND | | | | | | | | |
| 4-CHLORPHENYL PHENYL ETHER | | | | | NO | | | | | | | | |
| CHRYSENE | ND | | | | | | | | | | | | |
| DI-N-BUTYL PHTHALATE | WD | | | | NO | - | | | | | | | |
| DI-N-OCTYL PHTHALATE | NP | | | | | | | | | | | | |
| DIBENZO (A,H) | NO | | | | NO | | | | | | - | | |
| ANTHRACENE 1.2-DICHLORO-BENZENE | ND | | | | ND | | | | | | | | |
| | WD | | | _ | NO | | | | | | | | |
| 1,3-DICHLORO-BENZENE | ND | - | | | ND | | | | | | | | |
| 1,4-DICHLORO-BENZENE | NP | | | | ND | | | | | | | | |
| 3,3-DICHLORO- BENZIDINE | ND | | | | NO | | | | | | | | |
| DIETHYL PHTHALATE | NO | | | | NO | | | | | | | | |
| DIMETHYL PHTHALATE 780-1805 (09-16) | ND | | | | ND | | | | | | | | |

| ACILITY NAME | | | PERMIT | NO. | | | | OUTFAL | L NO. | | |
|-----------------------------|----------|------------|------------|-----------|---------|-----------|-------------|-------------|-------------------|------------|--------|
| ART D - EXPANDED | EFFLUEN | T TESTI | | 1 | | | | I | | | |
| 7. EXPANDED EFF | LUENT TE | STING | ATA | | _ | | | | | | |
| Complete Once for Eacl | | | | | - | | | | | | |
| DOLLUTANT | | UM DAIL | | 1 | | | E DAILY | | | ANALYTICAL | |
| POLLUTANT | Conc. | Units | Mass | Units | Conc. | Units | Mass | Units | No. of Samples | METHOD | ML/MDI |
| 2,4-DINITRO-TOLUENE | ND | _ | | | ND | | | | | | |
| ,6-DINITRO-TOLUENE | NO | | | | ND | | | | | | |
| ,2-DIPHENYL-HYDRAZINE | NO | | | | ND | | - | | | | |
| LUORANTHENE | ND | | | | ND | | | | | | |
| LUORENE | NO | | | | NO | | | | | | |
| EXACHLOROBENZENE | ND | | | | NO | | | | | | |
| EXACHLOROBUTADIENE | ND | - | | | ND | | | | | | |
| EXACHLOROCYCLO- | NO | | | | NQ | | | | | | |
| EXACHLOROETHANE | ND | | | | ND | | | | | | |
| NDENO (1,2,3-CD) PYRENE | ND | | | _ | ND | | | | | | |
| SOPHORONE | - | - | _ | | | | | | | | |
| APHTHALENE | NO | | - | | ND | | | | | | |
| ITROBENZENE | NO | - | | | ND | | | | | | |
| I-NITROSODI- | | | | | ND | | | | | | |
| PROPYLAMINE | ND | - | | | ND | | | | | | |
| ETHYLAMINE | ND | | | | ND | | | | | | |
| I-NITROSODI- PHENYLAMINE | ND | | | | NO | | | | | | |
| HENANTHRENE | ND | | | | NO | | | | | | |
| YRENE | ND | | | | NO | | | | | | |
| ,2,4-TRICHLOROBENZENE | ND | | | | ND | | | | | | |
| Use this space (or a sep | | t) to prov | ide inform | nation or | | lutants n | ot specific | cally liste | d in this form | | |
| | 1 | | | | | | | | | | |
| | | | | | | | | | | | |
| | - | | | | | | | | | | |
| | _ | | | | | | | | | | |
| | | | | | | | | | | | |
| | | | | | | | | | | | |
| | | | | | | | | | | | |
| | | | | | | | | | | | |
| | | | | | | | | | | | |
| | | | | | | | | | | | |
| | | | | | | | | | | | |
| | | | | | | | | | | | |
| | | | | - | D OF PA | DTD | | | | | |

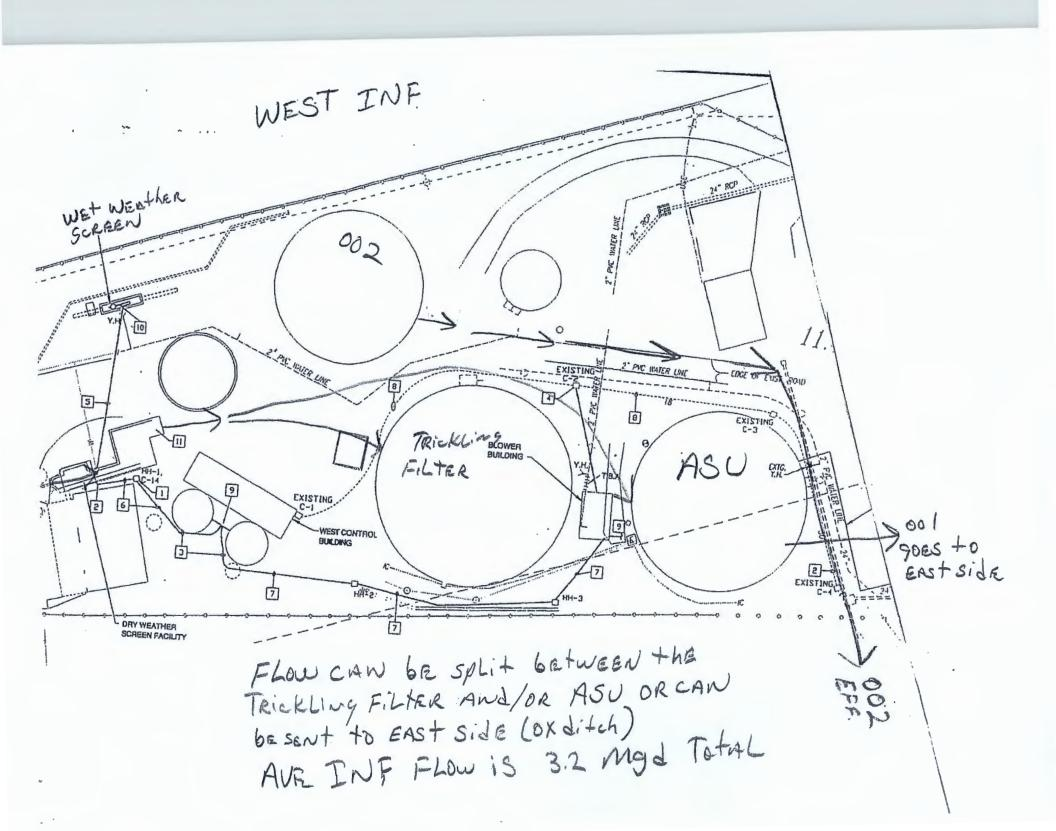
| MAKE ADDITIONAL COPIES OF THIS FORM | | | |
|--|---|--|---|
| FACILITY NAME | PERMIT NO. | OUTFALL NO. | |
| PART E - TOXICITY TESTING DATA | | | |
| 18. TOXICITY TESTING DATA | - Charles | | |
| Refer to the APPLICATION OVERVIEW to de | termine whether Part E applies to | the treatment works. | C. Carolinger |
| Publicly owned treatment works, or POTWs, n tests for acute or chronic toxicity for each of th A. POTWs with a design flow rate greaters B. POTWs with a pretreatment progration. C. POTWs required by the permitting at the species (minimum of two species prior to the application, provided on the range of receiving water information reported must be baaddition, this data must comply standard methods for analytes reading of the information requested | neeting one or more of the following e facility's discharge points. ater than or equal to 1 million galler m (or those that are required to have authority to submit data for these | ng criteria must provide the re ons per day ave one under 40 CFR Part 4 parameters 2-month period within the pas performed at least annually in toxicity, and testing for acute on about combined sewer over alysis conducted using 40 CF FR Part 136 and other appro 6. ative methods. If test summa place of Part E. If no biomoni | 03) st one year using multiple the four and one-half years or chronic toxicity, depending erflows in this section. All R Part 136 methods. In priate QA/QC requirements for ries are available that contain toring data is required, do not |
| ndicate the number of whole effluent toxicity to Complete the following chart for the last three | | | |
| three tests are being reported. | | and the containing per tool. O | |
| | Most Recent | 2 ND Most Recent | 3 RD Most Recent |
| A. Test Information | | | |
| Test Method Number | EPA 821/R-02/012 | | |
| Final Report Number | | | |
| Outfall Number | 001 | | |
| Dates Sample Collected | 10/29/2013 | | |
| Date Test Started | 10/30/2013 | | |
| Duration | 48 455 | | |
| 3. Toxicity Test Methods Followed | | | |
| Manual Title | EPA 821/12-02/012 | | |
| Edition Number and Year of Publication | perio gaira carreito | | |
| Page Number(s) | | | |
| 2. Sample collection method(s) used. For mu | Itiple grab samples, indicate the n | umber of grab samples used | |
| 24-Hour Composite | × | | |
| Grab | | | |
| D. Indicate where the sample was taken in rela | ation to disinfection (Check all the | at apply for each) | |
| Before Disinfection | X | | |
| After Disinfection | | | |
| After Dechlorination | | | |
| . Describe the point in the treatment process | at which the sample was collected | d | |
| Sample Was Collected: | | | |
| . Indicate whether the test was intended to a | ssess chronic toxicity, acute toxic | ty, or both | |
| Chronic Toxicity | | | |
| Acute Toxicity | X | | |
| . Provide the type of test performed | | | |
| Static | | | |
| Static-renewal | | | ā |
| Flow-through | | | |
| I. Source of dilution water. If laboratory water | , specify type: if receiving water. | specify source | |
| Laboratory Water | | | |
| Receiving Water | U LASTream | ñ | |
| 780-1805 (09-16) | | | Page 13 |

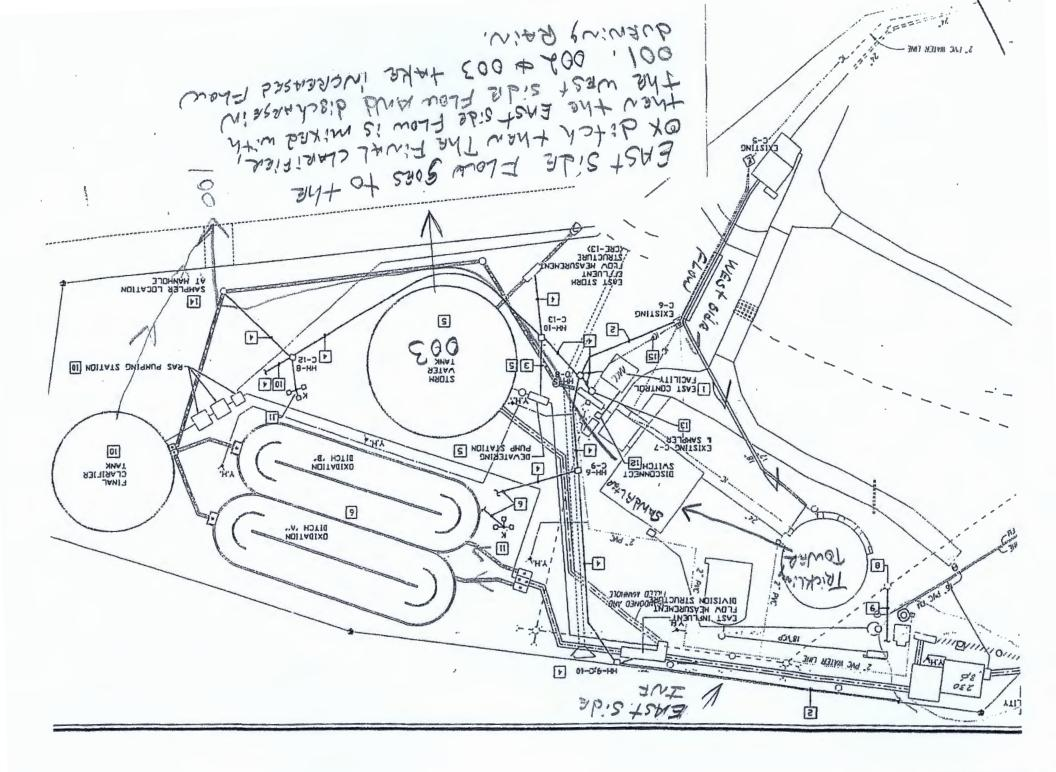
| MO- PART E - TOXICITY TESTING DATA 18. TOXICITY TESTING DATA (continued) I. Type of dilution water. If salt water, specify "natural' Fresh Water X Salt Water X J. Percentage of effluent used for all concentrations in Image: Concentration of the set o | | OUTFALL NO. | |
|--|-------------------------|---------------------------|---|
| 18. TOXICITY TESTING DATA (continued) I. Type of dilution water. If salt water, specify "natural Fresh Water K. Parameters measured for all concentrations in I. Percentage of effluent used for all concentrations in I. Percentage of effluent used for all concentrations in I. Percentage of effluent used for all concentrations in I. Percentage of effluent used for all concentrations in I. Percentage of effluent used for all concentrations in I. Percentage of effluent used for all concentrations in I. Percentage of effluent used for all concentrations in I. Test Results Acute: Percent Survival in 100% Effluent LCs0 95% C.I. Control Percent Survival Other (Describe) Chronic: NOEC IC2s Control Percent Survival Other (Describe) M. Quality Control/ Quality Assurance Is reference toxicant test within acceptable bounds? Y & What date was reference toxicant test run (MM//DD/YYYY)? Other (Describe) Is the treatment works involved in a toxicity reduction enditing escipte: | | | a a shirt and a second a second se |
| I. Type of dilution water. If salt water, specify "natural Fresh Water Salt Water J. Percentage of effluent used for all concentrations in ID K. Parameters measured during the test (State whethere pH PH Yet Salinity Temperature Ammonia Dissolved Oxygen L. Test Results Acute: Percent Survival in 100% Effluent LC50 95% C.I. Control Percent Survival IC25 Control Percent Survival Other (Describe) Chronic: NOEC IC25 Control Percent Survival Other (Describe) M. Quality Control/ Quality Assurance Is reference toxicant data available? Yet Was reference toxicant test within acceptable bounds? What date was reference toxicant test run (MM/DD/YYYY)? Other (Describe) Is the treatment works involved in a toxicity reduction endition; or years, provide the dates the information was submitted Date Submitted biomonitoring test information, or years, provide the dates the information was submitted Date Submitted (MM/DD/YYYYY) | | | |
| Fresh Water X Salt Water | Most Recent | Second Most Recent | Third Most Recent |
| Fresh Water X Salt Water J. Percentage of effluent used for all concentrations in ID K. Parameters measured during the test (State whether pH Y Salinity Y Temperature Y Ammonia Y Dissolved Oxygen Y Test Results Acute: Percent Survival in 100% Effluent LC50 2 100 95% C.I. Control Percent Survival Control Percent Survival 1 0 6 Other (Describe) NOEC IC2s Control Percent Survival Other (Describe) M. Quality Control/ Quality Assurance | or type of artificial s | ea salts or brine used. | |
| Salt Water J. Percentage of effluent used for all concentrations in J. Percentage of effluent used for all concentrations in J. Percentage of effluent used for all concentrations in J. Percentage of effluent used for all concentrations in J. Percentage of effluent used for all concentrations in PH Y < S | | | |
| Image: Construct of the set of the | | | |
| Image: Construct of the set of the | the test series | | |
| K. Parameters measured during the test (State whether pH Y Salinity Y Temperature Y Ammonia Y Dissolved Oxygen Y L. Test Results Acute: Percent Survival in 100% Effluent L LC ₅₀ > 100 95% C.I. Control Percent Survival Control Percent Survival 106 Other (Describe) Chronic: NOEC IC25 Control Percent Survival 0ther (Describe) M. Quality Control/ Quality Assurance Is reference toxicant data available? Y Y Was reference toxicant test within acceptable bounds? Y What date was reference toxicant test run (MM/DD/YYYY)? Other (Describe) Is the treatment works involved in a toxicity reduction end of yes, describe: Is the information, or years, provide the dates the information was submitted Date Submitted biomonitoring test information, or years, provide the dates the information was submitted Date Submitted (MM/DD/YYYY) | % | | |
| pH Y Salinity Y Temperature Y Ammonia Y Dissolved Oxygen Y Test Results Acute: Percent Survival in 100% Effluent LC50 LC50 > 100 95% C.I. Control Percent Survival Control Percent Survival 100 Other (Describe) Chronic: NOEC IC25 Control Percent Survival Other (Describe) M. Quality Control/ Quality Assurance Is reference toxicant data available? Y <c.< td=""> Was reference toxicant test within acceptable bounds? What date was reference toxicant test run (MM/DD/YYYY)? Other (Describe) s the treatment works involved in a toxicity reduction end fyes, describe: f you have submitted biomonitoring test information, or years, provide the dates the information was submitted Date Submitted (MM/DD/YYYY)</c.<> | | | |
| pH Y Salinity Y Temperature Y Ammonia Y Dissolved Oxygen Y L. Test Results Acute: Percent Survival in 100% Effluent LC50 LC50 > 100 95% C.I. Control Percent Survival Control Percent Survival 100 Other (Describe) Chronic: NOEC IC25 Control Percent Survival Other (Describe) M. Quality Control/ Quality Assurance Is reference toxicant data available? Is reference toxicant test within acceptable bounds? Y What date was reference toxicant test run (MM/DD/YYYY)? Other (Describe) Is the treatment works involved in a toxicity reduction end fyes, describe: If you have submitted biomonitoring test information, or years, provide the dates the information was submitted Date Submitted (MM/DD/YYYY) | r parameter meets te | st method specifications) | |
| Salinity Y 4 Temperature Y 4 Ammonia Y 4 Dissolved Oxygen Y 4 Dissolved Oxygen Y 4 . Test Results Acute: Percent Survival in 100% Effluent LC50 LC50 > 100 95% C.I. Control Percent Survival 100 Other (Describe) 0 Chronic: NOEC IC25 Control Percent Survival 0 Other (Describe) M. Quality Control/ Quality Assurance Is reference toxicant data available? Y 4 Was reference toxicant test within acceptable bounds? Y 4 Y 4 What date was reference toxicant test run (MM/DD/YYYY)? Other (Describe) Is the treatment works involved in a toxicity reduction endities information, or rears, provide the dates the information was submitted Date Submitted biomonitoring test information, or rears, provide the dates the information was submitted Date Submitted (MM/DD/YYYY) | | | 12 |
| Temperature Y 2 Ammonia Y 2 Dissolved Oxygen Y 2 Dissolved Oxygen Y 2 Test Results Acute: Percent Survival in 100% Effluent LC ₅₀ LC ₅₀ > 100 95% C.I. Control Percent Survival Control Percent Survival 100 Other (Describe) Chronic: NOEC IC25 Control Percent Survival 0ther (Describe) M. Quality Control/ Quality Assurance Is reference toxicant data available? Y C. Was reference toxicant test within acceptable bounds? Y C. What date was reference toxicant test run (MM/DD/YYYY)? Other (Describe) s the treatment works involved in a toxicity reduction end fyes, describe: f you have submitted biomonitoring test information, or rears, provide the dates the information was submitted Date Submitted (MM/DD/YYYY) | | | |
| Ammonia Yes Dissolved Oxygen Yes Dissolved Oxygen Yes Acute: Percent Survival in 100% Effluent LC ₅₀ > 100 95% C.I. 0 Control Percent Survival 100 Other (Describe) 100 Chronic: NOEC IC ₂₅ 0 Control Percent Survival 0 Other (Describe) 0 M. Quality Control/ Quality Assurance 1 Is reference toxicant data available? Yes Was reference toxicant test within acceptable bounds? Yes What date was reference toxicant test run (MM/DD/YYYY)? Other (Describe) s the treatment works involved in a toxicity reduction end fyes, describe: 1 f you have submitted biomonitoring test information, or rears, provide the dates the information was submitted 0 Date Submitted (MM/DD/YYYY) 0 | | | |
| Dissolved Oxygen Y.€. Test Results Acute: Percent Survival in 100% Effluent LC50 LC50 > 100 95% C.I. Control Percent Survival 100 Control Percent Survival 100 Other (Describe) Icod Chronic: NOEC IC25 Control Percent Survival Other (Describe) M. Quality Control/ Quality Assurance Is reference toxicant data available? Y.€. Was reference toxicant test within acceptable bounds? Y.€. What date was reference toxicant test run (MM/DD/YYYY)? Other (Describe) s the treatment works involved in a toxicity reduction end fyes, describe: f you have submitted biomonitoring test information, or rears, provide the dates the information was submitted Date Submitted (MM/DD/YYYY) | | | |
| Test Results Acute: Percent Survival in 100% Effluent LC ₅₀ > 100 95% C.I. (06 Control Percent Survival (06 Other (Describe) (06 Chronic: NOEC IC ₂₅ (01 Control Percent Survival (06 Other (Describe) (06 M. Quality Control/ Quality Assurance (07 Is reference toxicant data available? ¥€. Was reference toxicant test within acceptable bounds? ¥€. What date was reference toxicant test run (MM/DD/YYYY)? (MM/DD/YYYY)? Other (Describe) s the treatment works involved in a toxicity reduction end figures, describe: f you have submitted biomonitoring test information, or rears, provide the dates the information was submitted Date Submitted (MM/DD/YYYY) | | | |
| Percent Survival in 100% Effluent LC ₅₀ > 100 95% C.I. (06 Control Percent Survival (06 Other (Describe) (06 Chronic: NOEC IC ₂₅ (06 Control Percent Survival (06 Other (Describe) (06 M. Quality Control/ Quality Assurance (07 Is reference toxicant data available? ¥ €. Was reference toxicant test within acceptable bounds? ¥ €. What date was reference toxicant test run (MM/DD/YYYY)? (MM/DD/YYYY)? Other (Describe) s the treatment works involved in a toxicity reduction endition endition of yes, describe: If you have submitted biomonitoring test information, or rears, provide the dates the information was submitted (MM/DD/YYYY) | - | | |
| LC ₅₀ > 100 95% C.I. I 06 Control Percent Survival I 06 Other (Describe) I Chronic: NOEC IC ₂₅ Control Percent Survival Other (Describe) M. Quality Control/ Quality Assurance Is reference toxicant data available? Y C. Was reference toxicant test within acceptable bounds? Y C. What date was reference toxicant test run (MM/DD/YYYY)? Other (Describe) s the treatment works involved in a toxicity reduction end f yes, describe: If you have submitted biomonitoring test information, or rears, provide the dates the information was submitted Date Submitted (MM/DD/YYYY) Information was submitted | | | |
| 95% C.I. Iot Control Percent Survival Iot Other (Describe) Iot Chronic: NOEC IC25 Control Percent Survival Other (Describe) M. Quality Control/ Quality Assurance Is reference toxicant data available? Y €. Was reference toxicant test within acceptable bounds? Y €. What date was reference toxicant test run (MM/DD/YYYY)? Other (Describe) s the treatment works involved in a toxicity reduction end f yes, describe: If you have submitted biomonitoring test information, or rears, provide the dates the information was submitted Date Submitted (MM/DD/YYYY) Information was submitted | | | |
| 95% C.I. Iot Control Percent Survival Iot Other (Describe) Chronic: NOEC IC25 Control Percent Survival Other (Describe) M. Quality Control/ Quality Assurance Is reference toxicant data available? Is reference toxicant data available? Y €. Was reference toxicant test within acceptable bounds? Y €. What date was reference toxicant test run (MM/DD/YYYY)? Other (Describe) s the treatment works involved in a toxicity reduction end fyes, describe: If you have submitted biomonitoring test information, or rears, provide the dates the information was submitted Date Submitted (MM/DD/YYYY) Information was submitted | 9% | | |
| Other (Describe) Chronic: NOEC IC25 Control Percent Survival Other (Describe) M. Quality Control/ Quality Assurance Is reference toxicant data available? Y € Was reference toxicant test within acceptable bounds? What date was reference toxicant test run (MM/DD/YYYY)? Other (Describe) Is the treatment works involved in a toxicity reduction end f yes, describe: f you have submitted biomonitoring test information, or years, provide the dates the information was submitted Date Submitted (MM/DD/YYYY) | | | |
| Other (Describe) Chronic: NOEC IC25 Control Percent Survival Other (Describe) M. Quality Control/ Quality Assurance Is reference toxicant data available? Y C. Was reference toxicant test within acceptable bounds? Y Mat date was reference toxicant test run (MM/DD/YYYY)? Other (Describe) s the treatment works involved in a toxicity reduction end fyes, describe: f you have submitted biomonitoring test information, or rears, provide the dates the information was submitted Date Submitted (MM/DD/YYYY) | 90 | | |
| NOEC IC ₂₅ Control Percent Survival Other (Describe) M. Quality Control/ Quality Assurance Is reference toxicant data available? Y C. Was reference toxicant test within acceptable bounds? What date was reference toxicant test run (MM/DD/YYYY)? Other (Describe) s the treatment works involved in a toxicity reduction end f yes, describe: f you have submitted biomonitoring test information, or rears, provide the dates the information was submitted Date Submitted (MM/DD/YYYY) | | | |
| IC ₂₅ Control Percent Survival Other (Describe) M. Quality Control/ Quality Assurance Is reference toxicant data available? Ye. Was reference toxicant test within acceptable bounds? What date was reference toxicant test run (MM/DD/YYYY)? Other (Describe) s the treatment works involved in a toxicity reduction end f yes, describe: f you have submitted biomonitoring test information, or rears, provide the dates the information was submitted Date Submitted (MM/DD/YYYY) | | | |
| Control Percent Survival Other (Describe) M. Quality Control/ Quality Assurance Is reference toxicant data available? Y C. Was reference toxicant test within acceptable bounds? What date was reference toxicant test run (MM/DD/YYYY)? Other (Describe) Is the treatment works involved in a toxicity reduction end f yes, describe: f you have submitted biomonitoring test information, or years, provide the dates the information was submitted Date Submitted (MM/DD/YYYY) | | | |
| Other (Describe) M. Quality Control/ Quality Assurance Is reference toxicant data available? Y 2. Was reference toxicant test within acceptable bounds? Y 4. What date was reference toxicant test run (MM/DD/YYYY)? Other (Describe) s the treatment works involved in a toxicity reduction end f yes, describe: f you have submitted biomonitoring test information, or reears, provide the dates the information was submitted Date Submitted (MM/DD/YYYY) | | | |
| M. Quality Control/ Quality Assurance Is reference toxicant data available? Was reference toxicant test within acceptable bounds? What date was reference toxicant test run (MM/DD/YYYY)? Other (Describe) s the treatment works involved in a toxicity reduction end f yes, describe: f you have submitted biomonitoring test information, or rears, provide the dates the information was submitted Date Submitted (MM/DD/YYYY) | | | |
| Is reference toxicant data available? Y 2. Was reference toxicant test within acceptable bounds? Y 2. What date was reference toxicant test run (MM/DD/YYYY)? Y 2. Other (Describe) s s the treatment works involved in a toxicity reduction end f yes, describe: f you have submitted biomonitoring test information, or rears, provide the dates the information was submitted Date Submitted (MM/DD/YYYY) | | | |
| Was reference toxicant test within acceptable bounds? Y € What date was reference toxicant test run (MM/DD/YYYY)? Other (Describe) s the treatment works involved in a toxicity reduction end f yes, describe: f you have submitted biomonitoring test information, or years, provide the dates the information was submitted Date Submitted (MM/DD/YYYY) | | | |
| Was reference toxicant test within acceptable bounds? Y € What date was reference toxicant test run (MM/DD/YYYY)? Other (Describe) s the treatment works involved in a toxicity reduction end f yes, describe: f you have submitted biomonitoring test information, or years, provide the dates the information was submitted Date Submitted (MM/DD/YYYY) | 5 | | |
| What date was reference toxicant test run (MM/DD/YYYY)? Other (Describe) Is the treatment works involved in a toxicity reduction end of yes, describe: If yes, describe: If you have submitted biomonitoring test information, or years, provide the dates the information was submitted Date Submitted (MM/DD/YYYY) | | | |
| Other (Describe) Is the treatment works involved in a toxicity reduction end If yes, describe: If you have submitted biomonitoring test information, or years, provide the dates the information was submitted Date Submitted (MM/DD/YYYY) | | | |
| s the treatment works involved in a toxicity reduction er f yes, describe: f you have submitted biomonitoring test information, or years, provide the dates the information was submitted Date Submitted (MM/DD/YYYY) | | | |
| If you have submitted biomonitoring test information, or years, provide the dates the information was submitted Date Submitted (MM/DD/YYYY) | valuation? | Yes 🔀 No | |
| years, provide the dates the information was submitted Date Submitted (MM/DD/YYYY) | | | |
| years, provide the dates the information was submitted Date Submitted (MM/DD/YYYY) | | | |
| Date Submitted (MM/DD/YYYY) | | | |
| Summary of Results (See Instructions) | | | |
| | | | |
| | | | |
| | | | |
| | END OF PART E | | |
| REFER TO THE APPLICATION OVERVIEW TO DETE | | | MUST COMPLETE. |

| MAK | E ADDITIONAL COPIES OF THIS FOR | RM FOR EACH OUTFAI | L | | | |
|--------|--|--|---|-----------------------|------------|----------------|
| FACILI | TY NAME | PERMIT NO. | | OUTFALL NO. | | |
| PAR | T F - INDUSTRIAL USER DISCHARGE | S AND RCRA/CERCL | WASTES | | | |
| Refer | r to the APPLICATION OVERVIEW to d | etermine whether Part F | applies to the treatme | ent works. | | |
| 19. | GENERAL INFORMATION | | | | | |
| 19.1 | Does the treatment works have, or is | it subject to, an approve | d pretreatment progra | m? | | |
| 19.2 | Number of Significant Industrial Users following types of industrial users that Number of non-categorical SIUs Number of CIUs | discharge to the treatme | ent works: | | | |
| 20. | SIGNIFICANT INDUSTRIAL USERS | | THE ACTUAL FLOW | TO THE FACIEN | I OR OT | THEIR . |
| | ly the following information for each SIL ested for each. Submit additional pages | | discharges to the trea | tment works, provide | e the info | rmation |
| NAME | ested for each. Submit additional pages | as necessary. | | | | |
| MAILIN | G ADDRESS | | CITY | | STATE | ZIP CODE |
| 20.1 | Describe all of the industrial processes | s that affect or contribute | to the SIU's dischard | le | | |
| | | | | | | |
| | Principal Product(s): Raw Material(s): Flow Rate a. PROCESS WASTEWATER FLOW collection system in gallons per da gpd 	Conti b. NON-PROCESS WASTEWATER F the collection system in gallons per gpd 	Conti | ay, or gpd, and whether nuous Int LOW RATE. Indicate th er day, or gpd, and whet nuous Int | the discharge is contin ermittent e average daily volum her the discharge is co ermittent | nuous or intermittent | astewater | |
| 20.4 | Pretreatment Standards. Indicate whe | other the SIU is subject to | o the following: | | | |
| | a. Local Limits | Yes | No No | | | |
| | Categorical Pretreatment Standar If subject to categorical pretreatment s | | No varid subcategory? | | | _ |
| 20.5 | Problems at the treatment works attrib (e.g., upsets, interference) at the treatm Ves No If Yes, describe each episode | | | SIU caused or cont | ributed to | o any problems |
| 780-1 | 1805 (09-16) | | | | | Page 15 |

| | TYNAME | 110 | OUTFALL NO. | | | | |
|------|---|--|---|--|--|--|--|
| | | MO- | | | | | |
| | TF - INDUSTRIAL USER DISCHARG | | | | | | |
| 21. | RCRA HAZARDOUS WASTE RECE | | | | | | |
| | pipe? | es 🔽 No | d RCRA hazardous waste by truck, rail or dedicated | | | | |
| | Method by which RCRA waste is received. (Check all that apply) | | | | | | |
| 21.3 | B Waste Description | | | | | | |
| | EPA Hazardous Waste Number | Amount (volume or mas | s) Units | | | | |
| 22. | CERCLA (SUPERFUND) WASTEWA REMEDIAL ACTIVITY WASTEWAT | | RECTIVE ACTION WASTEWATER, AND OTHER | | | | |
| 22.1 | | | | | | | |
| 22.2 | | | /RCRA/or other remedial waste originates (or is | | | | |
| | | | | | | | |
| 22.3 | List the hazardous constituents that a known. (Attach additional sheets if no | | eceived). Included data on volume and concentration | | | | |
| | known. (Attach additional sheets if new waste Treatment | ecessary) | | | | | |
| | known. (Attach additional sheets if n | ecessary) | | | | | |
| | known. (Attach additional sheets if new waste Treatment a. Is this waste treated (or will it be treated or will it be treated to | ecessary) eated) prior to entering the treatment | t works? | | | | |
| | known. (Attach additional sheets if new waste Treatment a. Is this waste treated (or will it be treated or will it be treated to | ecessary) eated) prior to entering the treatment No rovide information about the remova | t works? | | | | |
| | known. (Attach additional sheets if new waste Treatment a. Is this waste treated (or will it be treatment of Yes If Yes, describe the treatment (problem) b. Is the discharge (or will the dischar | ecessary) eated) prior to entering the treatment No rovide information about the remova ge be) continuous or intermittent? | t works? | | | | |
| | known. (Attach additional sheets if new second stream and sheets if new second stream second s | ecessary) eated) prior to entering the treatment No rovide information about the remova ge be) continuous or intermittent? | t works? | | | | |
| | known. (Attach additional sheets if new second stream and sheets if new second stream second s | ecessary) eated) prior to entering the treatment No rovide information about the remova ge be) continuous or intermittent? | t works? | | | | |

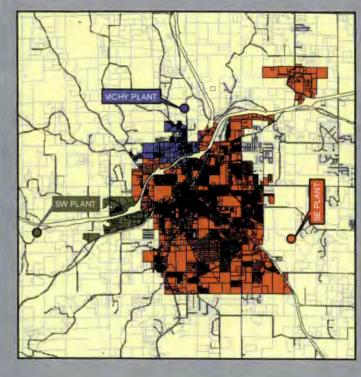
| MAK | KE ADDITIONAL COPIES OF THIS FORM FOR EACH OUTFALL | | | | | | | | |
|--------|--|---|--|--|--|--|--|--|--|
| FACILI | LITY NAME PERMIT NO. MO- | OUTFALL NO. | | | | | | | |
| PAR | RT G - COMBINED SEWER SYSTEMS | | | | | | | | |
| Refe | er to the APPLICATION OVERVIEW to determine whether Part G applies to the | he treatment works. | | | | | | | |
| 23. | GENERAL INFORMATION | | | | | | | | |
| 23.1 | System Map. Provide a map indicating the following: (May be included with basic application information.) A. All CSO Discharges. B. Sensitive Use Areas Potentially Affected by CSOs. (e.g., beaches, drinking water supplies, shellfish beds, sensitive aquatic ecosystems and Outstanding Natural Resource Waters.) C. Waters that Support Threatened and Endangered Species Potentially Affected by CSOs. | | | | | | | | |
| | System Diagram. Provide a diagram, either in the map provided above or on a separate drawing, of the Combined Sewer Collection System that includes the following information: A. Locations of Major Sewer Trunk Lines, Both Combined and Separate Sanitary. B. Locations of Points where Separate Sanitary Sewers Feed into the Combined Sewer System. C. Locations of In-Line or Off-Line Storage Structures. D. Locations of Flow-Regulating Devices. E. Locations of Pump Stations. | | | | | | | | |
| 23.3 | | | | | | | | | |
| 23.4 | Population served by combined sewer collection system | | | | | | | | |
| 23.5 | | | | | | | | | |
| 24. | CSO OUTFALLS. COMPLETE THE FOLLOWING ONCE FOR EACH CSO | O DISCHARGE POINT | | | | | | | |
| 24.1 | a. Outfall Number b. Location c. Distance from Shore (if applicable) ft d. Depth Below Surface (if applicable) ft e. Which of the following were monitored during the last year for this CSO? Rainfall CSO Pollutant Concentrations CSO Flow Volume Receiving Water Quality f. How many storm events were monitored last year? 2 CSO Events a. Give the Number of CSO Events in the Last Year Events b Hours c | CSO Actual Approximate Give the Average Duration Per CSO Event Actual Approximate Give the Average Volume Per CSO Event Actual Approximate | | | | | | | |
| 24.3 | B Description of Receiving Waters | | | | | | | | |
| | a. Name of Receiving Water b. Name of Watershed/River/Stream System c. U.S. Soil Conservation Service 14-Digit Watershed Code (If Known) d. Name of State Management/River Basin e. U.S. Geological Survey 8- Digit Hydrologic Cataloging Unit Code (If Known) | vn) | | | | | | | |
| Desc | CSO Operations cribe any known water quality impacts on the receiving water caused by this C nanent or intermittent shellfish bed closings, fish kills, fish advisories, other rec er quality standard.) | CSO (e.g., permanent or intermittent beach closings, | | | | | | | |
| REFE | END OF PART G ER TO THE APPLICATION OVERVIEW TO DETERMINE WHICH OTHER P | PARTS OF FORM B2 YOU MUST COMPLETE. | | | | | | | |
| | 0-1805 (09-16) | Page 17 | | | | | | | |





| one: (57 | 3) 364-8659 | FAX: (573) 364-86 | 02 e-mai | l: <u>shargis</u> (| | a, MO 65402 www.rollacity.org |
|---------------------|-----------------------------|--------------------|----------------|---------------------|----------------------|---------------------------------------|
| LETTER | OF TRANSMITT | AL | | | | |
| | | ATURAL RESOURCES | | DATE: | MAY 17, 201 | 7 |
| | WATER PROTECTIO | ON PROGRAM | | RE: | CITY OF ROL | LLA, MO |
| | ATTN: NPDES PERN SECTION | AITS & ENGINEERING | RECEIV | ED | SOUTHEAST | WASTEWATER |
| | P.O. BOX 176 | | MAY 19 | 2017 | TREATMENT | Γ PLANT |
| | JEFFERSON CITY, N | | ter Protectio | n Program | PERMIT #MC | 0-0050652 |
| WE ARE S | ENDING YOU: | X Attached | | eparate Cover | Via | the following |
| | Shop drawings | Print | Plans | | Samples | Specifications |
| | Copy of letter | Change order | | | | |
| COPIES | DATE NO. | DESCRIPTION | | | | |
| 1 | May 2017 | Form B – Applica | ation for Oper | ating Permit f | or Facilities | |
| 1 | May 2017 | 11x17 Color Map | of layout of S | Southeast Wa | stewater Treatmen | t Plant |
| 1 | May 2017 | Map showing We | est Influent | | | |
| 1 | May 2017 | Map showing Eas | st Influent | | | · ··· · · · · · · · · · · · · · · · · |
| | | | | | | |
| HESE ARE | TRANSMITTED as c | hecked below: | | | | |
| X | For approval | No exception | s taken | Resu | bmit copies for ap | proval |
| X | For your use | Make correct | ions noted | Subr | nit copies for distr | ibution |
| X | As requested | Amend and re | esubmit | Retu | rn corrected prints | 5 |
| | For review and comm | nent | | | | |
| | FOR BID DUE | | 20 | PRI | NTS RETURNED | AFTER LOAN TO US |
| EMARKS | | | | | | |
| <u>Livit iikiko</u> | | | | | | |
| | | | | | | |

An Equal Opportunity Employer



Legend

- ----- FORCEMAIN
- PRIVATE FORCEMAIN
- PRIVATE SEWERMAIN
- PROPOSED SEWERMAIN
- SEWERMAIN
- TRUNK LINE
- TOPOGRAPHY
- 1/4 MILE BUFFER SE PLANT
- BIO-SOLID APPLICATION AREAS
- PARCEL_20140408
- ROLLA CITYLIMITS
- * POINT OF DISCHARGE
- * WELL LOCATIONS
- 4412 HOMES CONNECTED
- 1606 APPARTMENTS CONNECTED
- 917 COMMERCIAL (OTHER) CONNECTED
- 89 TRAILERS CONNECTED
- 122.8 MILES OF SEWERLINE



